# Macomb County Department of Roads 2022-2023 Budget

Bryan E. Santo, P.E., Director of Roads



October 1, 2022 through September 30, 2023





October 1, 2022 thru September 30, 2023



#### **INDEX**

Description	Pages
RESOLUTION	
2022/2023 Budget by Category	1 - 2
2022/2023 Budget Resolution	3 - 5
County Road System Mileage	6
REVENUES  Michigan Transportation Funds	7
<u>EXPENDITURES</u>	
Equipment and Capital Projects	8 - 14
Memberships and Conferences	15 - 20
Special Requests	21 - 30
Road Maintenance by Cost Activity	31 - 35
CONSTRUCTION PROGRAM	26
Construction Program with Financing	36 - 54

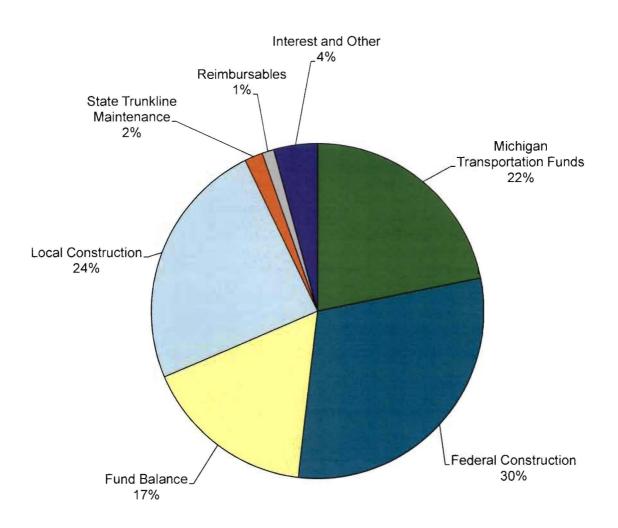




October 1, 2022 thru September 30, 2023



#### 2022/2023 Budgeted Revenues by Category





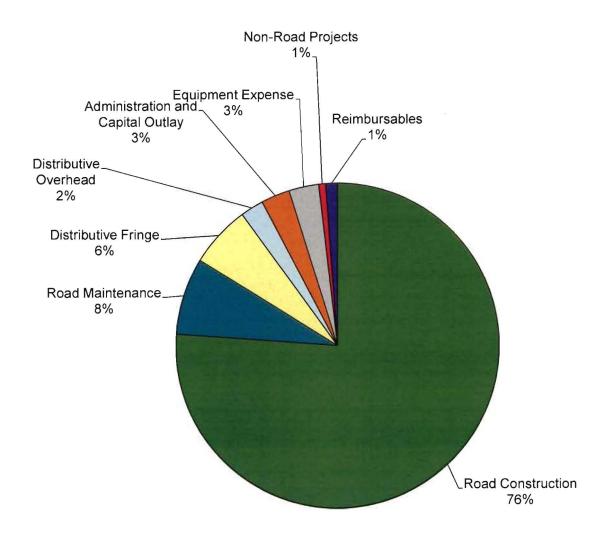




October 1, 2022 thru September 30, 2023



#### 2022/2023 Budgeted Expenditures by Category









October 1, 2022 thru September 30, 2023



#### GENERAL APPROPRIATIONS ACT

BE IT RESOLVED, that revenues for the fiscal year commencing October 1, 2022 and ending September 30, 2023 are hereby appropriated by account consistent with the Uniform Chart of Accounts prescribed by the Department of Treasury, as follows:

Account		2020/2021	2021/2022 Original	2022/2023 Original
No.	Description	Actual	Budget	Budget
490.000	Permit Fees	\$697,321	\$571,000	\$596,000
491.000	Tap-in Fees	375	1,200	1,200
493.000	Cab Card Fees	69,900	60,000	65,000
494.000	Review for Site Plan Fee	21,100	20,000	20,000
510.000	Grants	4,272,005	0	0
511.000	Federal Construction Projects	21,732,160	85,950,930	103,193,860
546.000	Michigan Transportation Fund	72,503,919	75,377,200	78,209,000
546.000	Build Michigan Fund	1,587,779	1,562,800	1,491,000
547.000	Local Bridge Fund	1,430,247	2,980,031	6,278,939
583.001	Cities	6,375,502	34,524,268	63,622,732
583.004	Townships	5,352,647	28,107,909	24,689,529
608.000	Subdivision Inspection	229,120	200,000	200,000
609.000	Driveway Installation Fees	8,740	15,000	15,000
610.000	Sundry Accounts Receivable	1,705,856	2,117,500	2,117,500
627.000	State Trunkline Maintenance	6,772,671	6,329,439	6,434,006
628.000	State Non-Maintenance	852,902	1,200,000	1,200,000
665.000	Interest Earned	351,373	515,338	1,772,371
669.000	Equipment Rental Credits	8,288,166	7,903,775	8,209,587
673.000	Sales of Property and Equipment	330,580	171,000	171,000
680.000	Other Construction Contributions	241,495	0	0
685.000	Accident Recovery	240,851	100,000	100,000
690.000	Depreciation Credits	4,408,237	5,240,400	5,327,000
	Miscellaneous Revenue	8,075	1,500	1,500
TOTAL REVEN	NUES - COUNTY ROAD FUND	\$137,481,021	\$252,949,290	\$303,715,224





October 1, 2022 thru September 30, 2023



#### **GENERAL APPROPRIATIONS ACT**

AND, BE IT FURTHER RESOLVED, that expenditures for the fiscal year commencing October 1, 2022 and ending September 30, 2023 are hereby appropriated on an activity basis consistent with the Uniform Chart of Accounts prescribed by the Department of Treasury, as follows:

Activity No.	Description	2020/2021 Actual	2021/2022 Original Budget	2022/2023 Original Budget
451	Primary Road Construction	\$2,891,083	\$20,061,280	\$23,399,045
459	Primary Road Heavy Maintenance	39,396,641	161,589,543	208,376,590
460	Primary Bridge Heavy Maintenance	1,887,597	4,527,555	6,608,782
467	Primary Road Maintenance	11,356,267	14,960,500	15,299,843
481	Local Road Construction	20,649	4,123,074	7,135,283
489	Local Road Heavy Maintenance	6,329,583	20,216,061	23,812,177
490	Local Bridge Heavy Maintenance	421,331	2,250,603	8,399,665
494	Local Drain Assessment	110,310	200,000	140,000
497	Local Road Maintenance	6,683,349	8,483,000	8,956,889
505	Sundry Accounts Receivable	1,504,540	2,659,476	2,701,979
507	Subdivision Inspection	88,953	186,892	202,497
508	Permit Inspection	252,708	333,154	360,261
510	Direct Equipment	5,019,961	6,346,747	6,513,419
511	Indirect Equipment	2,177,397	2,758,865	3,005,954
512	Operating Equipment	629,854	1,245,000	1,400,000
513	Fringe Benefits	19,185,133	21,756,868	22,380,049
514	Distributive	7,183,610	8,032,398	8,471,124
515	Administration	(348,821)	639,710	741,438
516	Engineering	1,042,168	1,231,721	1,338,472
517	State Trunkline Maintenance	3,799,067	3,683,439	3,708,113
518	State Non-Maintenance	360,642	967,201	1,000,598
521	Non-Road Projects	1,369,415	2,511,510	2,536,326
901	Capital Outlay	4,249,595	5,383,920	8,398,500
906	Bond and Note Payments	13,429	11,338	9,371
TOTAL EXPER	NDITURES.	<del> </del>		
C	COUNTY ROAD FUND	\$115,624,460	\$294,159,855	\$364,896,375
BUDGETED N	NET REVENUES (EXPENDITURES)	\$21,856,561	(\$41,210,565)	(\$61,181,151)
	ED AVAILABLE FUND BALANCE			
FROM PRIOR YEARS - PROJECTED			134,349,789	
PROJECTED FUND BALANCE AT END OF BUDGET YEAR Page 4			\$73,168,638	









#### GENERAL APPROPRIATIONS ACT

Activity No.	Description	2020/2021 Actual	2021/2022 Original Budget	2022/2023 Original Budget
677	General Liability Fund	1,224,759	250,000	500,000
TOTAL EXPEN	IDITURES - GENERAL LIABILITY FUND	1,224,759	250,000	500,000
665.000 699.000	Interest Earned Transfer-In Control	16,623	100,000	50,000
TOTAL REVEN	NUES - GENERAL LIABILITY FUND	16,623	100,000	50,000





October 1, 2022 thru September 30, 2023



#### FISCAL YEAR 2022 - 2023 STATISTICS

#### I - ROAD MILES

County-Wide Primary Mileage	432.19	miles
County-Wide Local Mileage	1,286.29	miles
State Trunkline Actual C/L Mileage	277.39	miles

#### II - FEDERAL AID MILES

Federal Aid Urban Primary Mileage	356.70	miles
Federal Aid Urban Local Mileage	1,077.90	miles

#### III - LANE MILES

State Trunkline Lane Miles Maintained by MCDOR 803.59 miles

#### NUMBER OF STRUCTURES MAINTAINED by MACOMB COUNTY DEPARTMENT OF ROADS

Bridges	225	bridges
County Primary System	110	structures
County Local System	115	structures
Bridges Closed to Traffic	2	
Bridges Posted	21	

#### NUMBER OF DRAINAGE STRUCTURES 20' - 0" or LESS

Drainage Structures - Total	546
Drainage Structures Closed to Traffic	0
Drainage Structures Posted	0

#### EXTERNAL FORMULA DISTRIBUTION, ACT 51, P.A. 1951 AS AMENDED

Michigan Department of Transportation	39.10%
Counties	39.10%
Cities	21.80%





October 1, 2022 thru September 30, 2023

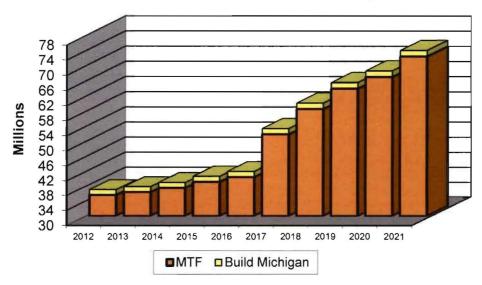


#### **MICHIGAN TRANSPORTATION FUNDS**

Fiscal Year 2022/2023 Budget

	Gas & Weight Funds	Build Michigan Funds
October	\$5,961,000	\$124,250
November	5,725,000	124,250
December	6,040,000	124,250
January	7,364,000	124,250
February	7,399,000	124,250
March	6,704,000	124,250
April	6,152,000	124,250
May	5,871,000	124,250
June	6,541,000	124,250
July	6,025,000	124,250
August	7,151,000	124,250
September	7,266,000	124,250
Engineering	10,000	0
	\$78,209,000	\$1,491,000

#### Actual Revenue for the last 10 years







October 1, 2022 thru September 30, 2023



#### FISCAL YEAR 2022/2023 EQUIPMENT and CAPITAL PROJECTS

#### SUMMARY

901	976.000	Numbered Equipment - Unlicensed	\$449,000
901	977.000	Shop Equipment	214,500
901	978.000	Engineering Equipment	75,000
901	980.000	Office Equipment	8,000
901	980.002	Computer Hardware	20,000
901	980.003	Computer Software	80,000
901	981.000	Numbered Equipment - Licensed	4,842,000
		_	

#### TOTAL CAPITALIZED EQUIPMENT

\$5,688,500

#### NON-CAPITALIZED EQUIPMENT:

728.050	Computer Equipment	\$38,350
728.060	Computer Software	6,000
728.090	Shop Equipment	6,400
780.000	Mechanic Tools	15,000
807.000	Computer Service Contracts	28,219
931.053	Bldg. Repair & Maint Clinton	4,200
931.063	Bldg. Repair & Maint Electrical	3,000
TOTAL NON-CAPITAL	IZED EQUIPMENT	\$101,169

#### CAPITAL PROJECTS:

901	975.016	Buildings - Salt Storage Washington	\$30,000
901	975.030	Buildings - Clinton	35,000
901	975.037	Buildings - Electrical	20,000
901	975.041	Buildings - Shelby Salt Dome	80,000
901	975.042	Buildings - Shelby	15,000
901	975.050	Buildings - Washington	20,000
901	975.052	Buildings - New Haven	15,000
901	975.057	Building Improvements - Electrical	20,000
901	975.072	Bldg. ImprovNew Haven Salt Dome	45,000
901	975.091	Bldg. Improvements - Admin. Bldg.	700,000
901	975.xxx	Capital Improvements-Service Cntrs	100,000
901	979.051	Yard & Storage - Washington	765,000
901	979.052	Yard & Storage - New Haven	765,000
901	979.053	Yard & Storage - Clinton	15,000
901	979.054	Yard & Storage - Shelby	65,000
901	979.099	Yard & Storage - Administration	20,000
		•	

#### TOTAL CAPITAL PROJECTS

\$2,710,000

TOTAL EQUIPMENT and CAPITAL PROJECTS

\$8,499,669





October 1, 2022 thru September 30, 2023



		Trade-In	Cost	Account Number
15	(02) FINANCE AND I.T.  Desktops for Replacement		¢12.750	729.050
12	Laptops for Replacement		\$12,750 9,600	728.050 728.050
8	CAD Workstations		16,000	728.050
0	Technology Contingency		20,000	980.002
	Storage Maintenance		8,219	807.000
	Precision Computer Solutions - Capitalized		80,000	980.003
	Precision Computer Solutions - Expensed		20,000	807.000
	Miscellaneous Desktop Software (Adobe, Visio, Etc.)		6,000	728.060
	iviscentations Desktop software (Adobe, Visio, Etc.)	_	\$172,569	720.000
		_		
1	(11) WASHINGTON TOWNSHIP SERVICE CENTER F-750 Cab & Chassis	100603	\$56,000	981.000
1	55FT Aerial Boom and Chipper Box	100003	98,000	981.000
1	John Deere Motor Grader - 672G	621012	375,000	981.000
1	Tandem Axle Dump Body	172312	272,000	981.000
-	Wing Plow for above	.,	212,000	701.000
	Underbody Blade for above			
	Salt Spreader for above			
	Rex Roth for above			
	Road Temp Sensor for above			
1	Tandem Axle Dump Body	173313	272,000	981.000
	Wing Plow for above			
	Underbody Blade for above			
	Salt Spreader for above			
	Rex Roth for above			
	Road Temp Sensor for above			
1	John Deere 5125M PowerQuad Utility Tractor		156,000	981.000
	Side Flail for above			
	Rear Flail for above			
2	Trailer Mounted Arrowboards	622710/622714	15,000	981.000
		_	\$1,244,000	





October 1, 2022 thru September 30, 2023



		Trade-In	Cost	Account Number
	(12) NEW HAVEN SERVICE CENTER			
1	F450 12' Stake Truck Liftgate for above	108708	\$72,000	981.000
1	Tandem Axle Dump Body Wing Plow for above Underbody Blade for above Salt Spreader for above	171808	272,000	981.000
	Rex Roth for above Road Temp Sensor for above			
1	Monroe Anti/De-Icing System	380809	50,000	976.000
1	4 Ton Hot Box and Trailer		33,000	981.000
2	Trailer Mounted Arrowboards	638414/638814	15,000	981.000
1	Hustler SuperZ EFI Zero Turn Mower 72" Deck for above	634605	18,000	976.000
1	Pequea 8012S Trailer for above		5,000	981.000
		-	\$465,000	
	(13) CLINTON TOWNSHIP SERVICE CENTER			
~ 1	F-250 4x4 Extended Cab Pick-Up	129613	\$30,000	981.000
~	Front V Plow for above	429613	12,000	981.000
~ 1	F450 4x4 with Chipper Box and Toolboxes	1006	76,000	981.000
~	Front Plow for above		10,000	981.000
1	F450 Single Axle Dump	150612	82,000	981.000
	Front Plow for above			
	Salt Spreader for above			
1	Tandem Axle Dump Body	171308	272,000	981.000
	Wing Plow for above			
	Underbody Blade for above			
	Salt Spreader for above			
	Rex Roth for above			
	Road Temp Sensor for above			
1	Tandem Axle Dump Body	170312	272,000	981.000
	Wing Plow for above			
	Underbody Blade for above			
	Salt Spreader for above			
	Rex Roth for above			
1	Road Temp Sensor for above Tandem Axle Dump Body	172712	272,000	981.000
1	Wing Plow for above	1/2/12	272,000	961.000
	Underbody Blade for above			
	Salt Spreader for above			
	Rex Roth for above			
	Road Temp Sensor for above			
	Along Tollip Collection above			





October 1, 2022 thru September 30, 2023



		· ·			Account
		(44) 07 77 77 77 77 77 77 77 77 77 77 77 77	Trade-In	Cost	Number
		(13) CLINTON TOWNSHIP SERVICE CENTER · (concluded)			
	1	Tandem Axle Dump Body	172812	272,000	981.000
		Wing Plow for above			
		Underbody Blade for above			
		Salt Spreader for above			
		Rex Roth for above Road Temp Sensor for above			
	2		****	4.2	
	2	6" Diesel Powered Water Pump Suction Hoses for above	6637/6639	41,000	976.000
		Discharge Hoses for above			
	5	Trailer Mounted Arrowboards	(24505/(2544)		
	)	Tranet Mounted Arrowboards	624505/627111	37,500	981.000
			626403/623614		
			624514	4.054.50	
			_	\$1,376,500	
		(14) SHELBY TOWNSHIP SERVICE CENTER			
~	1	F-450 12 Ft. Stake Body	103403	\$62,000	981.000
~	1	F-450 Single Axle Dump	150208	65,000	981.000
~		Front Plow for above	450208	10,000	981.000
~	1	F-450 Single Axle Dump	150108	65,000	981.000
~		Front Plow for above	450108	10,000	981.000
~	1	Morbark Single Axle Chipper		80,000	981.000
	1	Tandem Axle Dump Body	172112	272,000	981.000
		Wing Plow for above			
		Underbody Blade for above			
		Salt Spreader for above			
		Rex Roth for above			
		Road Temp Sensor for above			
	1	Tandem Axle Dump Body	173112	272,000	981.000
		Wing Plow for above			
		Underbody Blade for above			
		Salt Spreader for above			
		Rex Roth for above			
		Road Temp Sensor for above			
	1	Tandem Axle Dump Body	172412	272,000	981.000
		Wing Plow for above			
		Underbody Blade for above			
		Salt Spreader for above			
		Rex Roth for above			
		Road Temp Sensor for above			





October 1, 2022 thru September 30, 2023



			Trade-In	Cost	Account Number
		(14) SHELBY TOWNSHIP SERVICE CENTER - (concluded)			
	1	Monroe Anti/De-Icing System	380709	50,000	976.000
	1	Monroe Anti/De-Icing System	380308	50,000	976.000
	1	Monroe Anti/De-Icing System	380911	50,000	976.000
	1	Crafco Supershot 125 Crack Filler with Trailer	656604/616604	90,000	981.000
	1	4 Ton Hot Box and Trailer	669009	33,000	981.000
	1	F-450 12 Ft. Stake Body	103905	72,000	981.000
		Liftgate for above			
	3	Trailer Mounted Arrowboards	624803/624603 625609	22,500	981.000
	1	John Deere 5125M PowerQuad Tractor	6318	94,000	981.000
		Long Arm Attachment for above	6418	89,000	976.000
			-	\$1,658,500	
~	1 4 1	(15) VEHICLE MAINTENANCE Generator for New Building Shop Tools 20,000 lbs. Safety Jack Stands Tennant Floor Scrubber - T16	985	\$150,000 15,000 6,400 36,000 \$207,400	977.000 780.000 728.090 977.000
	1	(21) TRAFFIC F-150 4x4 SuperCab 6 1/2' Bed Pickup Truck w/Toolbox, Light Bar & Beacc	ons - -	\$37,000 \$37,000	981.000
~	1	(22) ELECTRICAL F-550 Cab & Chassis, Service Body	100912/180912	\$112,000	981.000
		29 Foot Duralift Boom w/Single Person Bucket for above			
		3000 Watt Power Inverter instead of Generator for above	676412		
~	1	7 x 12 High Side Dual Axle Dump Trailer 14,000 lb. GVR - carry over	6231	11,000	981.000
	1	F-150 4x4 SuperCab 6 1/2' Bed Pickup Truck w/toolbox, light bar & beacon	123713	37,000	981.000
	1	Underground Utility Cable Locator & Kit (replacement)		8,500	977.000
	1	7 x 12 High Side Dual Axle Dump Trailer 14,000 lb. GVR	6231	11,000	981.000
			-	\$179,500	





October 1, 2022 thru September 30, 2023



			Trade-In	Cost	Account Number
~ ~	1 1 1 1	(23) SIGN Crew Cab Stake Truck with Lift Gate, Arrow Board & Beacons TL3 Scorpion Crash Attenuator (freeway) TL2 Scorpion Crash Attenuator (primary) Stake Truck, Crew Cab, Lift Gate, Message Board & Beacons Vehicle Mounted Message Board for Truck 102118	103513 102509 639003	\$80,000 25,000 17,000 92,000 10,000 \$224,000	981.000 976.000 976.000 981.000 976.000
	2 1 2 1	(24) ENGINEERING GNSS Base Station Survey Receiver (one complete set per survey crew) Copier Troxler 3450 Nuclear Gauge Replacement Dispose/Decommission Extended Cab Pickup Truck 4x2 w/Light Bar, Safety Strobe Lighting & To	006891/006892 polbox	\$75,000 8,000 29,000 37,000 \$149,000	978.000 980.000 976.000 981.000
		(31) PURCHASING Emergency Fund		\$40,000 \$40,000	976/977
~	1	(32) PERMITS & LOCAL ROADS F-150 Pickup 4x4 Truck	125216	\$29,000 \$29,000	981.000
~	·	TOTAL CARRY-OVERS FROM 2021/2022 BUDGET TOTAL NEW REQUESTS FOR 2022/2023 BUDGET		\$998,000 4,784,469	
		TOTAL FIXED ASSETS		\$5,782,469	





October 1, 2022 thru September 30, 2023



	Trade	In Cost	Account Number
	CAPITAL PROJECTS		
~	Asphalt Pad for New Salt Dome at Shelby SC	\$80,000	975.041
	Repair Leaks in Parking Garage & Mechanic Area Roof at Washington SC	20,000	975.050
	Replace Service Door on Salt Storage Facility at Washington SC	5,000	975.016
	Replace Main Entrance Overhead Door to Salt Storage Facility at Washington SC	25,000	975.016
	Repair Roof on Salt Shed (new shingles, hole in roof) at New Haven SC	45,000	975.072
	Repair Roof over Mechanics Area at New Haven SC	15,000	975.052
2	Replace Entry Doors at East End, North & South Side at Clinton SC	10,000	975.030
2	Replace Overhead Doors in Parking Garage at Clinton SC	25,000	975.030
	Roof Repair Over Electrical Room	20,000	975.057
3	Steel Entry Doors 36" x 84" in Truck Parking Garage at Shelby SC	15,000	975.042
1	10,000 Gallon ASTM Black Double Wall Tank for Hazard Containment at Shelby SC	50,000	979.054
3	Replace Existing Overhead Garage Doors at Electrical Dept Above includes Track, Weather Striping and Openers (2 - 12'x12' & 1 - 14'x16')	20,000	975.037
	Replace Existing Steel-Man Door at Main Employee Entrance at Electrical Dept	3,000	931.063
	Replace Garage Door in Small Shed with Opener & Installed for Stockroom	4,200	931.053
2	Underground Storage Tanks - New Haven SC	750,000	979.052
2	Underground Storage Tanks - Washington SC	750,000	979.051
	Fuel Pump Upgrade Project - New Pumps at Administration Bldg.	20,000	979.099
	Fuel Pump Upgrade Project - New Pumps at Washington SC	15,000	979.051
	Fuel Pump Upgrade Project - New Pumps at New Haven SC		979.052
	Fuel Pump Upgrade Project - New Pumps at Clinton SC	15,000	979.053
	Fuel Pump Upgrade Project - New Pumps at Shelby SC	15,000	979.054
	Administration Building - 1st Floor Renovation	700,000	975.091
	Capital Improvements for all Service Centers	100,000	975.XXX
		\$2,717,200	
	TOTAL FIXED ASSETS AND		
	CAPITAL PROJECTS FOR 2022/2023	\$8,499,669	









# MEMBERSHIPS and CONFERENCES FISCAL YEAR 2022/2023

#### SUMMARY

	Memberships	Conferences
FINANCE & I.T.	\$1,580	\$20,360
HUMAN RESOURCES	219	1,675
ADMINISTRATION	2,340	4,700
WASHINGTON TOWNSHIP SERVICE CENTER	250	0
NEW HAVEN SERVICE CENTER	250	0
CLINTON TOWNSHIP SERVICE CENTER	250	0
SHELBY TOWNSHIP SERVICE CENTER	250	0
VEHICLE MAINTENANCE	250	0
SUPERINTENDENT'S OFFICE	250	0
RIGHT OF WAY	500	4,000
TRAFFIC	1,905	13,850
ELECTRICAL	800	5,800
SIGN	100	4,000
ENGINEERING	960	17,415
STOCKROOM	550	2,250
PERMITS	3,780	500
AGENCY	88,450	0
GRAND TOTAL	\$102,684	\$74,550





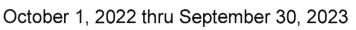
October 1, 2022 thru September 30, 2023



(COLUMN AND OUT OF A TE	Employee	Membership	Conference	Location
(02) FINANCE & I.T.		<b>6.1.222</b>		
Government Finance Officers Association	Mykytiak/Harvey	\$1,200	\$0 533	
Michigan Government Finance Officers Association	Mykytiak/Harvey	350	500	
County Road Association of Michigan Conferences	Mykytiak/Harvey	0	700	
Southern Michigan Road Comm. Finance Association	M. Mykytiak	30	60	
Continuing Education	Finance Staff	0	500	
End User Desktop Training	MCDR Computer Users	0	2,500	
CAD/GIS Training	CAD/GIS Users	0	6,000	
Technical Training	MCDR IT Staff	0	10,000	
Precision Users Self Help Meetings	Precision Users	0	100	
		\$1,580	\$20,360	
(03) HUMAN RESOURCES Society for Human Resource Management	S. Ling	\$219 \$219	\$1,675 \$1,675	
(04) ADMINISTRATION				
APA - American Planning Association	J. Crumm	\$400	\$0	
APA - Michigan Chapter	J. Crumm	240	0	
American Institute of Certified Planners	J. Crumm	250	0	
APA Michigan Conference	J. Crumm	0	1,000	Mission Point
PE License Renewal	B. Santo	100	0	
Miscellaneous Dues	B. Santo	400	0	
NAFA (Fleet Management Association)	N. Stanuch	500	1,200	
Public Relations Society of America	E. Dimoff	350	1,200	
MPPOA	N. Stanuch	100	0	
Association of County Road Superintendents	N. Stanuch	0	500	Frankenmuth
Continuing Education	Administration Employees	0	800	
-	- *	\$2,340	\$4,700	









	<b>Employee</b>	<u>Membership</u>	Conference	Location
(11) WASHINGTON TOWNSHIP SERVICE CENTER APWA - Membership	J. Graber	\$250 \$250	\$0 \$0	
(12) NEW HAVEN SERVICE CENTER APWA - Membership	J. Boyd	\$250 \$250	\$0 \$0	
(13) CLINTON TOWNSHIP SERVICE CENTER APWA - Membership	S. Baurhenn	\$250 \$250	\$0 \$0	
(14) SHELBY TOWNSHIP SERVICE CENTER APWA - Membership	D. DiCicco	\$250 \$250	\$0 \$0	
(15) VEHICLE MAINTENANCE APWA - Membership	C. Brown	\$250 \$250	\$0 \$0	
(16) SUPERINTENDENT'S OFFICE APWA - Membership	L. Ciavatta	\$250 \$250	\$0 \$0	,





October 1, 2022 thru September 30, 2023



	<b>Employee</b>	Membership	Conference	Location
(18) RIGHT OF WAY				
IRWA - Membership	ROW Personnel	\$500	\$0	
IRWA - General Meetings	ROW Personnel	0	500	
IRWA - Classes	ROW Personnel	0	2,000	
IRWA - Lodging/Food/Travel	ROW Personnel	0	500	
Miscellaneous Classes	ROW Personnel	0	1,000	
		\$500	\$4,000	
		4300	<b>V</b> 1,000	ş
(21) TRAFFIC				
American Society of Civil Engineers	A. Merchant	\$275	\$0	
ITE - Institute of Transportation Engineers	Traffic Employees	1,250	4,100	TBD
Traffic Safety Summit	Traffic Employees	0	1,800	East Lansing
Intelligent Transportation Society of Michigan	Traffic Employees	0	2,500	TBD
Electrical License Renewal	Webb/Ferrell/Foate	200	0	
Traffic Webinars	Traffic Employees	0	500	n .
PE License Renewal	Westrick	80	0	
NEC Code Update Class	Webb/Ferrell/Foate	0	750	
Electrical Training Classes	Ferrell/Foare	0	1,000	
IMSA - International Municipal Signal Association	Traffic Employees	100	3,200	TBD
		\$1,905	\$13,850	
(44) ELECTRICAL				
(22) ELECTRICAL	Eleanial Emplemen	¢200	\$2,000	
IMSA - International Municipal Signal Association	Electrical Employees	\$300 0	\$3,000 2,500	
NEC Code Update Class	Electrical Employees	Ü	300	
Traffic Safety Summit Electrical License Renewal	Electrical Employees Electrical Employees	500	0	
Electrical License Kenewai	Electrical Employees	\$800	\$5,800	
			\$3,000	





October 1, 2022 thru September 30, 2023



	<b>Employee</b>	Membership	Conference	Location
(23) SIGN DEPARTMENT IMSA - International Municipal Signal Association	Sign Employees	\$100 \$100	\$4,000 \$4,000	
(24) ENGINEERING				
Contract Management Conference	K. Stefanski	\$0	\$300	
CRA Conferences	S. Wanagat	0	600	
CSWO/SESC Certification	Engineers/Inspectors	0	665	
Michigan Concrete Association - Level I	Malburg	0	1,200	
	Prevost, Phillips,			
ACI Concrete Strength Testing	Schrade,	0	6,000	
	Constantine, Tipper			
HMA Inspection	R. Schrade	0	1,650	
Aggregate Level II	R. Schrade	0	1,650	
Michigan Bridge Conference	Wanagat, Newton	0	1,200	
Michigan Society of Professional Surveyors	Pisarcik, Dubay	260	1,700	
	Armbruster, Newton,			
Professional Engineer License Renewal	Cooper, Blanchard,	400	0	
	Pawloski			
American Society of Civil Engineers	J. Armbruster	300	0	
County Engineers Workshop	S. Wanagat	0	600	
EGLE Transportation & Environmental Conference	A. Newton	0	350	
Continuing Education	Engineers	0	1,500	
		\$960	\$17,415	





October 1, 2022 thru September 30, 2023



	<b>Employee</b>	Membership	Conference	Location
(31) PURCHASING/STOCKROOM  Michigan Public Purchasing Officers Association	Manager/Lozen	\$550	\$1,100	Various
				various
National Institute of Governmental Purchasing Training	Purchasing Staff	0	650	
MPPOA	Purchasing Staff	\$550	\$2,250	Various
(32) PERMITS				
PUSH Meetings (Precision Training)	Smith/Staelgraeve	\$0	\$500	
Michigan Concrete Association	Bush, Harlow, Devos, Tersigni, Hofman	2,875	0	
Society of Detroit Engineers	S. Kahlon	150	0	
American Society of Civil Engineers	S. Kahlon	325	0	
National Society of Professional Engineers	S. Kahlon	350	0	
Department of Licensing and Regulatory Affairs	S. Kahlon	80	0	
		\$3,780	\$500	
AGENCY Weighmaster		\$20,000	\$0	
Miss Dig Fee		12,000	0	
County Road Association of Michigan		54,000	0	
National Institute of Governmental Purchasing		600	0	
OPIS		700	0	
MI Deal		750	0	
Intelligent Transportation Society of Michigan		400	0	
		\$88,450	\$0	
TOTALS		\$102,684	<u>\$74,550</u>	





October 1, 2022 thru September 30, 2023



Service or Item Requested	Amount Requested	Total
(02) FINANCE & IT		
Audit Fee	\$30,000	
Checks, Forms, Folders, Envelopes, Binders, Labels etc.	5,000	
Actuarial Fee - OPEB	28,000	
Actuarial Fee - GASB 74/75	11,000	
Actuarial Fee - PA 202 Reporting	3,500	
Contract Labor - Payroll Training	15,000	
Office Furniture for New Offices & Replace Broken Cabinets	6,000	
Miscellaneous - Maintenance	5,000	
Maintenance - Cisco Hardware	5,000	
Maintenance - General PC & Peripherals	25,000	
Maintenance - Formax Folder / Sealer Machine	1,200	
Service - Bentley Software Support (Engineering)	52,000	
Service - AT&T Internet Service Provider (ISP)	4,500	
Service - AT&T ASE Fiber Network	31,000	
Service - Tungsten Content Manager Software Support	6,000	
Service - Fuel Master Fuel System Support	2,300	
Service - County Charge-Backs for IT Services	50,000	
(Continued)		





October 1, 2022 thru September 30, 2023



Service or Item Requested	Amount Requested	Total
(02) FINANCE & IT - (Concluded)		
Service - Office 365 GCC E3 - (194 licenses)	38,460	
Service - Windows 10 - (194 licenses)	7,116	
Service - Windows Server User CAL - (194 licenses)	2,842	
Service - Msft SQL Standard Core MCDRSQL1 - (1 license)	581	
Service - Msft SQL Standard Core Centracs - (4 licenses)	12,865	
Service - Msft Exchange Server Enterprise - (4 licenses)	2,622	
Service - CrowdStrike Anti-Virus (198 licenses)	2,000	
Service - Infrastructure Consumption	16,000	
		\$362,986
(03) HUMAN RESOURCES		
CDL Reimbursement	\$2,500	
Mileage Reimbursement	300	
Training	5,000	
Surveillance	5,000	
Arbitration Fees	10,000	
Independent Medical Exams	8,000	
Legal Fees	50,000	
Random Drug Testing	15,000	
Pre-employment Physicals	5,000	
Precision Reports for HRLR	25,000	
		\$125,800





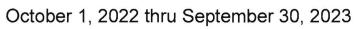




Service or Item Requested	Amount Requested	Total
(04) ADMINISTRATION		
Admin Building Cleaning (Janitorial, Carpet, Window, etc.)	\$4,000	
Lobbyist	20,000	
Answering Service - Med Connection	8,500	
Radio User Fees - 800Mzh	20,000	
Audio Sentry Alarm	4,000	
117 Building Maintenance	50,000	
DPW Projects	140,000	
Asset Management Program (HNTB Consultant)	1,000,000	
Legal Matters/Settlements/Deductibles/Moving Road Claims	120,000	
Postage/Meter	20,000	
Phragmites Management	35,000	
Consulting Services for Safety, Special Projects, etc.	20,000	
Landscaping - Administration Building (parking lot island/garden)	5,000	
MI EGLE Testing/Closure Reports for SC3 & Other Locations	90,000	
MI EGLE Annual & Quarterly Testing/Repairs for UST/Fuel System	30,000	
UST Replacement at New Haven - Environmental & Tank Testing	25,000	
UST Replacement at Washington - Environmental & Tank Testing	25,000	
Fuel System Project - (carry-over)	20,000	
		\$1,636,500





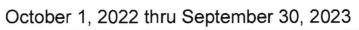




Service or Item Requested	Amount Requested	Total
(11) WASHINGTON SERVICE CENTER		
Office Desk to Replace Clerks Desk	\$1,750	
High Back Office Chair to Replace Clerks Chair	500	
		_
		\$2,250
(13) CLINTON SERVICE CENTER		
Office Desk to Replace Clerks Desk	\$3,500	
High Back Office Chair to Replace Clerks Chair	1,000	
		\$4,500
(14) SHELBY SERVICE CENTER		
Big & Tall Office Chair for Foreman (old one ripped & worn out)	\$500	
AFF Truck Stands 3340SD (\$1500 each)	3,000	
60"x24"x78" Steel Heavy Duty Shelving (\$200 each)	1,000	
		\$4,500









Service or Item Requested	Amount Requested	Total
(15) VEHICLE MAINTENANCE		
Alldata Online Repair Manuals - All Service Centers	\$3,000	
Noregon System JPRO - Annual for All Service Centers	9,000	
Allison DOC Premium - Annual for All Service Centers	7,500	
Sandblast and Paint Trucks & Equipment	15,000	
Contract out Major Repairs on Equipment	100,000	
Undercoat New Equipment	5,000	
Motorola Radio Maintenance	20,000	
Bosch Evolve Subscription	900	
		\$160,400





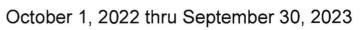
October 1, 2022 thru September 30, 2023



Service or Item Requested	Amount Requested	Total
(16) SUPERINTENDENTS OFFICE		
Emergency Road Repairs	\$130,000	
EGLE Compliance Fees at MCDOR Facilities	50,000	
MIOSHA Inspection & Certification at MCDOR Facilities	50,000	
Deicing Chemicals for Winter Maintenance	50,000	
Landfill Fees	80,000	
Software Maintenance Upgrades & Equipment for GPS Systems	125,000	
Safety and Training	25,000	
Snow/Patching/Mowing Contracts-Municipalities & Contractors		
Contracts Mowing - Primary	170,000	
Contracts Snow - Primary	38,500	
Contracts Sweeping - Primary	14,000	
DPW Patching - Primary	20,000	
DPW Patching - Local	25,000	
DPW Snow - Local	25,000	
Contractors Snow - Local	125,000	
Tree Removal Contract	120,000	
Contract Labor	1,000	
Utility Damage during Mowing Operations	15,000	
Phragmites Management	5,000	
Emergency Repairs at Service Centers	120,000	
MCDOR Drainage Easement, Seawall Repair	45,000	
		\$1,233,500





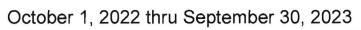




Service or Item Requested	Amount Requested	Total
(18) RIGHT OF WAY		
Macomb County Register of Deeds	\$2,500	
Macomb County Treasurer	500	
Office Chairs	975	
Contract Labor	75,000	
Condemnation Awards	500,000	
		\$578,975
(21) TRAFFIC		
Communication Pole Equipment Maintenance	\$30,000	
Controller Software Upgrades and Maintenance	60,000	
Stockroom Material and Loaners for ITS Maintenance	50,000	
Connected Vehicle - Vehicle Units, Software, RSUs, OBU's	20,000	
Office Chairs	600	
Audio/Visual System for Traffic Conference Room	3,000	
Office Furniture/Desk	6,500	
Adopt-A-Road/Garbage Bags & Safety Vests	2,000	
ITS On-Call Services	170,000	
		\$342,100









Service or Item Requested	Amount Requested	Total
(22) ELECTRICAL		
Replace/Upgrades to Storm Water Pump Stations	\$600,000	
Emergency Repairs to Storm Water Pump Stations	30,000	
Aerial Bucket Tool Trays	1,100	
Impact Socket Sets for Bucket Trays	200	
Guy Wire Cable Cutters for Bucket Trays	700	
Looped End Security Cables for Portable Generators	450	
		\$632,450
(23) SIGN DEPARTMENT		
Onyx Sign Printer - Annual Fee	\$1,200	
Office Chairs	600	
Phoenix 350 Temporary Sign Stands (4)	800	
Upgrade to Current Version of Composer Software	800	
Mimaki Sign Printer - Annual Maintenance	4,000	
Makita Cordless Impact Drivers	600	
	js .	
		\$8,000





October 1, 2022 thru September 30, 2023



Service or Item Requested	Amount Requested	Total
(24) ENGINEERING		
Subscriptions & Publications	\$1,500	
Cell Phone GPS (Survey Equipment)	1,000	
Miscellaneous Lab/Testing Equipment Service/Calibration	5,000	
GPS Firmware Maintenance	2,000	
NRC Nuclear License for Troxler Gauges	13,000	
Dosimeter Badge Service Contract	4,000	
Hazmat Training & Certifications	1,000	
Miscellaneous Environmental Services	5,000	
Office Chairs	6,000	
Construction Stakes	5,000	
Miscellaneous Software	10,000	
Miscellaneous CAD Training Services	5,000	
KIP Maintenance Contract	6,000	
Miscellaneous Lab Equipment	10,000	
Miscellaneous Field Equipment	8,000	
Monument Boxes	2,000	
Safety and Training	10,000	
		\$94 <u>,</u> 500









Service or Item Requested	Amount Requested	Total
(31) PURCHASING/STOCKROOM		
Inventory Storage	\$1,000	9
Emergency Fund - Non-Capital Equipment & Purchases	20,000	
	,	
		\$21,000
(32) PERMITS		
Laminator Machine Maintenance Contract	\$700	
Printing - Miscellaneous Forms, Permits, Daily Cards etc.	4,000	
Safety and Training	5,000	
		\$9,700

GRAND TOTAL	\$5,217,161
-------------	-------------





October 1, 2022 thru September 30, 2023



# ROAD MAINTENANCE COSTS FISCAL YEAR 2022/2023

#### SUMMARY

#### TOTAL FIELD BUDGET for:

	Primary Road	Local Road	State Trunkline	Totals
MAINTENANCE	\$8,159,197	\$7,881,719	\$3,011,113	\$19,052,029
TRAFFIC	2,435,646	745,170	1,017,000	4,197,816
SUPERVISION	625,000	330,000	280,000	1,235,000
TOTAL COUNTY	\$11,219,843	\$8,956,889	\$4,308,113	\$24,484,845
Total Fringe Benefits	3,300,000	2,600,000	1,459,486	7,359,486
SUBTOTAL	\$14,519,843	\$11,556,889	\$5,767,599	\$31,844,331
Total Overhead	2,613,572	2,080,240	1,266,407	5,960,219
GRAND TOTAL	\$17,133,415	\$13,637,129	\$7,034,006	\$37,804,550





October 1, 2022 thru September 30, 2023



#### ROAD MAINTENANCE COSTS - FISCAL YEAR 2022/2023

	Activity Code & Description	Primary Road	Local Road	State Trunkline	Totals
M100	Blow-up Repair	0	0	0	0
M101	Joint & Crack Filling	120,000	120,000	300,000	540,000
M102	Replace Concrete Pavement	90,000	225,000	6,000	321,000
M103	Patrol Patching	1,100,000	650,000	0	1,750,000
M104	Hot Patching	235,197	120,000	22,000	377,197
M105	Sawing Pavement	20,000	25,000	2,000	47,000
M107	Grade Gravel Surface	90,000	1,470,000	0	1,560,000
M108	Patch Gravel Surface	100,000	1,268,294	0	1,368,294
M109	Surface Maintenance	20,000	80,000	25,000	125,000
M110	State Trunkline/Freeway Patching	0	0	435,000	435,000
109	SURFACE MAINTENANCE	\$1,775,197	\$3,958,294	\$790,000	\$6,523,491
M120	Dust Layer Surface	30,000	480,000	0	510,000
	CHLORIDE APPLICATION	\$30,000	\$480,000	\$0	\$510,000
M130	Blading Shoulders	520,000	50,000	10,000	580,000
M131	Berm Removal	40,000	50,000	50,000	140,000
M132	Patch Gravel Shoulder	225,000	40,000	10,000	275,000
119	SHOULDER MAINTENANCE	\$785,000	\$140,000	\$70,000	\$995,000
M140	Tree Removal	60,000	50,000	12,500	122,500
M141	Tree/Brush Trimming	100,000	200,000	12,500	312,500
M142		5,000	10,000	0	15,000
M143	Log Removal	2,000	20,000	0	22,000
M144	Tree Removal Contracts	40,000	80,000	0	120,000
121	TREES & SHRUBS	\$207,000	\$360,000	\$25,000	\$592,000
M150	Clean Catch Basins	90,000	35,000	3,000	128,000
M151	Repair Catch Basins	100,000	200,000	8,000	308,000
M152	Build Catch Basins	0	0	0	0
M153	Ditch Cleanout	130,000	350,000	12,000	492,000
M154	Powerflushing Culverts	110,000	200,000	10,000	320,000
	Culvert/Underdrain Maintenance	130,000	250,000	10,000	390,000
	Erosion Control	75,000	75,000	20,000	170,000
M157	Drainage Contracts	0	0	0	0
122	DRAINAGE STRUCTURES	\$635,000	\$1,110,000	\$63,000	\$1,808,000





October 1, 2022 thru September 30, 2023



#### ROAD MAINTENANCE COSTS - FISCAL YEAR 2022/2023

		Primary	Local	State	<b>~</b> 1
	Activity Code & Description	Road	Road	Trunkline	Totals
	Full Width Litter Pickup	0	0	90,000	90,000
	Patrol Litter Pickup	25,000	10,000	20,000	55,000
M162	Litter Hauling Contract	7,000	7,000	15,000	29,000
124	ROADSIDE CLEANUP	\$32,000	\$17,000	\$125,000	\$174,000
M170	Swath Mowing	475,000	210,000	65,000	750,000
M171	Mowing Contracts	170,000	0	0	170,000
M172	Weedspray Contracts	0	0	0	0
126	GRASS AND WEED CONTROL	\$645,000	\$210,000	\$65,000	\$920,000
M180	Approach Sweeping	5,000	5,000	0	10,000
M181	Curb Sweeping	465,000	150,000	0	615,000
M182	Freeway Sweeping	0	0	20,000	20,000
M183	Sweeping Contracts	15,000	0	0	15,000
M184	Sweeping Disposal	90,000	15,000	10,000	115,000
132	SWEEPING AND FLUSHING	\$575,000	\$170,000	\$30,000	\$775,000
M190	R.O.W. Fence Repair	0	0	10,000	10,000
137	R.O.W. FENCE REPAIR	\$0	\$0	\$10,000	\$10,000
M200	Other Routine Maintenance	80,000	80,000	25,000	185,000
139	OTHER ROUTINE MAINTENANCE	\$80,000	\$80,000	\$25,000	\$185,000
M210	Maintain Snow Route RT	800,000	100,000	355,000	1,255,000
M211	Maintain Snow Route OT	2,300,000	200,000	1,087,587	3,587,587
M212	Scrape/Salt Non-Route Road RT	20,000	712,425	0	732,425
M213	Scrape/Salt Non-Route Road OT	5,000	270,000	0	275,000
M214	Erect/Remove Snow Fence	100,000	2,000	10,526	112,526
M215	Winter Maintenance Contract	40,000	0	0	40,000
M216	Anti-Ice System	0	0	0	0
M220	Night Patrol	50,000	0	110,000	160,000
M230	Other Winter Maintenance	10,000	2,000	170,000	182,000
141	SNOW AND ICE REMOVAL	\$3,325,000	\$1,286,425	\$1,733,113	\$6,344,538





October 1, 2022 thru September 30, 2023



#### ROAD MAINTENANCE COSTS - FISCAL YEAR 2022/2023

	Activity Code & Description	Primary Road	Local Road	State Trunkline	Totals
M240	Bridge Repair	10,000	10,000	0	20,000
151	STRUCTURE MAINTENANCE	\$10,000	\$10,000	\$0	\$20,000
M250	Structure Painting	10,000	10,000	0	20,000
152	STRUCTURE PAINTING	\$10,000	\$10,000	\$0	\$20,000
M280	Emergency Road Maintenance	50,000	50,000	75,000	175,000
190	EMERGENCY ROAD MAINTENANCE	\$50,000	\$50,000	\$75,000	\$175,000
TOTAL	FIELD BUDGET for MAINTENANCE	\$8,159,197	\$7,881,719	\$3,011,113	\$19,052,029
M500	Replace Steel Beam Guardrail RT	318,000	233,670	100,000	651,670
M501	Replace Steel Beam Guardrail OT	5,000	3,500	10,000	18,500
M502	Replace Cable Barrier RT	0	0	4,500	4,500
M503	Replace Cable Barrier OT	0	0	2,000	2,000
130	GUARDRAIL AND POST	\$323,000	\$237,170	\$116,500	\$676,670
M542	Pumphouse Energy	5,000	0	0	5,000
153	PUMPHOUSE ENERGY	\$5,000	\$0	\$0	\$5,000
M510	Sign Maintenance RT	250,000	215,000	226,000	691,000
M511		40,000	30,000	30,000	100,000
	Sign Shop Work RT	0	0	0	0
M513	-	0	0	0	0
	Overhead Signs - Electrical	0	0	0	0
M515	Overhead Signs - Non Electrical	1,000	0	0	1,000
	Other Traffic Maintenance	229,646	0	20,000	249,646
160	TRAFFIC SIGNS	\$520,646	\$245,000	\$276,000	\$1,041,646









### ROAD MAINTENANCE COSTS - FISCAL YEAR 2022/2023

	A 3 15 O 1 O D 1 3	Primary	Local	State	m . I
	Activity Code & Description	Road	Road	Trunkline	Totals
M520	Relamp Electrical Device 3 Man	80,000	0	90,000	170,000
M521	Relamp Electrical Device 2 Man	30,000	0	30,000	60,000
M522	Signal Trouble Call RT	60,000	0	45,000	105,000
M523	Signal Trouble Call OT	100,000	0	90,000	190,000
M524	Controller Maintenance	80,000	0	75,000	155,000
M527	Signal Operations Adjustment	5,000	0	20,000	25,000
M528	Remove/Replace Signals	15,000	0	5,000	20,000
M529	Emergency Signal Remove/Repair RT	20,000	0	75,000	95,000
M530	Emergency Signal Remove/Repair OT	80,000	0	160,000	240,000
M531	Install Signals	10,000	0	10,000	20,000
M533	Signal Modernization	2,000	0	0	2,000
M540	Signal Energy	280,000	35,000	500	315,500
161	TRAFFIC SIGNALS	\$762,000	\$35,000	\$600,500	\$1,397,500
M550	Traffic Counter Maintenance	110,000	40,000	0	150,000
239	TRAFFIC COUNTER MAINTENANCE	\$110,000	\$40,000	\$0	\$150,000
M560	Paint Guidelines RT	470,000	110,000	0	580,000
M561	Paint Guidelines OT	10,000	10,000	0	20,000
M562	Pavement Messages RT	223,000	61,000	0	284,000
M563	Pavement Messages OT	10,000	6,000	0	16,000
162	PAVEMENT MARKINGS	\$713,000	\$187,000	\$0	\$900,000
M570	Delineator Maintenance RT	2,000	1,000	4,000	7,000
M571	Delineator Maintenance OT	0	0	0	0
164	DELINEATOR MAINTENANCE	\$2,000	\$1,000	\$4,000	\$7,000
M580	Attenuator Maintenance RT	0	0	16,000	16,000
M581	Attenuator Maintenance OT	0	0	4,000	4,000
165	ATTENUATOR MAINTENANCE	\$0	\$0	\$20,000	\$20,000
TOTAL	FIELD BUDGET for TRAFFIC	\$2,435,646	\$745,170	\$1,017,000	\$4,197,816





October 1, 2022 thru September 30, 2023



_	Design	R.O.W	Construction Engineering	Contract	Sign & Signal	Totals & Financing	í
W. O. Ca Bridge CPN		Salt River - (carry-	over)				
НМ			10,317	68,778		79,095	В
					BRT MCDR	13,756 65,339	
	mpground Roz	ad - Van Dyke to ct Roundabout	28 Mile Road		MCDR	05,559	
НМ	300,000		450,000	3,000,000		3,750,000	
				WASHIN	GTON TWP MCDR	1,875,000 1,875,000	
W.O. Ca		in Road to Pratt	Road				
НМ	38,625		57,938	386,250		482,813	
					STL MCDR	309,000 173,813	
W.O. Har Rehabilitati	·	ittle Mack to 11	Mile Road - (carry-ov	ver)			
НМ			138,857	925,712		1,064,569	
				ST. CLA	AIR SHORES MCDR	532,284 532,285	





October 1, 2022 thru September 30, 2023



### **CONSTRUCTION - PRIMARY ROADS and BRIDGES**

	Design	R.O.W	Construction Engineering	Contract	Sign & Signal	Totals & Financing
	Hayes Road - 18 N	Mile Road to M-5	9 - (carry-over)			
Rehabili	tation					
НМ			314,185	2,094,564		2,408,749
					STU/EDC	1,714,401
				CI	INTON TWP	173,587
				STERLIN	NG HEIGHTS	173,587
	_				MCDR	347,174
W.O.	Kelly Road - 14 Mi	le Road to 15 M	ile Road			
НМ	445,000	100,000	667,500	4,450,000		5,662,500
				ADVANCE (	CONSTRUCT	3,642,325
				CI	INTON TWP	505,044
					FRASER	505,044
				_	MCDR	1,010,087
W. O.	Metropolitan Park	twav - Mound Ro	oad to M-53 - (carry-c	over)		
Reconstr				<del></del>		
НМ	750,000					750,000
					STP FLEX	613,875
					MCDR	136,125
W. O.	Metropolitan Park	way - Ryan to M	ound			
Rehabili	-			Ţ		
НМ	400,000		600,000	4,000,000		5,000,000
				STERLIN	NG HEIGHTS	2,500,000
					MCDR	2,500,000





October 1, 2022 thru September 30, 2023



	Design	R.O.W	Construction Engineering	Contract	Sign & Signal	Totals & Financing
<u>W. O.</u>	Mound Road - M-	.59 to 15 1/2 Mil	e Road (NC 6% - H	M 94%) - (carry-ove	<u>er)</u>	
Recons	truction					
NC			312,444	3,099,633		3,412,077
НМ			4,894,948	48,560,918		53,455,866
Total			5,207,392	51,660,551		56,867,943
				IN	IFRA GRANT	32,067,200
				STERLIN	NG HEIGHTS	8,928,268
					WARREN	3,472,104
					MCDR	12,400,371
W.O. Rehabil HM	Mound Road - I-6 litation 750,000	96 to 8 Mile Roa	d - (carry-over)			750,000
					STP FLEX	613,875
					MCDR	136,125
W.O. Reconst	Mound Road - DT	TE Street Lighting	2		¥	
НМ				1,750,000		1,750,000
				STERLIN	NG HEIGHTS	586,250
					WARREN	288,750
0					MCDR	875,000
W.O.		ndscaping - M-59	to 15 1/2 Mile Roa	<u>d</u>		
НМ				1,250,000		1,250,000
				STERLIN	IG HEIGHTS	418,750
					WARREN	206,250
					MCDR	625,000





October 1, 2022 thru September 30, 2023



### **CONSTRUCTION - PRIMARY ROADS and BRIDGES**

	Design	R.O.W	Construction Engineering	Contract	Sign & Signal	Totals & Financing
W.O. 1		ınicipal Utility (	Cost - 15 1/2 Mile Ro	oad to I-696		
НМ			7,234,000			7,234,000
				STERLI	NG HEIGHTS WARREN	3,617,000 3,617,000
W.O. 1	Mound Road - 15 uction	1/2 Mile Road	<u>to I-696</u>			
НМ			8,060,978	78,038,736		86,099,714
					IFRA GRANT NG HEIGHTS WARREN MCDR	21,698,110 18,998,473 13,202,329 32,200,802
	New Haven Road eplacement	at Salt River				52,200,002
НМ	325,000		487,500	3,250,000		4,062,500 <b>B</b>
				LO	CAL BRIDGE MCDR	2,600,000 1,462,500
	Romeo Plank - No uct and Widen	rth of 21 Mile R	oad to 23 Mile Road	d (NC 60% - HM 4	0%) - (carry-over)	
NC HM Total	810,000 540,000 1,350,000	1,200,000 800,000 2,000,000		8,100,000 5,400,000 13,500,000		10,110,000 6,740,000 16,850,000
					TEDF-C/EDC ACOMB TWP MCDR	11,049,750 2,900,125 2,900,125





October 1, 2022 thru September 30, 2023



### CONSTRUCTION - PRIMARY ROADS and BRIDGES

	Design	R.O.W	Construction Engineering	Contract	Sign & Signal	Totals & Financing
<u>W. O.</u> Rehabil	Schoenherr Road -	19 Mile Road	to M-59			
НМ	276,535		414,802	2,765,348		3,456,685
				STERLIN	NG HEIGHTS MCDR	1,728,343 1,728,342
	South River Road : Replacement	at Canal				
НМ	180,800		271,200	1,808,000		2,260,000 <b>B</b>
					BRT MCDR	1,446,400 813,600
	Wolcott Road at T Replacement	upper Brook D	<u> Prain - (carry-over)</u>			
НМ			57,450	383,000		440,450
					MCDR	440,450
W.O. Reconst		ce Drive - Mou	nd Road at 11 Mile l	Road/I-696		
НМ				1,286,172		1,286,172
					STP FLEX MCDR	1,052,732 233,440





October 1, 2022 thru September 30, 2023



	Design	R.O.W	Construction Engineering	Contract	Sign & Signal	Totals & Financing
	14 Mile Road - Ha litation	yes to Hoover				
НМ	620,000		930,000	6,200,000	٠	7,750,000
				STERLIN	WARREN NG HEIGHTS MCDR	1,937,500 1,937,500 3,875,000
W. O. Bridge	21 Mile Road at M CPM	liddle Branch C	linton River - (carry-	over)		
НМ			1,974	13,160		15,134 <b>B</b>
					BRT MCDR	2,632 12,502
	23 Mile Road - Ca truct and Widen	r <u>d Road to Hey</u> c	lenreich (NC 60% -	HM 40%) - (carry-c	<u>ver)</u>	
NC			196,875	1,312,500		1,509,375
HM			131,250	875,000		1,006,250
Total			328,125	2,187,500		2,515,625
				Εſ	C/ST/HICU	2,268,227
				MA	ACOMB TWP	123,699
					MCDR	123,699





October 1, 2022 thru September 30, 2023



	Design	R.O.W	Construction Engineering	Contract	Sign & Signal	Totals & Financing
	23 Mile Road - Ca uct and Widen	ird Road to Hey	denreich (NC 60% -	<u>HM 40%)</u>		
NC			590,625	3,937,500		4,528,125
НМ			393,750	2,625,000		3,018,750
Total			984,375	6,562,500		7,546,875
				EI	C/ST/HICU	6,804,681
				MA	ACOMB TWP	371,097
					MCDR	371,097
NC HM Total			168,750 112,500 281,250	1,125,000 750,000 1,875,000		1,293,750 862,500 2,156,250
				EDC/STU/N		2,105,722
				MA	ACOMB TWP MCDR	25,264 25,264
	23 Mile Road - He uct and Widen	ydenreich to Ro	meo Plank (NC 609	% - HM 40%) 3,375,000		3,881,250
НМ			337,500	2,250,000		2,587,500
Total			843,750	5,625,000		6,468,750
				EDC/STU/N MA	IH/ST/HICU ACOMB TWP MCDR	6,317,167 75,792 75,791





October 1, 2022 thru September 30, 2023



### CONSTRUCTION - PRIMARY ROADS and BRIDGES

	Design	R.O.W	Construction Engineering	Contract	Sign & Signal	Totals & Financing	
W.O.		eservation Prog	ram - Primary - (carry	over)			
НМ			100,000	1,000,000		1,100,000	
					MCDR	1,100,000	
W.O.		ırfacing, Restor	ation, and Rehabilita	<u>ntion</u>			
НМ	180,000		450,000	3,000,000		3,630,000	
<u>W</u> . O.	2023 Bridge Inspe	 ction - Primary		CIT	IES & TWPS MCDR	1,815,000 1,815,000	
County	Wide						
НМ				75,000		75,000	В
					MCDR	75,000	
W.O.	2023 Bridge Main Wide	tenance - Prima	ury				
НМ	75,000		112,500	750,000		937,500	В
					MCDR	937,500	





October 1, 2022 thru September 30, 2023



_	Design	R.O.W	Construction Engineering	Contract	Sign & Signal	Totals & Financing
W. O. 20	23 MDOT Fina de	al Accountings				
НМ				100,000		100,000
					MCDR _	100,000
W. O. 20 County Wie		eservation Progr	ram - Primary			
НМ	180,000		300,000	3,000,000		3,480,000
					MCDR	3,480,000
W. O. 202 County Wid	23 Survey & Do de	esign_				
НМ	300,000					300,000
					MCDR	300,000
W. O. 202 County Wie	23 Signal Mode de	rnizations				
НМ	130,000		210,000	1,300,000		1,640,000
					MCDR	1,640,000
W.O. 202 County Wid	2 <u>3 New Signals</u> de					
НМ	30,000		50,000	300,000		380,000
					MCDR	380,000





October 1, 2022 thru September 30, 2023



	Design	R.O.W	Construction Engineering	Contract	Sign & Signal	Totals & Financing
W.O.	2023 LED Retrofit Wide					
НМ	70,000		30,000		350,000	450,000
					MCDR	450,000
	2020 Congestion Med Vehicle RSU's and		r Quality - (carry-over nalytics	)		
НМ			5,000	20,000		25,000
					MCDR	25,000
	2021 Congestion M tic Cable, Phase 3	litigation & Ai	r Quality - (carry-ove	<u>r)</u>		
НМ			197,000	2,464,000		2,661,000
ę					CMAQ MCDR	2,127,000 534,000
	2022 Congestion M etic Cable, Phase 4	litigation & Ai	r Quality - (carry-ove	<u>r)</u>		
НМ			269,000	2,685,000		2,954,000
					CMAQ MCDR	2,441,000 513,000





October 1, 2022 thru September 30, 2023



	Design	R.O.W	Construction Engineering	Contract	Sign & Signal	Totals & Financing
	2023 Congestion	Mitigation & Ai	r Quality			
Fiber C	Optic Cable, Phase 5					
НМ	200,000		1,000	10,000		211,000
					CMAQ MCDR	10,000 201,000
	2024 Congestion I					
НМ	150,000		1,000	10,000		161,000
					CMAQ MCDR	10,000 151,000
	2020 Safety - (cart ates in Sterling Height					
НМ			1,000	5,000		6,000
				STF	HSIP ERLING HTS	3,400 800
		*			MCDR	1,800
	2020 Safety - (carr ans with Backplates in	.t. 0				
НМ			8,000	47,000		55,000
				OTET	HSIP	12,000
				S1E	ERLING HTS MCDR	18,000 25,000





October 1, 2022 thru September 30, 2023



Design	R.O.W	Construction Engineering	Contract	Sign & Signal	Totals & Financing
W. O. 2020 Safety -	(carry-over)				
Backplates in Warren					
НМ		4,000	19,000		23,000
				HSIP	14,000
				WARREN	2,500
		·		MCDR	6,500
W. O. 2020 Safety - Box Spans with Backpl					
НМ		4,000	21,000		25,000
				HSIP	18,000
				WARREN	1,500
				MCDR	5,500
W. O. 2021 Safety - Signal Upgrades, 8 Sou					
НМ		64,000	399,000		463,000
				HSIP	356,000
				ROSEVILLE	3,000
				FRASER	1,000
			ST. CI	AIR SHORES MCDR	6,000 97,000
W. O. 2021 Safety - Signal Upgrades, 6 Nor				WEDI	71,000
НМ		59,000	364,000		423,000
				HSIP	325,000
				MCDR	98,000





October 1, 2022 thru September 30, 2023



### CONSTRUCTION - PRIMARY ROADS and BRIDGES

	Design	R.O.W	Construction Engineering	Contract	Sign & Signal	Totals & Financing
	2021 Safety - (carry Jpgrades, 10 Mile - E					
НМ			10,000	193,000		203,000
					HSIP EASTPOINTE ROSEVILLE MCDR	120,000 22,000 11,000 50,000
W.O. 5 Locat	2023 Safety Projec	t <u>s</u>				
НМ	90,000		5,000	152,000		247,000
9					HSIP MCDR	124,000 123,000
W.O. 6 Locat	2023 Safety Projections	<u>ts</u>				
НМ	90,000		5,000	150,000		245,000
					HSIP MCDR	123,000 122,000
	2024 Safety Project Locations TBD	<u>ts</u>				
НМ	120,000					120,000
		_			MCDR	120,000





October 1, 2022 thru September 30, 2023



### CONSTRUCTION - PRIMARY ROADS and BRIDGES

	Design	R.O.W	Construction Engineering	Contract	Sign & Signal	Totals & Financing
	2023 Traffic Ope Operations, Maintena		nt			
НМ				3,665,000		3,665,000
			_		CMAQ MCDR	2,932,000 733,000
тота	LS PRIMAI	RY ROADS and	BRIDGES			
	\$7,050,960	\$2,100,000	\$21,993,093	\$220.043.271	\$350,000	\$251,537,324





October 1, 2022 thru September 30, 2023



### CONSTRUCTION - LOCAL ROADS and BRIDGES

_	Design	R-O-W	Construction Engineering	Contract	Sign & Signal	Totals & Financing	
W. O. (	Card Road at 1	<u>M-59</u>					
Dual Rig	ht Turn Lanes						
NC	7,500		11,250	75,000		93,750	
HM	7,500		11,250	75,000		93,750	
Total	15,000		22,500	150,000		187,500	
					MCDR	187,500	
	Coon Creek Ro Oplacement	oad at Coon Ci	<u>reek</u>				
НМ	31,000		186,000	1,240,000		1,457,000	В
				LO	CAL BRIDGE	992,000	
χ					MCDR	465,000	
	Garfield Road  struction - New		Mile Road to 23 Mi	le Road			
NC			585,000	3,900,000		4,485,000	
				MA	ACOMB TWP	2,691,000	
					MCDR	1,794,000	
	Garfield Road  struction - New		Mile Road to 25 Mi	le Road - (carry-ov	<u>er)</u>		
NC			438,750	2,925,000		3,363,750	
				MA	ACOMB TWP	2,018,250	
					MCDR	1,345,500	





October 1, 2022 thru September 30, 2023



### CONSTRUCTION - LOCAL ROADS and BRIDGES

_	Design	R-O-W	Construction Engineering	Contract	Sign & Signal	Totals & Financing	
W. O. Bridge		t Middle Branch	n Clinton River - (ca	rry-over)			
НМ			6,917	46,113		53,030	В
				LO	CAL BRIDGE	18,445	
					MCDR	34,585	
	Hike/Bike thro otorized	oughout Macom	nb County				
НМ	240,000		360,000	2,400,000		3,000,000	
					TOWNSHIPS	1,500,000	
					MCDR	1,500,000	
<u>W. O.</u> Rehabil		5 Mile Road to S	South Nunneley				
НМ	157,836		236,755	1,578,364		1,972,955	
				CL	INTON TWP	1,183,773	
					MCDR	789,182	
W. O. Reconst	3.0	ustrial - 25 Mile	Road to 26 Mile Ro	<u>oad</u>			
НМ	647,615		971,423	6,476,151		8,095,189	
				CHESTE	RFIELD T <b>W</b> P	4,857,113	
					MCDR	3,238,076	





October 1, 2022 thru September 30, 2023



### CONSTRUCTION - LOCAL ROADS and BRIDGES

	Design	R-O-W	Construction Engineering	Contract	Sign & Signal	Totals & Financing	
	D. North River at the Replacement	t Catfish Channe	<u>l</u>				
НМ	114,705		688,230	4,588,200		5,391,135	В
				LO	CAL BRIDGE MCDR	3,670,560 1,720,575	
	D. Powell Road - bilitation	32 Mile Road to	33 Mile Road - (ca	arry-over)			
НМ			120,876	805,843		926,719	
					STU	258,607	
				ROMEO/BRUG		400,867	
					MCDR	267,245	
	D. West Archer I e Replacement	Orive at Channel (	to Lake St. Clair				
НМ	48,800		292,800	1,952,000		2,293,600	В
				LO	CAL BRIDGE	1,561,600	
					MCDR	732,000	
	D. 29 Mile Road a e CPM	ut Salt River - (car	ry-over)				
НМ			13,625	90,835		104,460	В
				LO	CAL BRIDGE	36,334	
					MCDR	68,126	





October 1, 2022 thru September 30, 2023



### CONSTRUCTION - LOCAL ROADS and BRIDGES

Desig	gn R-O-W	Construction Engineering	Contract	Sign & Signal	Totals & Financing
W. O. 30 Mile Reconstruction	e <u>Road - Bur Oak I</u>	Orive to Kildare Drive			
HM 250	),000	375,000	2,500,000		3,125,000
			WASH	IINGTON TWP MCDR	1,875,000 1,250,000
W. O. 2022 I County Wide	Pavement Preservat	ion Program - Local - (	carry-over)		
НМ		100,000	1,000,000		1,100,000
	_			MCDR	1,100,000
W. O. 2022 S County Wide	Subdivision Recons	truction - (carry-over)			
НМ		202,403	1,349,351		1,551,754
				TOWNSHIPS MCDR	986,418 565,336
W. O. 2023 B County Wide	ridge Inspection - I	ocal			
НМ			75,000		75,000 <b>B</b>
			a.	MCDR	75,000
W. O. 2023 I County Wide	Large Culvert Repla	<u>cement</u>			
HM 60	,000	90,000	600,000		750,000
				MCDR	750,000





October 1, 2022 thru September 30, 2023



### CONSTRUCTION - LOCAL ROADS and BRIDGES

			Construction		Sign &	Totals &
	Design	R-O-W	Engineering	Contract	Signal	Financing
		ne Program - Loc	<u>al</u>			
Coun	ty Wide					
НМ				2,200,000		2,200,000
1 1141				2,200,000		2,200,000
					TOWNSHIPS	220,000
					MCDR	1,980,000
		nt Preservation P	rogram - Local			
Count	ty Wide					
НМ	180,000		300,000	3,000,000		3,480,000
1 1101	100,000		300,000	3,000,000		3,400,000
					MCDR	3,480,000
		sion Reconstructi	<u>on</u>			
Count	ty Wide					
НМ	224,000		480,000	3,296,000		4,000,000
TIVI	224,000		400,000	3,290,000		4,000,000
					TOWNSHIPS	2,000,000
					MCDR	2,000,000
	7					
						*
тот	AIS IOC	CAL ROADS and	BRIDGES			
101			BRIDGES			
a	\$1,968,956	\$0	\$5,470,279	\$40,172,857	\$0	\$47,612,092