
# Macomb County Department of Roads 2020-2021 Budget

Bryan E. Santo, P.E., Director of Roads



October 1, 2020 through September 30, 2021







### INDEX

Description	Pages
RESOLUTION	
2020/2021 Budget by Category	1 - 2
2020/2021 Budget Resolution	3 - 5
County Road System Mileage	6
REVENUES	
Michigan Transportation Funds	7
<b>EXPENDITURES</b>	
Equipment and Capital Projects	8 - 16
Memberships and Conferences	17 - 22
Special Requests	23 - 32
Road Maintenance by Cost Activity	33 - 37

### **CONSTRUCTION PROGRAM**

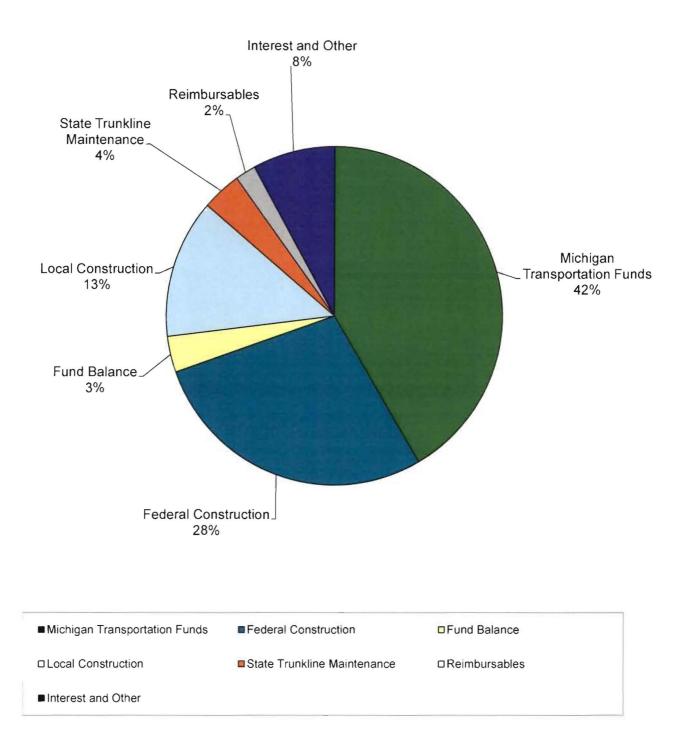
Construction Program with Financing	38 - 53
-------------------------------------	---------







# 2020/2021 Budgeted Revenues by Category

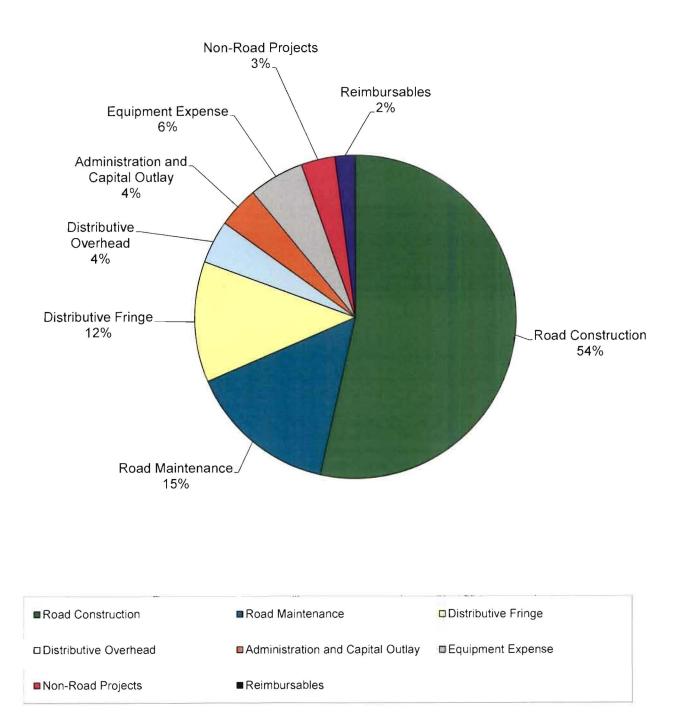








## 2020/2021 Budgeted Expenditures by Category









#### GENERAL APPROPRIATIONS ACT

BE IT RESOLVED, that revenues for the fiscal year commencing October 1, 2020 and ending September 30, 2021 are hereby appropriated by account consistent with the Uniform Chart of Accounts prescribed by the Department of Treasury, as follows:

Account No.	Description	2018/2019 Actual	2019/2020 Original Budget	2020/2021 Original Budget
490.000	Permit Fees	\$665,201	\$477,500	\$521,000
491.000	Tap-in Fees	1,500	1,200	1,200
493.000	Cab Card Fees	71,100	60,000	60,000
494.000	Review for Site Plan Fee	32,000	20,000	20,000
510.000	Grants	7,828,553	4,244,298	2,426,235
511.000	Federal Construction Projects	15,801,719	35,954,658	45,444,465
546.000	Michigan Transportation Fund	64,045,435	71,065,000	73,187,772
546.000	Build Michigan Fund	1,569,328	1,531,000	1,572,228
547.000	Local Bridge Fund	1,812,559	2,969,700	2,495,300
583.001	Cities	7,308,826	6,863,883	9,878,775
583.004	Townships	9,003,951	14,716,342	13,949,543
608.000	Subdivision Inspection	312,862	250,000	250,000
609.000	Driveway Installation Fees	16,823	15,000	15,000
610.000	Sundry Accounts Receivable	1,858,849	2,117,500	2,117,500
627.000	State Trunkline Maintenance	5,734,469	5,494,241	6,810,104
628.000	State Non-Maintenance	745,253	512,525	600,000
665.000	Interest Earned	2,311,362	1,118,283	1,115,017
669.000	Equipment Rental Credits	8,238,415	7,531,842	7,921,083
673.000	Sales of Property and Equipment	302,229	171,000	171,000
685.000	Accident Recovery	15,127	100,000	100,000
690.000	Depreciation Credits	4,061,709	4,603,970	4,962,110
	Miscellaneous Revenue	8,641	1,850	1,200
TOTAL REVEN	NUES - COUNTY ROAD FUND	\$131,745,908	\$159,819,792	\$173,619,532





Macomb County Department of Roads October 1, 2020 thru September 30, 2021



#### **GENERAL APPROPRIATIONS ACT**

AND, BE IT FURTHER RESOLVED, that expenditures for the fiscal year commencing October 1, 2020 and ending September 30, 2021 are hereby appropriated on an activity basis consistent with the Uniform Chart of Accounts prescribed by the Department of Treasury, as follows:

Activity No.	Description	2018/2019 Actual	2019/2020 Original Budget	2020/2021 Original Budget
451	Primary Road Construction	\$880,590	\$5,272,623	\$9,833,772
459	Primary Road Heavy Maintenance	38,798,268	65,107,956	67,715,950
460	Primary Bridge Heavy Maintenance	3,071,039	3,327,350	4,646,250
467	Primary Road Maintenance	11,379,139	14,573,000	14,480,000
481	Local Road Construction	11,113	2,080,090	3,244,043
489	Local Road Heavy Maintenance	9,103,127	13,568,933	9,564,107
490	Local Bridge Heavy Maintenance	72,397	1,372,418	1,095,000
494	Local Drain Assessment	96,544	90,000	150,000
497	Local Road Maintenance	7,285,195	8,179,000	8,497,000
505	Sundry Accounts Receivable	1,456,359	2,412,870	2,546,150
507	Subdivision Inspection	121,472	182,000	182,000
508	Permit Inspection	257,471	325,000	325,000
510	Direct Equipment	4,794,991	5,829,325	6,024,276
511	Indirect Equipment	1,896,272	2,573,000	2,720,750
512	Operating Equipment	821,791	1,245,000	1,245,000
513	Fringe Benefits	18,456,263	21,199,354	21,662,584
514	Distributive	5,365,282	6,645,863	7,692,123
515	Administration	(168,683)	532,606	597,596
516	Engineering	713,468	1,305,000	1,198,252
517	State Trunkline Maintenance	3,262,819	3,438,241	4,020,104
518	State Non-Maintenance	425,565	512,525	614,076
521	Non-Road Projects	268,986	2,870,862	6,156,362
901	Capital Outlay	7,937,414	7,625,822	5,581,630
906	Bond and Note Payments	17,923	16,783	13,517
TOTAL EXPEN	NDITURES -			
С	COUNTY ROAD FUND	\$116,324,804	\$170,285,620	\$179,805,541
BUDGETED N	ET REVENUES (EXPENDITURES)	\$15,421,104	(\$10,465,828)	(\$6,186,009)
	ED AVAILABLE FUND BALANCE PR YEARS - PROJECTED			87,075,998
PROJECTED F	UND BALANCE AT END OF BUDGET YF	EAR		\$80,889,988







#### GENERAL APPROPRIATIONS ACT

Activity No.	Description	2018/2019 Actual	2019/2020 Original Budget	2020/2021 Original Budget
677	General Liability Fund	234,360	250,000	250,000
TOTAL EXPEN G	DITURES - ENERAL LIABILITY FUND	234,360	250,000	250,000
665.000 699.000	Interest Earned Transfer-In Control	160,153	100,000	100,000
total reven G	IUES - ENERAL LIABILITY FUND	160,153	100,000	100,000







### FISCAL YEAR 2020 - 2021 STATISTICS

#### I - ROAD MILES

County-Wide Primary Mileage	432.19	miles
County-Wide Local Mileage	1,286.05	miles
State Trunkline Actual C/L Mileage	210.11	miles

#### II - FEDERAL AID MILES

Federal Aid Urban Primary Mileage	356.70	miles
Federal Aid Urban Local Mileage	1,077.66	miles

#### III - LANE MILES

State Trunkline Lane Miles Maintained by MCDOR	803.59	miles
--	--------	-------

#### NUMBER OF STRUCTURES MAINTAINED by MACOMB COUNTY DEPARTMENT OF ROADS

Bridges	224	bridges
County Primary System	101	structures
County Local System	123	structures
Bridges Closed to Traffic	2	
Bridges Posted	24	

#### NUMBER OF DRAINAGE STRUCTURES 20' - 0" or LESS

Drainage Structures - Total	539
Drainage Structures Closed to Traffic	0
Drainage Structures Posted	0

#### EXTERNAL FORMULA DISTRIBUTION, ACT 51, P.A. 1951 AS AMENDED

Michigan Department of Transportation	39.10%
Counties	39.10%
Cities	21.80%



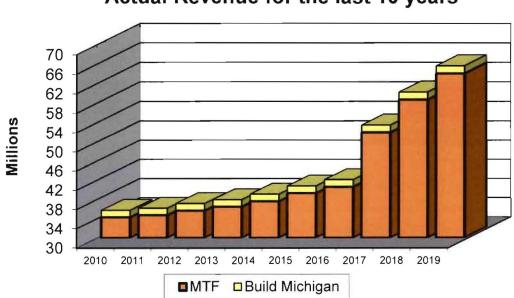




# MICHIGAN TRANSPORTATION FUNDS

Fiscal Year 2020/2021 Budget

	Gas & Weight Funds	Build Michigan Funds
October	\$6,192,000	\$116,000
November	5,317,000	116,000
December	4,233,000	116,000
January	6,968,000	116,000
February	6,577,000	116,000
March	6,837,000	116,000
April	5,812,000	116,000
May	6,547,000	116,000
June	6,184,000	116,000
July	5,670,000	116,000
August	6,242,000	116,000
September	6,628,000	267,000
Engineering	10,000	0
	\$73,217,000	\$1,543,000



### Actual Revenue for the last 10 years







#### SUMMARY

#### CAPITALIZED EQUIPMENT:

901	976.000	Numbered Equipment - Unlicensed	\$1,671,400
901	977.000	Shop Equipment	103,000
901	980.002	Computer Hardware	20,000
901	980.003	Computer Software	72,000
901	981.000	Numbered Equipment - Licensed	2,997,730
TOTAL CAPITALIZED EQUIPMENT			\$4,864,130

#### NON-CAPITALIZED EQUIPMENT:

728.010	Office Machines	\$1,500
728.050	Computet Equipment	47,540
728.060	Computer Software	5,000
728.090	Shop Equipment	1,300
729.000	Engineering Supplies	6,700
780.000	Mechanic Tools	11,500
931.xxx	Building Repair/Maint-Service Cntrs	15,720
807.000	Computer Service Contracts	23,219
TOTAL NON-CAPITAL	112,479	

#### CAPITAL PROJECTS:

901	974.054	Land Improvements - Shelby	\$10,000
901	974.090	Land Improvements - Admin Bldg.	5,000
901	975.016	Buildings - Salt Storage Washington	40,000
901	975.022	Buildings - New Haven	20,000
901	975.041	Buildings - Shelby Salt Dome	80,000
901	975.042	Buildings - Shelby Service Center	10,000
901	975.050	Bldg. Improvements - Washington	35,000
901	975.051	Bldg. Improvements-Warren Dome	20,000
901	975.052	Bldg. Improvements - New Haven	50,000
901	975.053	Bldg. Improvements - Clinton	140,000
901	975.054	Bldg. Improvements - Shelby	10,000
901	975.xxx	Capital Improvements-Service Cntrs	100,000
901	975.057	Bldg. Improvements - Rasch Bldg.	37,000
901	975.072	Bldg. Improve New Haven Dome	20,000
901	975.074	Bldg. Improve Shelby Salt Dome	60,000
901	975.091	Bldg. Improvements - Admin. Bldg.	5,500
901	979.054	Yard & Storage - Shelby	10,000
901	979.055	Yard & Storage-Vehicle Maintenance	65,000
TOTAL CA	PITAL PRO	JECTS	\$717,500
		_	

#### TOTAL EQUIPMENT and CAPITAL PROJECTS

\$5,694,109







Account

			Trade-In	Cost	Number
		(02) FINANCE AND M.I.S.			
	1	Scanner		\$880	728.050
	29	Desktops for Replacement		19,300	728.050
	10	Laptops for Replacement		8,360	728.050
	5	CAD Workstations		16,000	728.050
		Technology Contingency		20,000	980.002
		Storage Maintenance		8,219	807.000
		Precision Computer Solutions - Capitalized		65,000	980.003
		Precision Computer Solutions - Expensed		15,000	807.000
		Precision Upgrades for Permit Department		7,000	980.003
		Miscellaneous Desktop Software (Adobe, Visio, Etc.)		5,000	728.060
				\$164,759	
		(04) ADMINISTRATION			
	1	Ford Explorer	112417	\$33,700	981.000
	1	Simpson Gas Power Washer P53228 or MSH3125		500	976.000
	1	Snowex SD-95 Drop Spreader Hand Truck/Dolly		500	931.090
	1	Fellowes Powershred 225Ci Shredder	000000	220	931.090
	1	renowes rowershied 225CI Shiedder	000298	1,500	728.010
				\$36,420	
		(11) WASHINGTON TOWNSHIP SERVICE CENTER			
~	1	Tandem Axle Dump Body (carry over)	171010	\$60,650	981.000
		Wing Plow for above		15,000	976.000
		Underbody Blade for above		9,500	976.000
		Rex Roth for above		13,500	976.000
		Sander/Auger for above		4,200	976.000
~		Road Temp Sensor for above		900	976.000
	1	F-650 Patch Truck (carry over)	151704	87,910	981.000
~		Front Plow for above		8,000	976.000
	1	Semi Truck with 5th Wheel (carry over)	171405	36,900	981.000
		UB Blade for above		9,500	976.000
		Hydraulic Winch for above Ground Temp Sensor for above		22,000	976.000
		Ground Temp Sensor for above		900	976.000







	(11) WASHINGTON TOWNSHIP SERVICE CENTER - (continued)	Trade-In	Cost	Account Number
1	Tandem Axle Dump Body	171509	181,980	981.000
	Wing Plow for above		15,000	976.000
	Underbody Blade for above		9,500	976.000
	Salt Spreader for above		4,500	976.000
	Rex Roth for above		13,500	976.000
	Road Temp Sensor for above		900	976.000
1	F-150 4x4 Pickup	123915	28,000	981.000
1	V-Bottom, 24 Yard Trailer	627904	120,000	981.000
1	Asphalt Roller	6516	42,000	976.000
1	Tilt Trailer for above	6284	11,000	981.000
1	Brine Pump (for large storage tank)	6991	5,000	931.051
1	Brine Pump (for boost storage tank)		5,000	931.051
2	Tailgate Mounted Message Arrowboards		18,000	976.000
1	Tire Mounting Machine		10,000	977.000
1	Portable Pressure Washer		1,300	728.090
1	6" Water Pump w/intake & 300' of Outlet Hose		36,000	976.000
		_	\$770,640	

#### (12) NEW HAVEN SERVICE CENTER

~	1	Tandem Axle RDS Conveyor Body (carry over)	171808	\$35,900	981.000
		Wing Plow for above		15,000	976.000
		UB Blade for above		9,500	976.000
		Salt Spreader for above		4,500	976.000
		Rex Roth for above		13,500	976.000
		RDS for above		34,000	976.000
		Pre-Wet System for above		4,500	976.000
		Road Temp Sensor for above		900	976.000
~	1	Power Washer for Parking Garage (carry over)		18,000	977.000
	1	John Deere 6WD Grader 672G	621210	309,000	981.000
	2	6" Water Pumps w/intake & 300' of Outlet Hose		72,000	976.000
	1	Solar Powered Trailer Mounted Arrowboard	TBD	8,000	981.000
	1	Start All for Mechanics Truck	6773	10,000	976.000
	1	Portable Hoist		6,000	977.000
	1	Tire Mounting Machine		10,000	977.000
				\$550,800	







			Trade-In	Cost	Account Number
		(13) CLINTON TOWNSHIP SERVICE CENTER			
~	1	Tandem Axle RDS Conveyor Body (carry over)	170905	\$35,900	981.000
		Wing Plow for above		15,000	976.000
		UB Blade for above		9,500	976.000
		Salt Spreader for above		4,500	976.000
		Rex Roth for above		13,500	976.000
		RDS for above		34,000	976.000
		Pre-Wet System for above		4,500	976.000
~		Road Temp Sensor for above		900	976.000
	1	Tandem Axle RDS Conveyor Body (carry over)	174006	35,900	981.000
		Wing Plow for above		15,000	976.000
		UB Blade for above		9,500	976.000
		Salt Spreader for above Rex Roth for above		4,500	976.000
		RDS for above		13,500	976.000
		Pre-Wet System for above		34,000	976.000
		Road Temp Sensor for above		4,500	976.000
~	1	Single Axle Dump Body (carry over)	1500	900	976.000
	I.	Wing Plow for above	1508	32,550	981.000
		Underbody Blade for above		15,000	976.000
		Rex Roth for above		9,500	976.000
		Sander/Auger for above		13,500	976.000
		Road Temp Sensor for above		4,200	976.000
~	1	Single Axle Dump Body (carry over)	153404	900	976.000 981.000
		Wing Plow for above	133404	32,550 15,000	976.000
		Underbody Blade for above		9,500	976.000
		Rex Roth for above		13,500	976.000
		Sander/Auger for above		4,200	976.000
		Road Temp Sensor for above		900	976.000
~	1	F-650 Patch Truck (carry over)	150308	87,910	981.000
		Front Plow for above		8,000	976.000
~	1	F-650 Stake Truck with 12' Bed (carry over)	1013	65,694	981.000
	1	Tandem Axle RDS Conveyor Body	170806	159,380	981.000
		Wing Plow for above		15,000	976.000
		Underbody Blade for above		9,500	976.000
		Salt Spreader for above		4,500	976.000
		Rex Roth for above		13,500	976.000
		RDS for above		34,000	976.000
		Pre-Wet System for above		4,500	976.000
		Road Temp Sensor for above		900	976.000







		Trade-In	Cost	Account Number
	(13) CLINTON TOWNSHIP SERVICE CENTER - (continued)			
1	Tandem Axle Dump Body	178305	\$181,980	981.000
	Wing Plow for above		15,000	976.000
	Underbody Blade for above		9,500	976.000
	Salt Spreader for above		4,500	976.000
	Rex Roth for above		13,500	976.000
	Road Temp Sensor for above		900	976.000
1	John Deere Skid Steer 330G Skidsteer w/Bucket & Forks	6517	54,000	981.000
	30" Concrete Planer/Pavement Grinder	4611	21,000	976.000
	Stump Grinder	4610	18,500	976.000
	Hydraulic Hammer HH80	461205	13,000	976.000
1	Felling T-20 Drop Deck Trailer for above	6223	13,000	981.000
1	Elgin Eagle Dual Street Sweeper	160003	280,000	981.000
1	F-150 4x4 Pickup Truck	121411	28,000	981.000
1	New Holland T5 Tractor	6324	78,000	981.000
	Mid Mount Flail for above	6328	19,000	976.000
	Rear Mount Flail for above	6336	19,000	976.000
1	Brine Maker		70,000	976.000
2	Solar Powered Trailer Mounted Arrowboards	TBD	16,000	981.000
			\$1,644,664	

#### (14) SHELBY TOWNSHIP SERVICE CENTER

~	1	Tandem Axle Dump Body (carry over)	172008	\$60,650	981.000
		Wing Plow for above		15,000	976.000
		Underbody Blade for above		9,500	976.000
		Rex Roth for above		13,500	976.000
		Sander/Auger for above		4,200	976.000
		Road Temp Sensor for above		900	976.000
~	1	Tandem Axle Dump Body (carry over)	178808	60,650	981.000
		Wing Plow for above		15,000	976.000
		Underbody Blade for above		9,500	976.000
		Rex Roth for above		13,500	976.000
		Sander/Auger for above		4,200	976.000
		Road Temp Sensor for above		900	976.000
~	1	F450 with 10' Stake Body (carry over)	1014	47,041	981.000
		Air/ARC	6709	20,000	976.000
		Crane	6814	15,000	976.000
~	1	Single Axle Dump Body (carry over)	1515	111,105	981.000
		Wing Plow for above		15,000	976.000
		UB Blade for above		9,500	976.000
		Sander/Auger for above		4,200	976.000
		Rex Roth for above		13,500	976.000
		RDS for above		34,000	976.000
		Road Temp Sensor for above		900	976.000







	(14) SHELBY TOWNSHIP SERVICE CENTER - (continued)	Trade-In	Cost	Account Number
1	Tandem Axle RDS Conveyor Body	1747	\$159,380	981.000
	Wing Plow for above		15,000	976.000
	UB Blade for above		9,500	976.000
	Salt Spreader for above		4,500	976.000
	Rex Roth for above		13,500	976.000
	RDS for above		34,000	976.000
	Pre-Wet System for above		4,500	976.000
	Road Temp Sensor for above		900	976.000
1	Single Axle RDS Body	154606	127,000	981.000
	RDS for above		34,000	976.000
	Underbody Blade for above		9,500	976.000
	Rex Roth for above		13,500	976.000
	Sander/Auger for above		\$4,200	976.000
	Road Temp Sensor for above		900	976.000
1	Front Swing Plow for above	454606	20,000	976.000
1	F-150 4x4 Pickup	121911	28,000	981.000
1	F-150 4x4 Pickup	121811	28,000	981.000
l	F-150 4x4 Pickup	127015	28,000	981.000
1	Forklift 5,000 lb. Capacity	6599	40,000	976.000
l	Power Wash, 15800 Industrial Grade		18,000	977.000
1	5,000 Gallon Double Wall Storage Tank		10,000	979.054
1	Crack Seal Unit & Trailer	656604	70,000	981.000
1	Asphalt Roller	6516	42,000	976.000
1	Tilt Trailer for above	6284	11,000	981.000
1	Tailgate Mounted Message Arrowboard		9,000	976.000
		_	\$1,212,126	

(15) VEHICLE MAINTENANCE		
Shop Tools	\$11,500	780.000
Ford F-150 4x4	28,000	981.000
Hydmech S-20 Band Saw	16,000	977.000
R-134 Robinair A/C Machine	5,000	977.000
Generator for New Building	150,000	976.000
	\$210,500	







	(18) RIGHT OF WAY	Trade-In	Cost	Account Number
1	HP Color Laserjet M750 Printer (or similar model)		\$3,000	728.050
1	<i>(21) TRAFFIC</i> Sedan	111209	\$20,000 \$20,000	981.000
1	(22) ELECTRICAL F-550 Cab & Chassis, Service Body, Diesel 29 Foot Duralift Boom w/Single Person Bucket for above 3000 Watt Power Inverter to Replace Generator for above Message Arrowboards to Replace Existing on Backup Trucks	100912 180912 676412 625715/624915	\$121,000 55,000 9,000 18,000 \$203,000	981.000 976.000 976.000 976.000
1 2 2 1	<i>(23) SIGN</i> F-250 Ford Regular Cab, 4x4, 8' Bed w/Tonneau Cover, Lockable Vehicle Mounted Message Boards for Stake Trucks (102118 & 103513) Truck Mounted Message Boards for Dump Trucks (151115 & 151917) Rhino PD-140 Guardrail Post Driver 4" x 6"	122816 638903/639111	\$28,000 12,000 18,000 5,000 \$63,000	981.000 976.000 976.000 976.000
1 1 1	<i>(24) ENGINEERING</i> Concrete Beam Tester and Molds Sieves, 12" Diameter, Complete Set Concrete Pressure Meter and Case Pick Up Truck 4x4 with Light Bar and Tool Box	122611	\$3,600 1,800 1,300 <u>28,000</u> \$34,700	729.000 729.000 729.000 981.000







(31) PURCHASING	Trade-In	Cost	Account Number	
Emergency Fund		\$40,000 \$40,000	976/977	
<i>(32) PERMITS &amp; LOCAL ROADS</i> 1 F-150 Pick-up Truck 4X4	120715	\$28,000 \$28,000	981.000	

~	TOTAL CARRY-OVERS FROM 2019/2020 BUDGET TOTAL NEW REQUESTS FOR 2020/2021 BUDGET	\$1,897,670 
	TOTAL FIXED ASSETS	\$4,981,609







		Trade-In	Cost	Account Number
	CAPITAL PROJECTS			
~	Paint Salt Shed - Exterior Walls at Washington Service Center		\$30,000	975.050
~	Overhead Door for Mound Salt Barn		20,000	975.051
~	Repair & Paint Salt Dome at Shelby Service Center		60,000	975.074
~	Replace Gate Openers - Front & Middle Gates with Key Pad - Shelby SC		10,000	974.054
~	Paint Mechanics & Welding Area Interior - New Haven SC		50,000	975.052
~	LED Lighting Upgrade at Washington Service Center		5,000	975.050
~	Pole Barn Garage Doors at 23000 Rasch St		12,000	975.057
	Parking Lot Repairs - Admin Building		\$5,000	974.090
	LED Lighting Upgrade for Both Sheds at Purchasing Department		5,000	975.053
	Repair Masonry & Paint Exterior Building at 23000 Rasch Street		25,000	975.057
	Repair/Replace Roof on Salt Barn at Washington Service Center		40,000	975.016
	Replace Rear Bldg. Entry Door West of Wash Bay & Door to		5,000	931.053
	Men's Bathroom at Clinton Township Service Center			
	Roof Repair Over Electrical Room at Clinton Township Service Center		10,000	975.053
	Metal Roof & Gutter Repairs on Parking & Mechanic Garage at Shelby SC		10,000	975.054
	Steel Entry Doors North & South Side of Mechanics Garage Shelby SC		10,000	975.042
	Asphalt Pad for New Salt Dome at Shelby Service Center		80,000	975.041
	Overhead Garage Doors for Main Parking Garage at New Haven SC		20,000	975.022
	Repair Roof on Salt Barn at New Haven Service Center		20,000	975.072
	Shed at Admin Building		5,500	975.091
	Upgrade Fuel System to Wireless Communication for Admin & Service Ctrs		65,000	979.055
	Old Vehicle Maintenance Department Underground Clean Up		125,000	975.053
	Capital Improvements for all Service Centers		100,000	975.XXX
			\$712,500	

TOTAL FIXED ASSETS AND CAPITAL PROJECTS FOR 2020/2021

\$5,694,109







### MEMBERSHIPS and CONFERENCES FISCAL YEAR 2020/2021

### SUMMARY

	Memberships	Conferences
FINANCE & I.T.	\$930	\$20,360
HUMAN RESOURCES	209	500
ADMINISTRATION	2,360	3,525
WASHINGTON TOWNSHIP SERVICE CENTER	225	0
NEW HAVEN SERVICE CENTER	225	0
CLINTON TOWNSHIP SERVICE CENTER	225	0
SHELBY TOWNSHIP SERVICE CENTER	225	0
VEHICLE MAINTENANCE	225	0
SUPERINTENDENT'S OFFICE	225	0
RIGHT OF WAY	500	5,280
TRAFFIC	1,985	13,650
ELECTRICAL	800	5,800
SIGN	100	4,000
ENGINEERING	975	20,950
STOCKROOM	500	2,200
PERMITS	3,780	3,500
AGENCY	80,200	0
GRAND TOTAL	\$93,689	\$79,765







	Employee	Membership	Conference	Location
(02) FINANCE & I.T.				
Government Finance Officers Association	M. Mykytiak/M. Schenden	\$550	\$O	
Michigan Government Finance Officers Association	M. Mykytiak/M. Schenden	350	500	
County Road Association of Michigan Conferences	M. Mykytiak/M. Schenden	0	600	TBD
Southern Michigan Road Comm. Finance Association	M. Mykytiak	30	60	Various
Continuing Education	Finance Staff	0	500	
End User Desktop Training	MCDR Computer Users	0	2,500	
CAD/GIS Training	CAD/GIS Users	0	6,000	
Technical Training	MCDR IT Staff	0	10,000	
Precision Users Self Help Meetings	Precision Users	0	200	Various
		\$930	\$20,360	
MCDR Computer Users				

#### (03) HUMAN RESOURCES

Society for Human Resource Management	S. Ling	\$209	\$0
Labor/Arbitration Conference	S. Ling	0	500
		\$209	\$500

#### (04) ADMINISTRATION

APA - American Planning Association	J. Crumm	\$370	\$0	
APA - Michigan Chapter	J. Crumm	125	0	
American Institute of Certified Planners	J. Crumm	240	0	
APA Michigan Conference	J. Crumm	0	975	TBD
ASCE	B. Santo	325	0	
NSPE	B. Santo	350	0	
NAFA (Fleet Management Association)	T. Goike	500	600	
Public Relations Society of America	E. Dimoff	375	1,150	
MPPOA	T. Goike	75	0	
Continuing Education	Administration Employees	0	800	
	=	\$2,360	\$3,525	







	Employee	<u>Membership</u>	<u>Conference</u>	<u>Location</u>
(11) WASHINGTON TOWNSHIP SERVICE CENTER APWA - Membership	]. Graber	\$225 \$225	\$0 \$0	
<i>(12) NEW HAVEN SERVICE CENTER</i> APWA - Membership	K. Paige	\$225 \$225	\$0 \$0	
<i>(13) CLINTON TOWNSHIP SERVICE CENTER</i> APWA - Membership	S. Baurhenn	\$225 \$225	\$0 \$0	
<i>(14) SHELBY TOWNSHIP SERVICE CENTER</i> APWA - Membership	D. DiCicco	\$225 \$225	\$0 \$0	
(15) VEHICLE MAINTENANCE APWA - Membership	G. Zukowski	\$225 \$225	\$0 \$0	
(16) SUPERINTENDENT'S OFFICE APWA - Membership	L. Ciavatta	\$225 \$225	\$0 \$0	







	<u>Employee</u>	<u>Membership</u>	<u>Conference</u>	Location
(18) RIGHT OF WAY				
Broker Continuing Education	ROW Personnel	\$O	\$80	
Broker License Renewal	ROW Personnel	\$200	\$0	
IRWA - Membership	ROW Personnel	300	0	
IRWA - General Meetings	ROW Personnel	0	300	
IRWA - Fall Seminar	ROW Personnel	0	800	TBD
IRWA - Miscellaneous Classes	ROW Personnel	0	1,100	
Miscellaneous Classes	ROW Personnel	0	3,000	
		\$500	\$5,280	

#### (21) TRAFFIC

American Society of Civil Engineers	A. Merchant	\$275	\$O	
ITE - Institute of Transportation Engineers	Traffic Employees	1,250	3,900	TBD
Traffic Safety Summit	Traffic Employees	0	1,800	East Lansing
Intelligent Transportation Society of Michigan	Traffic Employees	0	2,500	TBD
Electrical License Renewal	Webb/Ferrell/Foate	200	0	
Traffic Webinars	Traffic Employees	0	500	
PE License Renewal	Bartus/Westrick	160	0	
NEC Code Update Class	Webb/Ferrell/Foate	0	750	
Electrical Training Classes	Ferrell/Foate	0	1,000	
IMSA - International Municipal Signal Association	Traffic Employees	100	3,200	TBD
		\$1,985	\$13,650	

#### (22) ELECTRICAL

IMSA - International Municipal Signal Association	Electrical Employees	\$300	\$3,000
NEC Code Update Class	Electrical Employees	0	2,500
Traffic Safety Summir	Electrical Employees	0	300
Electrical License Renewal	Electrical Employees	500	0
		\$800	\$5,800







	Employee	<u>Membership</u>	Conference	<u>Location</u>
<i>(23) SIGN DEPARTMENT</i> IMSA - International Municipal Signal Association	Sign Employees	\$100 \$100	\$4,000 \$4,000	
(24) ENGINEERING				
Contract Management Conference	K. Stefanski	\$O	\$300	
CRA Conferences	W. Schell	0	1,300	
Michigan Concrete Association - Level I	Holmberg, Rohrbeck, Vacant EA2	0	3,150	Lansing
ACI Concrete Strength Testing	Schrade, Rohrbeck, Pilgrim, Malburg, Vacant EA2	0	3,250	
Hot Mix Asphalt - Paving Operations	Schrade, Rohrbeck, Vacant EA2	0	4,050	Big Rapids
Density Control Technology	Schrade, Moceri, Vacant EA2	0	3,900	Big Rapids
Michigan Bridge Conference	Wanagat, Blanchard, Newton, Schell	0	1,200	Ypsilanti
Michigan Society of Professional Surveyors	Chechack/Matz	275	1,100	TBD
Professional Engineer License Renewal	Armbruster, Blanchard, Newton, Pawloski	400	0	
American Society of Civil Engineers	J. Armbruster	300	0	
County Engineers Workshop	W. Schell	0	1,200	TBD
Continuing Education	Engineers	0	1,500	
		\$975	\$20,950	







	Employee	Membership	Conference	Location
(31) PURCHASING/STOCKROOM				
Michigan Public Purchasing Officers Association	Strizic/Giedrocz	\$500	\$1,100	Various
National Institute of Governmental Purchasing Training	Purchasing Staff	0	650	
MPPOA	Purchasing Staff	0	450	Various
		\$500	\$2,200	
(32) PERMITS				
Michigan Concrete Association - Level 1	Vacant EA1	\$0	\$1,500	
Michigan Density Control Certification	Vacant EA1	\$0	\$1,500	
PUSH Meetings (Precision Training)	L. Smith/N. Staelgraeve	0	500	
Michigan Concrete Association	Bush, Harlow, Devos, Tersigni, Hofman	2,875	0	
Society of Detroit Engineers	S. Kahlon	150	0	
American Society of Civil Engineers	S. Kahlon	325	0	
National Society of Professional Engineers	S. Kahlon	350	0	
Department of Licensing and Regulatory Affairs	S. Kahlon	80	0	
		\$3,780	\$3,500	
AGENCY				
Weighmaster		\$20,000	\$O	
Miss Dig Fee		8,000	0	
County Road Association of Michigan		50,000	0	

	\$80,200	\$0
Intelligent Transportation Society of Michigan	400	0
Ml Deal	700	0
OPIS	600	0
National Institute of Governmental Purchasing	500	0
County Road Association of Michigan	50,000	0

<b>TOTALS</b> \$93,689 \$79,765			
	TOTALS	\$93,689	\$79,765







Service or Item Requested	Amount Requested	Total
(02) FINANCE & IT		
Audit Fee	\$30,000	
Checks, Forms, Folders, Envelopes, Binders, Labels etc.	5,000	
Actuarial Fee - OPEB	27,000	
Actuarial Fee - GASB 74/75	10,000	
Actuarial Fee - PA 202 Reporting	3,000	
Miscellaneous - Maintenance	5,000	
Maintenance - Cisco Hardware	5,000	
Maintenance - General PC & Peripherals	25,000	
Maintenance - Formax Folder / Sealer Machine	900	
Service - Bentley Software Support (Engineering)	37,000	
Service - AT&T Internet Service Provider (ISP)	4,500	
Service - AT&T ASE Fiber Network	31,000	
Service - DocuSphere Content Manager Software Support	5,000	
Service - Fuel Master Fuel System Support	2,300	
Service - GIS Data Editing and Creation – North Arrow Inc.	5,200	
Service - County Charge-Backs for IT Services	50,000	
(Continued)		







Service or Item Requested	Amount Requested	Total
(02) FINANCE & IT - (Concluded)		
Service - Office 365 GCC E3 - (194 licenses)	38,460	
Service - Windows 10 - (194 licenses)	7,116	
Service - Windows Server User CAL - (194 licenses)	2,842	
Service - Msft SQL Standard Core MCDRSQL1 - (1 license)	581	
Service - Msft Sql Standard Core Centracs - (4 licenses)	12,865	
Service - Msft Exchange Server Enterprise - (4 licenses)	2,622	
Service - CrowdStrike Anit-Virus (198 licenses)	2,000	
Service - Infrastructure Consumption	16,000	
(03) HUMAN RESOURCES		\$328,38
CDL Reimbursement	\$2,500	
Mileage Reimbursement	300	
Training	5,000	
Surveillance	5,000	
Arbitration Fees	10,000	
Independent Medical Exams	8,000	
Legal Fees	75,000	
Random Drug Testing	15,000	
Pre-employment Physicals	5,000	
		\$125,80







Service or Item Requested	Amount Requested	Total
(04) ADMINISTRATION		
Admin Building Cleaning (Janitorial, Carpet, Window, etc.)	\$4,000	
Lobbyist	20,000	
Accurate Alarm (Nightwatch)	18,000	
Radio User Fees - 800Mzh	20,000	
Audio Sentry Alarm	3,800	
117 Building Maintenance	30,000	
DPW Projects	150,000	
Asset Management Program (HNTB Consultant)	1,000,000	
Legal Matters/Settlements/Deductibles/Moving Road Claims	120,000	
Postage/Meter	20,000	
Phragmites Management	35,000	
Michigan Natural Features Inventory Access (for studies and SHPO access to Michigan Historical information)	500	
Consulting Services (Master Plan, Asset Mgmt., Safety)	50,000	
Landscaping - Administration Building	2,000	
MDEQ UST Registrations	1,500	
MDEQ Testing - SC3 Open Spill Case	50,000	
MDEQ Annual & Quarterly Testing/Repairs for UST/Fuel Sys	25,000	
Maps	10,000	
		\$1,559,80







Service or Item Requested	Amount Requested	Total
(11) WASHINGTON SERVICE CENTER		
Office Furniture - Desks	\$5,000	
		\$5,000
(12) NEW HAVEN SERVICE CENTER		
Office Chairs - High Back	\$1,500	
		\$1,500
		\$1,500
(14) SHELBY SERVICE CENTER		
Office Chair	\$350	
Two Drum Platform Modular Spill Containment,		
Platform with Grating	240	
Single Drum Module Spill Platform with Grating	70	
		\$660







Service or Item Requested	Amount Requested	Total
(15) VEHICLE MAINTENANCE		
All Data Online Repair Manuals - All Service Centers	\$3,000	
Noregon System JPRO - Annual	9,000	
Allison DOC Premium - Annual	7,500	
Sandblast and Paint Trucks & Equipment	15,000	
Contract out Major Repairs on Equipment	100,000	
Undercoat New Equipment	5,000	
Motorola Radio Maintenance	20,000	
Bosch Evolve Subscription	900	
		\$160,400







Service or Item Requested	Amount Requested	Total
(16) SUPERINTENDENTS OFFICE		
Emergency Road Repairs	\$130,000	
EGLE Compliance Fees at MCDOR Facilities	75,000	
MIOSHA Inspection & Certification at MCDOR Facilities	75,000	
Deicing Chemicals for Winter Maintenance	50,000	
Landfill Fees	85,000	
Software Maintenance Upgrades & Equipment for GPS Systems	75,000	
Safety and Training	25,000	
Snow/Patching/Mowing Contracts-Municipalities & Contractors		
Contracts Mowing - Primary	170,000	
Contracts Snow - Primary	34,500	
Contracts Sweeping - Primary	14,000	
DPW Patching - Primary	20,000	
DPW Patching - Local	25,000	
DPW Snow - Local	25,000	
Contractors Snow - Local	125,000	
Tree Removal Contract	120,000	
Contract Labor	3,000	
Utility Damage during Mowing Operations	15,000	
Phragmites Management	20,000	
Emergency Repairs at Service Centers	120,000	
MCDOR Drainage Easement, Seawall Repair	45,000	
		\$1,251,5







Service or Item Requested	Amount Requested	Total
(18) RIGHT OF WAY		
Land Access Subscription	\$1,700	
Contract Labor	75,000	
Condemnation Awards	400,000	
		\$476,700
(21) TRAFFIC		
Communication Pole Equipment Maintenance	\$30,000	
Controller Software Upgrades and Maintenance	60,000	
Field Network Architecture - VLAN (carry-over)	100,000	
Stockroom Material and Loaners for ITS Maintenance	50,000	
Connected Vehicle - Vehicle Units, OBU's (carry over)	150,000	
Office Chairs	750	
		\$390,750







Service or Item Requested	Amount Requested	Total
(22) ELECTRICAL		
Replace/Upgrades to Storm Water Pump Stations (6 locations)	\$500,000	
Emergency Repairs to Storm Water Pump Stations	30,000	
Replace PVC Pipe Heater/Bender, Large	1,100	
Replace PVC Pipe Heater/Bender, Small/Meduim	800	
Lowell 103TDE Double Ended Lineman's wrench	600	
Calibration of Testing Equipment	5,000	
Replace Shop Vacuum	100	
		\$537,600
(23) SIGN DEPARTMENT		
Rhino MP-3 Post Pullers (3)	\$3,000	
Phoenix 350 Temporary Sign Stands (8)	1,200	
Table Saw/Sander Dust Collector	2,000	
		\$6,200







Service or Item Requested	Amount Requested	Total
(24) ENGINEERING		
Subscriptions & Publications	\$800	
Cell Phone GPS (Survey Equipment)	1,000	
Miscellaneous Lab/Testing Equipment Service/Calibration	9,000	
GPS Firmware Maintenance	1,900	
NRC Nuclear License for Troxler Gauges	12,000	
Dosimeter Badge Service Contract	3,700	
Environmental Contracts	20,000	
Miscellaneous Geotechnical/Testing Services	20,000	
Construction Stakes	5,000	
Bridge and Road Design Contracts	50,000	
Miscellaneous GIS Consulting Services	5,000	
Miscellaneous CAD Consulting Services	5,000	
Certification GIS Consulting Services	5,000	
KIP Maintenance Contract	5,000	
Miscellaneous Lab Equipment	12,000	
Miscellaneous Survey Equipment	6,000	
Monument Boxes	3,000	
		\$164,400







Service or Item Requested	Amount Requested	Total
(31) PURCHASING/STOCKROOM		
Inventory Storage	\$1,000	
Emergency Fund - Non-Capital Equipment & Purchases	20,000	
Chairs	1,000	
		\$22,000
(32) PERMITS		
Laminator Machine Maintenance Contract	\$700	
Printing - Miscellaneous Forms, Permits, Daily Cards etc.	4,000	
		\$4,700

GRAND TOTAL \$5,035,396







### ROAD MAINTENANCE COSTS FISCAL YEAR 2020/2021

### SUMMARY

#### TOTAL FIELD BUDGET for:

	Primary Road	Local Road	State Trunkline	Totals
MAINTENANCE	\$7,622,000	\$7,424,000	\$3,164,104	\$18,210,104
TRAFFIC	2,288,000	748,000	546,000	3,582,000
SUPERVISION	625,000	325,000	310,000	1,260,000
TOTAL COUNTY	\$10,535,000	\$8,497,000	\$4,020,104	\$23,052,104
Total Fringe Benefits	3,300,000	2,500,000	1,450,000	7,250,000
SUBTOTAL	\$13,835,000	\$10,997,000	\$5,470,104	\$30,302,104
Total Overhead	2,490,300	1,979,460	1,340,000	5,809,760
GRAND TOTAL	\$16,325,300	\$12,976,460	\$6,810,104	\$36,111,864







### ROAD MAINTENANCE COSTS - FISCAL YEAR 2020/2021

	Activity Code & Description	Primary Road	Local Road	State Trunkline	Totals
M100	Blow-up Repair	0	0	0	0
M101	Joint & Crack Filling	160,000	140,000	5,000	305,000
M102	Replace Concrete Pavement	100,000	450,000	20,000	570,000
M103	6	1,600,000	650,000	0	2,250,000
M104	Hot Patching	225,000	150,000	25,000	400,000
M105	Sawing Pavement	10,000	20,000	3,000	33,000
M107	Grade Gravel Surface	60,000	900,000	0	960,000
M108	Patch Gravel Surface	80,000	1,400,000	0	1,480,000
M109	Surface Maintenance	10,000	75,000	0	85,000
M110	State Trunkline/Freeway Patching	0	0	632,254	632,254
109	SURFACE MAINTENANCE	\$2,245,000	\$3,785,000	\$685,254	\$6,715,254
M120	Dust Layer Surface	25,000	345,000	0	370,000
	CHLORIDE APPLICATION	\$25,000	\$345,000	\$0	\$370,000
M130	Blading Shoulders	300,000	25,000	50,000	375,000
M131	Berm Removal	40,000	40,000	50,000	130,000
M132	Patch Gravel Shoulder	150,000	20,000	50,000	220,000
119	SHOULDER MAINTENANCE	\$490,000	\$85,000	\$150,000	\$725,000
M140	Tree Removal	40,000	90,000	11,000	141,000
M141	Tree/Brush Trimming	70,000	100,000	11,000	181,000
M142		5,000	15,000	0	20,000
M143	Log Removal	1,000	5,000	0	6,000
M144	Tree Removal Contracts	40,000	80,000	0	120,000
121	TREES & SHRUBS	\$156,000	\$290,000	\$22,000	\$468,000
M150	Clean Catch Basins	50,000	25,000	2,500	77,500
M151	Repair Catch Basins	90,000	180,000	20,000	290,000
M152	Build Catch Basins	5,000	15,000	0	20,000
M153	Ditch Cleanout	90,000	350,000	5,000	445,000
M154	Powerflushing Culverts	40,000	140,000	10,000	190,000
M155		110,000	400,000	7,500	517,500
M156	Erosion Control	50,000	50,000	15,000	115,000
M157	Drainage Contracts	0	0	0	0
122	DRAINAGE STRUCTURES	\$435,000	\$1,160,000	\$60,000	\$1,655,000







# ROAD MAINTENANCE COSTS - FISCAL YEAR 2020/2021

		Primary	Local	State	
	Activity Code & Description	Road	Road	Trunkline	Totals
M160	Full Width Litter Pickup	0	0	75,000	75,000
	Patrol Litter Pickup	35,000	8,000	75,000	118,000
	Litter Hauling Contract	7,000	7,000	20,000	34,000
			,,,,,,,,,,,,,,,,,,,,,,,,,,,,,,,,,		
124	ROADSIDE CLEANUP	\$42,000	\$15,000	\$170,000	\$227,000
		210.000	175.000	26.000	511.000
	Swath Mowing	310,000	175,000	26,000	511,000
M171	Mowing Contracts	180,000	0	0	180,000
M172	Weedspray Contracts	0	0	0	0
126	GRASS AND WEED CONTROL	\$490,000	\$175,000	\$26,000	\$691,000
120	GRASS AND WEED CONTROL	\$490,000	\$175,000	\$20,000	\$091,000
M180	Approach Sweeping	3,000	5,000	10,000	18,000
M181	Curb Sweeping	400,000	100,000	15,000	515,000
M182	Freeway Sweeping	0	0	99,000	99,000
M183	Sweeping Contracts	15,000	0	0	15,000
M184	Sweeping Disposal	80,000	10,000	15,000	105,000
	· · ·				
132	SWEEPING AND FLUSHING	\$498,000	\$115,000	\$139,000	\$752,000
					100 I.S. 10 I.S.
M190	R.O.W. Fence Repair	10,000	0	27,000	37,000
137	R.O.W. FENCE REPAIR	\$10,000	\$0	\$27,000	\$37,000
10/		\$10,000	40	¢27,000	\$57,000
M200	Other Routine Maintenance	60,000	50,000	30,000	140,000
139	OTHER ROUTINE MAINTENANCE	\$60,000	\$50,000	\$30,000	\$140,000
		1 000 000	100.000	400.014	1 500 814
	Maintain Snow Route RT	1,000,000	100,000	490,814	1,590,814
	Maintain Snow Route OT	1,900,000	190,000	1,000,000	3,090,000
	Scrape/Salt Non-Route Road RT	20,000	750,000	0	770,000
	Scrape/Salt Non-Route Road OT	5,000	250,000	0	255,000
M214	Erect/Remove Snow Fence	50,000	1,000	0	51,000
	Winter Maintenance Contract	40,000	0	0 0	40,000
	Anti-Ice System	0	0		0 124,185
	Night Patrol	40,000	0	84,185 204,851	
IVI230	Other Winter Maintenance	5,000	2,000	204,031	211,851
141	SNOW AND ICE REMOVAL	\$3,060,000	\$1,293,000	\$1,779,850	\$6,132,850
		,,		, , , , , , , , , , , , , , , , , , , ,	







## ROAD MAINTENANCE COSTS - FISCAL YEAR 2020/2021

	Activity Code & Description	Primary Road	Local Road	State Trunkline	Totals
M240	Bridge Repair	10,000	10,000	0	20,000
151	STRUCTURE MAINTENANCE	\$10,000	\$10,000	\$0	\$20,000
M250	Structure Painting	1,000	1,000	0	2,000
152	STRUCTURE PAINTING	\$1,000	\$1,000	\$0	\$2,000
M280	Emergency Road Maintenance	100,000	100,000	75,000	275,000
190 EMERGENCY ROAD MAINTENANCE		\$100,000	\$100,000	\$75,000	\$275,000
TOTAL	FIELD BUDGET for MAINTENANCE	\$7,622,000	\$7,424,000	\$3,164,104	\$18,210,104
M500	Replace Steel Beam Guardrail RT	265,000	245,000	90,000	600,000
M501		12,000	12,000	5,000	29,000
M502	Replace Cable Barrier RT	0	0	5,000	5,000
M503	Replace Cable Barrier OT	0	0	3,000	3,000
130	GUARDRAIL AND POST	\$277,000	\$257,000	\$103,000	\$637,000
M542	Pumphouse Energy	6,000	0	0	6,000
153	PUMPHOUSE ENERGY	\$6,000	\$0	\$0	\$6,000
M510	Sign Maintenance RT	230,000	215,000	150,000	595,000
M511	Sign Maintenance OT	40,000	30,000	40,000	110,000
	Sign Shop Work RT	0	0	0	0
	Sign Shop Work OT	0	0	0	0
	Overhead Signs - Electrical	1,000	0	0	1,000
	Overhead Signs - Non Electrical	0	0	0	0
M516	Other Traffic Maintenance	220,000	0	60,000	280,000
160	TRAFFIC SIGNS	\$491,000	\$245,000	\$250,000	\$986,000







#### ROAD MAINTENANCE COSTS - FISCAL YEAR 2020/2021

		Primary	Local	State	<b>T</b> 1
	Activity Code & Description	Road	Road	Trunkline	Totals
M520	Relamp Electrical Device 3 Man	80,000	0	30,000	110,000
M521	Relamp Electrical Device 2 Man	30,000	0	10,000	40,000
M522	Signal Trouble Call RT	60,000	0	15,000	75,000
M523	Signal Trouble Call OT	100,000	0	31,000	131,000
M524	Controller Maintenance	80,000	0	25,000	105,000
M527	Signal Operations Adjustment	5,000	0	8,000	13,000
M528	Remove/Replace Signals	20,000	0	1,800	21,800
M529	Emergency Signal Remove/Repair RT	10,000	0	20,500	30,500
M530	Emergency Signal Remove/Repair OT	85,000	0	30,700	115,700
M531	Install Signals	10,000	0	3,000	13,000
M533	Signal Modernization	2,000	0	0	2,000
M540	Signal Energy	285,000	30,000	1,000	316,000
161	TRAFFIC SIGNALS	\$767,000	\$30,000	\$176,000	\$973,000
M550	Traffic Counter Maintenance	80,000	40,000	0	120,000
239	TRAFFIC COUNTER MAINTENANCE	\$80,000	\$40,000	\$0	\$120,000
M560	Paint Guidelines RT	425,000	110,000	0	535,000
M561	Paint Guidelines OT	13,000	3,000	0	16,000
M562	Pavement Messages RT	213,000	57,000	0	270,000
M563	Pavement Messages OT	13,000	4,000	0	17,000
162	PAVEMENT MARKINGS	\$664,000	\$174,000	\$0	\$838,000
M570	Delineator Maintenance RT	3,000	2,000	9,000	14,000
M571	Delineator Maintenance OT	0	0	0	0
164	DELINEATOR MAINTENANCE	\$3,000	\$2,000	\$9,000	\$14,000
M580	Attenuator Maintenance RT	0	0	7,000	7,000
M581	Attenuator Maintenance OT	0	0	1,000	1,000
165	ATTENUATOR MAINTENANCE	\$0	\$0	\$8,000	\$8,000
TOTAL	FIELD BUDGET for TRAFFIC	\$2,288,000	\$748,000	\$546,000	\$3,582,000







	Design	R.O.W	Construction Engineering	Contract	Sign & Signal	Totals & Financing	
	<u>Cass Avenue Brid</u> ucture Rehabilitatio		anch Clinton River -	(Carry-Over)			
НМ			171,450	1,706,000		1,877,450	E
				LO	CAL BRIDGE	1,620,700	
					MCDR	256,750	
	<u>Garfield - North c</u> e Construct Convers		)				
НМ							
				S	TBG URBAN	2,990,471	l
<u>W. O.</u> Rehabili	<u>Garfield - 17 Mile</u> itation	<u>Road to Canal</u>					
HM	234,000		585,000	3,900,000		4,719,000	
					EDC/HIP	1,943,294	
				CL	INTON TWP	1,387,853	
					MCDR	1,387,853	c
<u>W. O.</u> Rehabili	<u>Hayes Road - 10 N</u> tation	Aile Road to 11	<u>Mile Road</u>				
НМ	267,000		500,250	3,335,000		4,102,250	
					EDC	2,000,000	8
					WARREN	525,563	
					ROSEVILLE	525,562	
					MCDR	1,051,125	







	Design	R.O.W	Construction Engineering	Contract	Sign & Signal	Totals & Financing
W.O.	Haves Road - 14 N	file Road to Mo	ravian - (Carry-Over	)		
Resurfac	-		landin (Ourry Crer	<u> </u>		
НМ			135,000	900,000		1,035,000
				S	TBG URBAN	720,000
					FRASER	59,850
				CL	INTON TWP	18,900
				STERLIN	NG HEIGHTS	78,750
					MCDR	157,500
W/ O	Mound Road - I-69	$P_{6} = M 50 (NC)$	6% HM 94%)			
<u>w.O.</u> Reconstr		<u>70 10 MP37 (NC</u>	<u>070-11101-9470</u>			
NC	335,400					335,400
HM	5,254,600					5,254,600
Total	5,590,000					5,590,000
				IN	IFRA GRANT	3,354,000
				STERLIN	NG HEIGHTS	749,060
					WARREN	368,940
					MCDR	1,118,000
<b>W</b> . O.	Mound_Road - I-69	96 to M-59 (NC	<u>6% - HM 94%)</u>			
Reconstr	uct					
NC				1,200,000		1,200,000
HM				18,800,000		18,800,000
Total				20,000,000		20,000,000
					IFRA GRANT	12,000,000
				STERLIN	NG HEIGHTS	2,680,000
					WARREN	1,320,000
					MCDR	4,000,000







	Design	R.O.W	Construction Engineering	Contract	Sign & Signal	Totals & Financing
<u>W. O.</u> Replace	<u>New Haven Road a</u> Bridge	<u>at East Branch C</u>	Coon Creek			
НМ	135,800	10,000	254,700	1,698,000		2,098,500 <b>B</b>
					MCDR	2,098,500
	<u>Romeo Plank - Nor</u> ruct and Widen	rth of 21 Mile R	<u>oad to 23 Mile Roa</u>	ud (NC 60% - HM	<u>40%) - (Carry-Ov</u>	<u>er)</u>
NC HM Total	180,000 120,000 300,000					180,000 120,000 300,000
				MA	ACOMB TWP MCDR	150,000 150,000
<u>W. O.</u> Rehabili	<u>Schoenherr - North</u> itation	<u>of Plumbrook (</u>	to North of Clintor	n River - (Carry-Ov	er)	
НМ			450,000	4,000,000		4,450,000
					TBG URBAN IG HEIGHTS MCDR	3,262,900 593,550 593,550
<u>W. O.</u> Rehabili	<u>10 Mile Road - Dec</u> itation	quindre to Ryan	<u>Road - (Carry-Over</u>	2		
НМ	200,000		375,000	2,500,000		3,075,000
					WARREN MCDR	1,537,500 1,537,500







	Design	R.O.W	Construction Engineering	Contract	Sign & Signal	Totals & Financing
<u>W.</u> O.	. 23 Mile Road at N	1-53 - (Carry-Ove	er)			
Intersec	ction Improvement					
НМ			375,000	2,500,000		2,875,000
					TEDA Shelby TWP	1,647,000
					MCDR	614,000
	23 Mile Road - Ca truct and Widen	urd Road to Nort	h Avenue (NC 60%	5 - HM 40%) - (Ca	<u>rry-Over)</u>	
NC			513,000	4,140,000		4,653,000
НМ			342,000	2,760,000		3,102,000
Total			855,000	6,900,000		7,755,000
				STU/ED	C/NH/EDCF	4,759,540
				M	ACOMB TWP	1,497,730
					MCDR	
					MCDR	1,497,730
	<u>23 Mile Road - Cì</u> litation	N Railroad to Gr	atiot		MCDK	1,497,730
		N Railroad to Gr	<u>atiot</u> 113,775	758,500	MCDK	<u>1,497,730</u> 910,200
Rehabi	litation	N Railroad to Gr			RFIELD TWP	







-	Design	R.O.W	Construction Engineering	Contract	Sign & Signal	Totals & Financing
<u>W.O.</u> 2	<u> 3 Mile Road - Fai</u>	<u>rc</u> hild to CN Ra	ailroad			
Rehabilita	ition					
НМ	57,250		171,750	1,145,000		1,374,000
				CHESTE	RFIELD TWP	687,000
					MCDR	687,000
$W \cap 2$	3 Mile Road - He	vdenreich to Co	urd (NC 60% - HM -	40%)		
	ct and Widen			<u>10 /0/</u>		
NC	295,560		554 175	2 604 500		1 511 775
HM	293,360 197,040		554,175 369,450	3,694,500 2,463,000		4,544,235 3,029,490
Total	492,600		923,625	6,157,500		7,573,725
					TED C/EDC	4,926,059
				MA	ACOMB TWP	1,323,833
					MCDR	1,323,833
	<u>3 Mile Road - Ro</u> ct and Widen	<u>meo Plank to H</u>	eydenreich (NC 609	<u>% - HM 40%)</u>		
NC	300,000					300,000
HM	200,000					200,000
Total	500,000					500,000
				MA	ACOMB TWP	250,000
					MCDR	250,000







	Design	R.O.W	Construction Engineering	Contract	Sign & Signal	Totals & Financing				
	W. O. 2021 ACT 51 Resurfacing, Restoration, and Rehabilitation County Wide									
HM	180,000		300,000	3,000,000		3,480,000				
				СП	TIES & TWPS MCDR	1,740,000 1,740,000				
	W. O. 2021 Bridge Inspection - Primary County Wide									
HM				75,000		75,000	в			
			_ =		MCDR	75,000				
<u>W. O. 1</u> County V	2021 MDOT Final Wide	<u>Accountings</u>								
HM				100,000		100,000				
					MCDR	100,000				
	<u>W. O. 2021 Pavement Preservation Program - Primary</u> County Wide									
HM	180,000		300,000	3,000,000		3,480,000				
					MCDR	3,480,000				







	Design	R.O.W	Construction Engineering	Contract	Sign & Signal	Totals & Financing		
<u>W. O.</u> County	2021 Primary Roa Wide	<u>d Bridges</u>						
HM	52,500		90,000	750,000		892,500 <b>B</b>		
					MCDR	892,500		
<u>W. O.</u> County	2021 Rural Pavem Wide	ent Preservation	<u>n Program</u>					
HM	24,000		56,000	375,000		455,000		
					STBG RURAL MCDR	300,000 155,000		
<u>W. O.</u> County	2021 Survey & De Wide	esign						
HM	30,000					30,000		
			- , ,		MCDR	30,000		
	<u>W. O. 2021 Signal Modernizations</u> County Wide							
НМ	100,000		160,000	1,000,000		1,260,000		
					MCDR	1,260,000		







	Design	R.O.W	Construction Engineering	Contract	Sign & Signal	Totals & Financing
<u>W. O.</u> County	<u>2021 New Signals</u> Wide					
НМ	50,000		80,000	500,000		630,000
					MCDR	630,000
<u>W. O.</u> County	<u>2021 LED Retrofit</u> Wide					
НМ	70,000		30,000		350,000	450,000
					MCDR	450,000
	2016 Congestion N inication Load Distribu	2	ir Quality - (Carry-Ov	<u>ver)</u>		
НМ			30,000	570,000		600,000
					MCDR	600,000
	2017 Congestion N inication Load Distribu		ir Quality - (Carry-Ov	<u>er)</u>		
НМ			160,000	960,000		1,120,000
					CMAQ MCDR	410,000 710,000







Design		onstruction ngineering	Contract	Sign & Signal	Totals & Financing
W. O. 2018 Congestion	Mitigation & Air Qua	ality - (Carry-C	lver)		
Connected Vehicle RSU's as	nd Travel Time Analytic	5			
НМ		10,000	60,000		70,000
				CMAQ MCDR	10,000 60,000
<u>W. O. 2019 Congestion</u> Connected Vehicle RSU's as	·		<u>Over)</u>		
НМ		260,000	1,620,000		1,880,000
				CMAQ MCDR	1,220,000
<u>W. O. 2020 Congestion</u> Connected Vehicle RSU's an			<u>)ver)</u>		
НМ		380,000	2,360,000		2,740,000
				CMAQ MCDR	1,970,000 770,000
<u>W. O. 2021 Congestion</u> Fiber Optic Cable, Phase 3	<u>Mitigation &amp; Air Qua</u>	<u>llity</u>			
HM 200,000			100,000		300,000
				MCDR	300,000







	Design	R.O.W	Construction Engineering	Contract	Sign & Signal	Totals & Financing
<u>W. O.</u>	2022 Congestion	<u>Mitigation &amp; Ai</u>	<u>r Quality</u>			
Fiber C	)ptic Cable, Phase 4					
НМ	100,000			100,000		200,000
			-		MCDR	200,000
	2023 Congestion Optic Cable, Phase 5	<u>Mitigation &amp; Ai</u>	<u>r Quality</u>			
НМ	50,000			100,000		150,000
				_	MCDR	150,000
	2019 Safety - (Car ans with Backplates a	•				
НМ			10,000	60,000		70,000
					HSIP MCDR	10,000 60,000
	<u>2019 Safety - (Car</u> ates at 84 Locations	ry-Over)				
НМ			10,000	60,000		70,000
					HSIP MCDR	10,000







Design	R.O.W	Construction Engineering	Contract	Sign & Signal	Totals & Financing
<u>W. O. 2020 Safety - (Carr</u> Backplates in Sterling Heights	<i>,</i>				
НМ		20,000	97,500		117,500
			ST	HSIP ERLING HTS MCDR	67,500 15,000 35,000
<u>W. O. 2020 Safety - (Carr</u> Box Spans with Backplates in					
НМ		150,000	923,200		1,073,200
				HSIP	223,200
			ST	ERLING HTS MCDR	350,000 500,000
W. O. 2020 Safety - (Carry Backplates in Warren	y-Over)				
НМ		40,000	187,700		227,700
				HSIP WARREN MCDR	137,700 25,000 65,000
<u>W. O. 2020 Safety - (Carry</u> Box Spans and Backplates in					
НМ		40,000	202,800		242,800
				HSIP WARREN MCDR	172,800 15,000 55,000







	Design	R.O.W	Construction Engineering	Contract	Sign & Signal	Totals & Financing
	<u>2020 Safety - (Carr</u> pgrades North Avenue					
НМ			20,000	110,000		130,000
					HSIP MCDR	90,000 40,000
	<u>2021 Safety</u> Upgrades, 8 Southern	Locations				
НМ	60,000					60,000
					MCDR	60,000
	<u>2021 Safety</u> Upgrades, 6 Northern	Locations				
НМ	60,000					60,000
					MCDR	60,000
	<u>2021 Safety</u> Upgrades, 10 Mile - E	astpointe Project				
НМ	10,000		40,000	965,000		1,015,000
					HSIP EASTPOINTE ROSEVILLE MCDR	600,000 110,000 55,000 250,000







	Design	R.O.W	Construction Engineering	Contract	Sign & Signal	Totals & Financing
	<u>2022 Safety</u> Locations TBD					
HM	60,000			20,000		80,000
					MCDR	80,000
	<u>2021 Traffic Oper</u> perations, Maintenar		nt			
HM				3,275,000		3,275,000
					CMAQ MCDR	2,620,000

Key Code: NC = New Construction; HM = Heavy Maintenance

#### TOTALS . . . PRIMARY ROADS and BRIDGES

\$9,041,075	\$10,000	\$7,096,550	\$76,071,200	\$350,000	\$92,568,825







## CONSTRUCTION - LOCAL ROADS and BRIDGES

Design	R-O-W	Construction Engineering	Contract	Sign & Signal	Totals & Financing
W. O. Bruce Townsh	nip Hike/Bike -	(Carry-Over)			
Non-Motorized					
NC			137,093		137,093
				TAP GRANT BRUCE TWP	106,480 30,613
<u>W. O. Clinton Town</u> Non-Motorized	ship Trail - Ca	nal to Moravian			
NC			2,096,429		2,096,429
				TAP GRANT	1,628,294
			(	CLINTON TWP	468,135
<u>W. O. Clinton Town</u> Non-Motorized	<u>iship Trail - Ca</u> s	ss Avenue Bridge Tr	rail		
NC			588,350		588,350
				TAP GRANT	456,971
			(	CLINTON TWP	131,379
<u>W. O. Garfield Road</u> Construct New Road	Extension - 23	Mile Road to 25 M	lile Road		
NC 240,000		450,000	3,000,000		3,690,000
			Ν	<b>1</b> ACOMB TWP	2,214,000
				MCDR	1,476,000







### CONSTRUCTION - LOCAL ROADS and BRIDGES

De	sign	R-O-W	Construction Engineering	Contract	Sign & Signal	Totals & Financing	
<u>W. O. HC</u> Non-Motoris		- 26 Mile Road	to Stony HCMA E	<u>ntrance</u>			
NC				234,490		234,490	
					TAP GRANT HCMA	181,660 52,830	
<u>W. O. Hik</u> Non-Motoriz		oughout Macor	nb County				
NC				3,000,000		3,000,000	
					TOWNSHIPS MCDR	1,500,000 1,500,000	
<u>W. O. 22 I</u> Bridge Repla		at Gloede Drain	n - (Carry-Over)				
НМ	73,600	25,000	138,000	920,000		1,156,600	в
					DCAL BRIDGE 1ACOMB TWP MCDR	874,600 141,000 141,000	
<u>W. O. 202</u> County Wid	-	spection - Local	L				
НМ				75,000		75,000	в
<del></del>					MCDR	75,000	







#### CONSTRUCTION - LOCAL ROADS and BRIDGES

_	Design	R-O-W	Construction Engineering	Contract	Sign & Signal	Totals & Financing
<u>W. O.</u> County		ılvert Replacemer	<u>nt</u>			
HM	48,000		90,000	600,000		738,000
					MCDR	738,000
<u>W. O.</u> County		ne Program - Loca	<u>ıl</u>			
НМ				2,100,000		2,100,000
					TOWNSHIPS MCDR	210,000
<u>W. O.</u> County		t Preservation Pr	ogram - Local			
НМ	87,500		250,000	3,000,000		3,337,500
					MCDR	3,337,500
<u>W. O.</u> County		ion Reconstructio	<u>on</u>			
НМ	224,000		480,000	3,296,000		4,000,000
					TOWNSHIPS MCDR	2,000,000 2,000,000

#### TOTALS . . . LOCAL ROADS and BRIDGES

\$673,100	\$25,000	\$1,408,000	\$19,047,362	\$0	\$21,153,462

