Macomb County Department of Roads 2016-2017 Budget

Robert P. Hoepfner, P.E., Director of Roads



October 1, 2016 through September 30, 2017





October 1, 2016 thru September 30, 2017



INDEX

Description	Pages
RESOLUTION	
2016/2017 Budget by Category	1 - 2
2016/2017 Budget Resolution	3 - 5
County Road System Mileage	6
REVENUES	
Michigan Transportation Funds	7
EXPENDITURES	
Equipment and Capital Projects	8 - 14
Memberships and Conferences	15 - 20
Special Requests	21 - 29
Road Maintenance by Cost Activity	30 - 34
CONSTRUCTION PROGRAM	
Construction Program with Financing	35 - 49

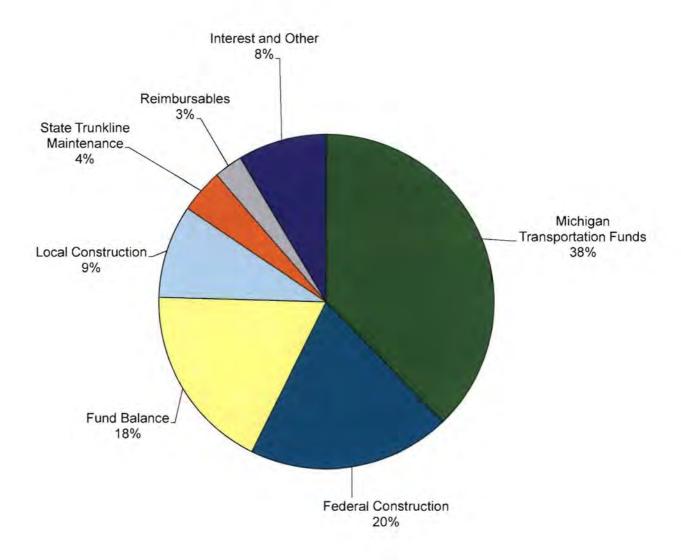


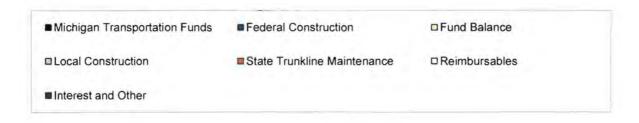


October 1, 2016 thru September 30, 2017



2016/2017 Budgeted Revenues by Category





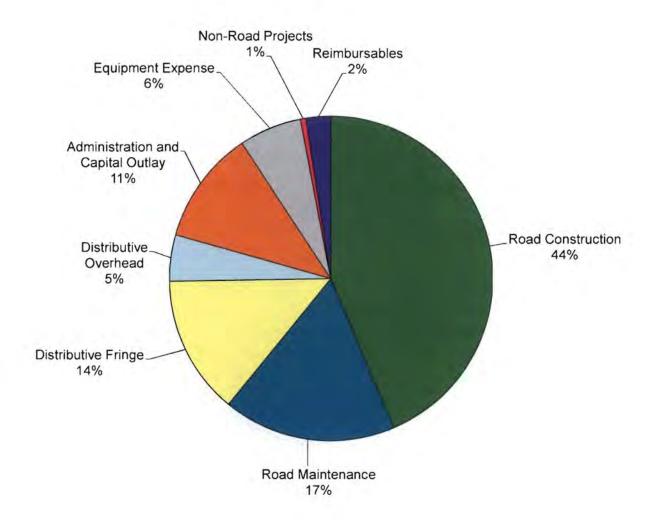


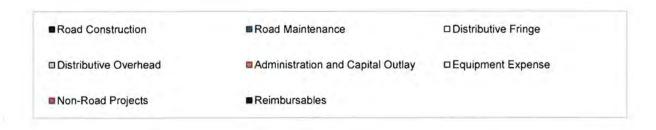


October 1, 2016 thru September 30, 2017



2016/2017 Budgeted Expenditures by Category









October 1, 2016 thru September 30, 2017



GENERAL APPROPRIATIONS ACT

BE IT RESOLVED, that revenues for the fiscal year commencing October 1, 2016 and ending September 30, 2017 are hereby appropriated by account consistent with the Uniform Chart of Accounts prescribed by the Department of Treasury, as follows:

Account No.	Description	2014/2015 Actual	2015/2016 Original Budget	2016/2017 Original Budget
490.000	Permit Fees	\$524,010	\$472,500	\$480,000
491.000	Tap-in Fees	1,000	1,200	1,200
493.000	Cab Card Fees	59,300	50,000	50,000
494.000	Review for Site Plan Fee	16,600	15,000	15,000
510.000	Grants	4,170,638	0	0
511.000	Federal Construction Projects	21,850,906	19,242,070	22,422,638
546.000	Michigan Transportation Fund	39,317,234	37,762,000	47,610,000
546.000	Build Michigan Fund	1,473,862	1,350,000	1,500,000
547.000	Local Bridge Fund	101,986	2,768,300	3,061,000
583.001	Cities	871,675	505,500	3,469,680
583.002	County Appropriation	147,290	0	0
583.004	Townships	6,241,224	7,439,850	8,255,750
608.000	Subdivision Inspection	253,084	200,000	250,000
609.000	Driveway Installation Fees	17,727	15,000	15,000
610.000	Sundry Accounts Receivable	2,181,341	2,510,000	2,511,500
627.000	State Trunkline Maintenance	6,676,375	5,485,470	5,494,241
628.000	State Non-Maintenance	89,313	650,000	300,000
665.000	Interest Earned	186,181	143,622	195,769
669.000	Equipment Rental Credits	7,434,412	7,038,192	6,790,292
673.000	Sales of Property and Equipment	181,096	91,000	276,000
680.000	Other Construction Contributions	199,882	40,000	0
685.000	Accident Recovery	158,402	100,000	100,000
690.000	Depreciation Credits	2,946,782	3,234,000	3,761,845
	Miscellaneous Revenue	3,689	2,750	2,100
OTAL REVEN	NUES - COUNTY ROAD FUND	\$95,104,009	\$89,116,454	\$106,562,015





October 1, 2016 thru September 30, 2017



GENERAL APPROPRIATIONS ACT

AND, BE IT FURTHER RESOLVED, that expenditures for the fiscal year commencing October 1, 2016 and ending September 30, 2017 are hereby appropriated on an activity basis consistent with the Uniform Chart of Accounts prescribed by the Department of Treasury, as follows:

Activity No.	Description	2014/2015 Actual	2015/2016 Original Budget	2016/2017 Original Budget
451	Primary Road Construction	\$8,624,063	\$6,750,800	\$9,233,560
459	Primary Road Heavy Maintenance	18,001,326	19,481,400	27,258,144
460	Primary Bridge Heavy Maintenance	1,533	2,138,008	3,516,483
467	Primary Road Maintenance	10,139,198	10,658,100	12,168,350
481	Local Road Construction	0	1,445,108	72,497
489	Local Road Heavy Maintenance	8,617,957	8,909,000	11,130,150
490	Local Bridge Heavy Maintenance	823,043	4,101,613	5,414,713
494	Local Drain Assessment	47,928	110,000	100,000
497	Local Road Maintenance	5,432,685	7,234,250	7,001,000
505	Sundry Accounts Receivable	1,558,564	2,205,500	2,337,000
507	Subdivision Inspection	99,770	95,000	170,000
508	Permit Inspection	265,112	250,000	305,000
510	Direct Equipment	3,642,026	4,170,700	4,327,130
511	Indirect Equipment	1,647,895	2,143,000	2,583,645
512	Operating Equipment	811,263	1,245,000	1,245,000
513	Fringe Benefits	16,007,904	16,607,372	18,000,402
514	Distributive	5,938,668	5,627,485	6,010,325
515	Administration	(442,440)	694,330	499,030
516	Engineering	1,200,392	1,136,795	1,215,000
517	State Trunkline Maintenance	3,918,027	3,493,893	3,395,393
518	State Non-Maintenance	42,433	452,500	457,500
521	Non-Road Projects	2,684,515	675,530	500,000
901	Capital Outlay	3,508,298	5,116,708	13,016,300
902	Capital Projects Fund	161,748	143,622	195,769
906	Bond and Note Payments	24,445	21,622	18,769
TOTAL EXPE	NDITURES - COUNTY ROAD FUND	\$92,756,353	\$104,907,336	\$130,171,160
BUDGETED N	NET REVENUES (EXPENDITURES)	\$2,347,656	(\$15,790,882)	(\$23,609,145)
	ED AVAILABLE FUND BALANCE OR YEARS - PROJECTED			55,309,622
	FUND BALANCE AT END OF BUDGET YE	AR		\$31,700,477





October 1, 2016 thru September 30, 2017



GENERAL APPROPRIATIONS ACT

Activity No.	Description	2014/2015 Actual	2015/2016 Original Budget	2016/2017 Original Budget
677	General Liability Fund	433,758	450,000	450,000
TOTAL EXPENI	DITURES -			
G	ENERAL LIABILITY FUND	433,758	450,000	450,000
902	Capital Projects Fund	0	0	0
TOTAL EXPENI				
C	APITAL PROJECTS FUND	0	0	0
665.000	Interest Earned	22,553	12,000	12,500
699,000	Transfer-In Control	0	0	0
TOTAL REVEN	UES -			
G	ENERAL LIABILITY FUND	22,553	12,000	12,500
665.000	Interest Earned	3,735	1,800	2,100
699.000	Transfer-In Control	161,748	143,622	195,769
TOTAL REVEN				
C	APITAL PROJECTS FUND	165,483	145,422	197,869





October 1, 2016 thru September 30, 2017



2016 - 2017 STATISTICS

I-ROAD MILES

County-Wide Primary Mileage	429.59	miles
County-Wide Local Mileage	1,279.19	miles
State Trunkline Actual C/L Mileage	210.11	miles

II - FEDERAL AID MILES

Federal Aid Urban Primary Mileage	354.10	miles
Federal Aid Urban Local Mileage	1,070.80	miles

III - LANE MILES

State Trunkline Lane Miles Maintained by MCDOR 662.35 miles

NUMBER OF STRUCTURES MAINTAINED by MACOMB COUNTY DEPARTMENT OF ROADS

Bridges	216	bridges
County Primary System	100	structures
County Local System	116	structures
Bridges Closed to Traffic	0	
Bridges Posted	15	

NUMBER OF DRAINAGE STRUCTURES 20' - 0" or LESS

Drainage Structures - Total	521
Drainage Structures Closed to Traffic	1
Drainage Structures Posted	0

EXTERNAL FORMULA DISTRIBUTION, ACT 51, P.A. 1951 AS AMENDED

Michigan Department of Transportation	39.10%
Counties	39.10%
Cities	21.80%





October 1, 2016 thru September 30, 2017

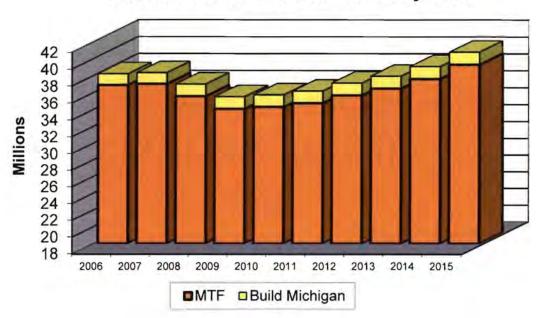


MICHIGAN TRANSPORTATION FUNDS

Fiscal Year 2016/2017 Budget

	Gas & Weight Funds	Build Michigan Funds
October	\$2,700,000	\$115,000
November	2,800,000	115,000
December	3,100,000	115,000
January	4,300,000	115,000
February	5,300,000	115,000
March	4,150,000	115,000
April	4,400,000	115,000
May	3,650,000	115,000
June	4,400,000	115,000
July	3,850,000	115,000
August	4,550,000	115,000
September	4,400,000	235,000
Engineering	10,000	0
	\$47,610,000	\$1,500,000

Actual Revenue for the last 10 years







October 1, 2016 thru September 30, 2017



EQUIPMENT and CAPITAL PROJECTS

SUMMARY

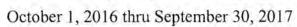
901	976.000	Numbered Equipment - Unlicensed	\$508,100
901	977.000	Shop Equipment	5,000
901	980.001	Office Furniture	50,000
901	980.002	Computer Hardware	127,000
901	980.003	Computer Software	86,000
901	981.000	Numbered Equipment - Licensed	2,786,000
TOTAL CA	PITALIZED	EQUIPMENT =	\$3,562,100
NON-CAPI	TALIZED E	QUIPMENT:	
	728.010	Office Machines	\$500
	728.050	Computer Equipment	55,000
	728.060	Computer Software	5,000
	728.090	Shop Equipment	6,500
	729.000	Engineering Supplies	14,800
	735.000	Shop Supplies	5,300
	737.000	Supplies for Signs	1,200
	779.000	Parts/Supplies for Equipment	2,800
TOTAL NO	N-CAPITAL	LIZED EQUIPMENT =	\$91,100
CAPITAL I	PROJECTS;		
901	975.xxx	Capital Improvements-Srvc Cntrs	\$100,000
901	975.016	Buildings - Washington Salt Dome	6,200
901	975.022	Buildings - New Haven Svcs Cntr	75,000
901	975.024	Buildings - New Haven Salt Dome	16,000
901	975.030	Buildings - Clinton Service Center	101,000
901	975.031	Buildings - Mound Road Salt Dome	21,000
901	975.042	Buildings - Shelby Service Center	60,000
901	975.053	Major Building Improvements	9,000,000
901	979.053	Yard & Storage - Clinton Svcs Cntr_	75,000
201			

\$13,107,400

TOTAL EQUIPMENT and CAPITAL PROJECTS









		Trade-In	Cost	Account Number
	(02) FINANCE AND I.T.			
	Furniture - Finance Department - 3rd Floor		\$50,000	980.001
2	UCS Servers for Macomb & College Data Centers		47,000	980.002
20	Personal Computers		20,000	728.050
10	Laptops		15,000	728.050
5	CAD Workstations		10,000	728.050
4	Network/Infrastructure Equipment		30,000	980.002
10	Mobile Device/Tablets or Laptop Replacements (Engineering)		10,000	728.050
I	Technology Contingency		40,000	980.002
2	Printers		10,000	980.002
1	Precision Computer Solutions		80,000	980.003
1	Vulnerability Testing		6,000	980.003
	Miscellaneous Desktop Software (Adobe, Visio, Etc)		5,000	728.060
			\$323,000	
	(11) WASHINGTON TOWNSHIP SERVICE CENTER			
1	Tandem Axle Muni-Body Dump Truck	1516	\$190,000	981.000
	Wing Plow for Above		20,000	981.000
	UB Blade for Above		15,000	981.000
1	Tractor with Long Arm	6354	125,000	976.000
1	Back Pack Blower		800	976.000
1	14" Chainsaw	646911	500	976.000
1	Weedwhip	6984	500	976.000
			\$351,800	





October 1, 2016 thru September 30, 2017



Cost Number					Account
Semi Truck with 5th Wheel			Trade-In	Cost	Number
Semi Truck with 5th Wheel		(val amyzana operano			
UB Blade for Above					
Winch for Above 20,000 981,000 1 V-Bottom Trailer for Semi 627904 120,000 976,000 1 Gradall 6658 388,000 981,000 2 Sandvik Blades for Graders 12,000 976,000 12,000 976,000 12,000 976,000 12,000 976,000 12,000 977,000 12,000	1		170205	\$165,000	981.000
V-Bottom Trailer for Semi				15,000	981.000
Gradall 6658 388,000 976,000				20,000	981.000
Sandvik Blades for Graders 12,000 981,000 Square Wave Tig Welder 5,000 977,000 3 Ton Floor Jack 500 735,000 1/2 Ton Pick-Up Truck withTool Box and Arrowbar 124010 25,000 1/2 Ton Pick-Up Truck withTool Box and Arrowbar 124010 25,000 \$750,500 \$750,500 \$750,500 \$1,000 \$1,000 Elgin Mechanical Sweeper 160407 260,000 981,000 Elgin Mechanical Sweeper 160407 260,000 981,000 Tandem Axle Dump Truck 1761 125,000 981,000 Wing Plow for Above 20,000 981,000 UB Blade, Salt Spreader, Tailgare Tank for Above 80,000 981,000 Tandem Axle Muni-Body Dump Truck 1768 190,000 981,000 Wing Plow for Above 20,000 981,000 UB Blade for Above 15,000 981,000 UB Blade for Above 16,000 981,000 UB Blade for Above	1		627904	120,000	976.000
Square Wave Tig Welder	15		6658	388,000	981.000
2 3 Ton Floor Jack 500 735,000 1 1/2 Ton Pick-Up Truck withTool Box and Arrowbar 124010 25,000 \$81,000 \$750,500 \$7550,500 \$7550,500 \$7550,500 \$81,000 \$1,000	-			12,000	976.000
1/2 Ton Pick-Up Truck withTool Box and Arrowbar 124010 25,000 \$81,000				5,000	977.000
(13) CLINTON TOWNSHIP SERVICE CENTER I F450 Truck with12' Stake Body 1003 \$65,000 981.000 I Elgin Mechanical Sweeper 160407 260,000 981.000 Tandem Axle Dump Truck 1761 125,000 981.000 Wing Plow for Above 20,000 981.000 UB Blade, Salt Spreader, Tailgate Tank for Above 80,000 981.000 Tandem Axle Muni-Body Dump Truck 1768 190,000 981.000 Wing Plow for Above 20,000 981.000 UB Blade for Above 1768 190,000 981.000 UB Blade for Above 1768 190,000 981.000 UB Blade for Above 1768 190,000 981.000 UB Blade for Above 1769 1768 190,000 981.000 UB Blade for Above 1769 1768 190,000 981.000 UB Blade for Above 1769 1769 1769 1769 1769 1769 1769 1769				500	735,000
(13) CLINTON TOWNSHIP SERVICE CENTER 1 F450 Truck with12' Stake Body 1003 \$65,000 981.000 1 Elgin Mechanical Sweeper 160407 260,000 981.000 1 Tandem Axle Dump Truck 1761 125,000 981.000 Wing Plow for Above 20,000 981.000 UB Blade, Salt Spreader, Tailgate Tank for Above 80,000 981.000 1 Tandem Axle Muni-Body Dump Truck 1768 190,000 981.000 Wing Plow for Above 20,000 981.000 UB Blade for Above 15,000 981.000 2 1/2 Ton Pick-Up Truck with Tool Box and Arrowbar 126905/123010 50,000 981.000 2 Solar Powered - Trailer Mounted Arrowboards 16,000 981.000 3 Back Pack Leaf Blower 800 976.000 4 Chainsaw - 16" 648203 500 976.000 5 Chainsaw - 25" 650408 2,000 976.000 6 Trimmer with Blade Attachment 500 976.000	1	1/2 Ton Pick-Up Truck with Tool Box and Arrowbar	124010	25,000	981.000
F450 Truck with12' Stake Body			-	\$750,500	
Elgin Mechanical Sweeper	į.				
Elgin Mechanical Sweeper	1		1003	\$65,000	001.000
1 Tandem Axle Dump Truck 1761 125,000 981.000 Wing Plow for Above 20,000 981.000 UB Blade, Salt Spreader, Tailgate Tank for Above 80,000 981.000 1 Tandem Axle Muni-Body Dump Truck 1768 190,000 981.000 Wing Plow for Above 20,000 981.000 UB Blade for Above 15,000 981.000 2 I/2 Ton Pick-Up Truck with Tool Box and Arrowbar 126905/123010 50,000 981.000 2 Solar Powered - Trailer Mounted Arrowboards 16,000 981.000 1 Back Pack Leaf Blower 800 976.000 1 Chainsaw - 16" 648203 500 976.000 1 Large Root Cutter 12" to 48" 10,000 976.000 1 Chainsaw - 25" 650408 2,000 976.000 1 Trimmer with Blade Attachment 500 976.000	1				
Wing Plow for Above 20,000 981.000 UB Blade, Salt Spreader, Tailgare Tank for Above 80,000 981.000 1 Tandem Axle Muni-Body Dump Truck 1768 190,000 981.000 Wing Plow for Above 20,000 981.000 UB Blade for Above 15,000 981.000 2 1/2 Ton Pick-Up Truck with Tool Box and Arrowbar 126905/123010 50,000 981.000 2 Solar Powered - Trailer Mounted Arrowboards 16,000 981.000 1 Back Pack Leaf Blower 800 976.000 1 Chainsaw - 16" 648203 500 976.000 1 Large Root Cutter 12" to 48" 10,000 976.000 1 Chainsaw - 25" 650408 2,000 976.000 1 Trimmer with Blade Attachment 500 976.000	1	Tandem Axle Dump Truck			
UB Blade, Salt Spreader, Tailgate Tank for Above 1 Tandem Axle Muni-Body Dump Truck Wing Plow for Above UB Blade for Above 15,000 2 1/2 Ton Pick-Up Truck with Tool Box and Arrowbar 2 Solar Powered - Trailer Mounted Arrowboards 1 Back Pack Leaf Blower 1 Chainsaw - 16" 1 Large Root Cutter 12" to 48" 1 Chainsaw - 25" 2 Co,000 981.000		Wing Plow for Above	1101		
1 Tandem Axle Muni-Body Dump Truck 1768 190,000 981.000 Wing Plow for Above 20,000 981.000 UB Blade for Above 15,000 981.000 2 1/2 Ton Pick-Up Truck with Tool Box and Arrowbar 126905/123010 50,000 981.000 2 Solar Powered - Trailer Mounted Arrowboards 16,000 981.000 1 Back Pack Leaf Blower 800 976.000 1 Chainsaw - 16" 648203 500 976.000 1 Large Root Cutter 12" to 48" 10,000 976.000 1 Chainsaw - 25" 650408 2,000 976.000 1 Trimmer with Blade Attachment 500 976.000					
Wing Plow for Above 20,000 981.000 UB Blade for Above 15,000 981.000 2 1/2 Ton Pick-Up Truck with Tool Box and Arrowbar 126905/123010 50,000 981.000 2 Solar Powered - Trailer Mounted Arrowboards 16,000 981.000 1 Back Pack Leaf Blower 800 976.000 1 Chainsaw - 16" 648203 500 976.000 1 Large Root Cutter 12" to 48" 10,000 976.000 1 Chainsaw - 25" 650408 2,000 976.000 1 Trimmer with Blade Attachment 500 976.000	1		1768		The second second
UB Blade for Above 1/2 Ton Pick-Up Truck with Tool Box and Arrowbar Solar Powered - Trailer Mounted Arrowboards Back Pack Leaf Blower Chainsaw - 16" Large Root Cutter 12" to 48" Chainsaw - 25" Trimmer with Blade Attachment 15,000 981.000 981.000			1100		
2 1/2 Ton Pick-Up Truck with Tool Box and Arrowbar 126905/123010 50,000 981.000 2 Solar Powered - Trailer Mounted Arrowboards 16,000 981.000 1 Back Pack Leaf Blower 800 976.000 1 Chainsaw - 16" 648203 500 976.000 1 Large Root Cutter 12" to 48" 10,000 976.000 1 Chainsaw - 25" 650408 2,000 976.000 1 Trimmer with Blade Attachment 500 976.000		UB Blade for Above			
2 Solar Powered - Trailer Mounted Arrowboards 16,000 981.000 1 Back Pack Leaf Blower 800 976.000 1 Chainsaw - 16" 648203 500 976.000 1 Large Root Cutter 12" to 48" 10,000 976.000 1 Chainsaw - 25" 650408 2,000 976.000 1 Trimmer with Blade Attachment 500 976.000	2	1/2 Ton Pick-Up Truck with Tool Box and Arrowbar	126905/123010		
1 Back Pack Leaf Blower 800 976.000 1 Chainsaw - 16" 648203 500 976.000 1 Large Root Cutter 12" to 48" 10,000 976.000 1 Chainsaw - 25" 650408 2,000 976.000 1 Trimmer with Blade Attachment 500 976.000	2		1257057 125010		
I Chainsaw - 16" 648203 500 976.000 I Large Root Cutter 12" to 48" 10,000 976.000 1 Chainsaw - 25" 650408 2,000 976.000 1 Trimmer with Blade Attachment 500 976.000	1	Back Pack Leaf Blower			
1 Large Root Cutter 12" to 48" 10,000 976.000 1 Chainsaw - 25" 650408 2,000 976.000 1 Trimmer with Blade Attachment 500 976.000	1	Chainsaw - 16"	648203		
1 Chainsaw - 25" 650408 2,000 976.000 1 Trimmer with Blade Attachment 500 976.000	T	Large Root Cutter 12" to 48"	21222		
1 Trimmer with Blade Attachment 500 976.000	1	Chainsaw - 25"	650408		
	1	Trimmer with Blade Attachment	- 777-777		
			_		- , , , , , ,





October 1, 2016 thru September 30, 2017



				Account
		Trade-In	Cost	Number
	(14) SHELBY TOWNSHIP SERVICE CENTER			
1	Tandem Axle Muni-Body Dump Truck	1756	\$190,000	981.000
	Wing Plow for Above	1,14.0	20,000	981.000
	UB Blade for Above		15,000	981.000
1	Tandem Axle Muni-Body Dump Truck	175904	190,000	981.000
	Wing Plow for Above		20,000	981.000
	UB Blade for Above		15,000	981.000
1	John Deere 410 Backhoe & Attachments	6592	130,000	976.000
1	Backhoe Trailer	6256	18,000	981.000
1	F650 Stake Truck 12' Bed	1024	65,000	981.000
		200	\$663,000	45 436.40
	(15) VEHICLE MAINTENANCE			
	(15) VEHICLE MAINTENANCE			
	Forklift	6601	\$53,000	976.000
	Cannon E05 Rebel Camera	4093	500	728.010
	Dewalt Portable Band Saw Deep Cut		500	735.000
	42" Belt Drive Drum Fans		1,000	735.000
	Port-A-Cool Cyclone 2000 Evaporative Cooler		1,400	735.000
	Deluxe A/C Line Repair Kit - 5RRAC1387		700	735.000
	10 Ton Porto-Power Kit BHKB65115		500	735.000
	Strut Spring Compressor Redline RESC3	5-	700	735.000
			\$58,300	
	(16) SUPERINTENDENT'S OFFICE			
10	GPS Units for Maintenance Vehicles		\$10,000	976.000
			\$10,000	





October 1, 2016 thru September 30, 2017



				Account
		Trade-In	Cost	Number
	(21) TRAFFIC			
1	1/2 Ton Pickup with Beacons and Arrow Bar	120203	\$25,000	981.000
1	Tool Box	120203	900	779.000
1	Distance Measuring Instrument (DMI)		500	779.000
1	1/2 Ton Pickup with Beacons and Arrow Bar	121204	25,000	981.000
1	Tool Box		900	779.000
1	Distance Measuring Instrument (DMI)		500	779.000
1	Cable Locator		2,500	729,000
			\$55,300	
1 1 1	(22) ELECTRICAL SHOP F750 33,000 GVRW Cab & Chassis, with Challenger aerial platform and 2400 Watt Inverter for Tool Usage F150 Pickup with Tool Box, LED Lightbar and LED Beacon Medium Roof Standard WB Transit Van, with 2400 Watt Inverter, Interior Floor Panel, Shelving & Barrier	1083/6283 676603 124507 131205/130403	\$250,000 26,000 35,000 \$311,000	981.000 981.000 981.000
	(23) SIGN SHOP			
1	Heavy Truck	151905	\$150,000	981.000
1	Air Compressor		2,500	728.090
1	48" Squeeze Roll Applicator		3,000	728.090
1	Walk Behind Blower		2,500	976.000
1	Drill Press		1,000	728.090
	Temporary Sign Stands	- J	1,200	737.000
			\$160,200	





October 1, 2016 thru September 30, 2017



		Trade-In	Cost	Account Number
	And throngspane			
	(24) ENGINEERING		42 222	720 000
	Concrete Beam Tester and Molds	111000	\$3,200	729.000
1		111808	21,000	981.000
-	Equipment for Web Based Construction Management System		1,500	729.000
1	Convection Oven		2,800	729.000
			3,200	729.000
- 3	Sieves, 12" Diameter, Complete Set	1202007127100	1,600	729.000
2	2. Pickups	120308/126408	42,000 \$75,300	981.000
	(31) PURCHASING			
	Emergency Fund		\$40,000	976/977
	pineigency rand		\$40,000	210/211
		-	\$10,000	
	TOTAL CARRY-OVERS FROM 2015/2016 BUDGET		\$75,000	
	TOTAL NEW REQUESTS FOR 2016/2017 BUDGET	2_	3,578,200	
	TOTAL FIXED ASSETS		\$3,653,200	





October 1, 2016 thru September 30, 2017



EQUIPMENT AND CAPITAL PROJECTS

		Vu 5		Account
		Trade-In	Cost	Number
	CAPITAL PROJECTS			
	Construction/Equipment Maintenance Building/SC#3		\$9,000,000	975.053
~	Roll up Door for Salt Dome at Washington Service Center		6,200	975.016
~	Paint Salt Shed at New Haven Service Center		6,000	975.024
~	Tile Offices and Break Room at New Haven Service Center		15,000	975.022
	Paint Inside of Parking Garage at New Haven Service Center		60,000	975.022
	Repair Salt Shed Roof at New Haven Service Center		10,000	975.024
	Mound Salt Shed Roof Repairs		15,000	975.031
~	Fuel System Upgrades at Clinton Service Center		75,000	979.053
-	Paint Mound Road Salt Shed		6,000	975.031
	Paint Inside of Truck Garage at Shelby Service Center		60,000	975.042
	Capital Improvements for All Service Centers		100,000	975.XXX
~	Engineering Firm Evaluation of Expansion/Renovation of Nova Complex		70,000	975.030
	Electrical Shop Area - Add Restroom, Storage Room, Hallway & Floor		25,000	975.030
	Install Window Between Office and Warehouse in Stockroom		6,000	975.030
		_	\$9,454,200	
		_		

TOTAL FIXED ASSETS AND CAPITAL PROJECTS FOR 2016/2017

\$13,107,400





October 1, 2016 thru September 30, 2017



MEMBERSHIPS and CONFERENCES

SUMMARY

	Memberships	Conferences
FINANCE & I.T.	\$930	\$29,360
HUMAN RESOURCES	190	1,000
ADMINISTRATION	550	750
WASHINGTON TOWNSHIP SERVICE CENTER	200	0
NEW HAVEN SERVICE CENTER	200	0
CLINTON TOWNSHIP SERVICE CENTER	200	0
SHELBY TOWNSHIP SERVICE CENTER	200	0
VEHICLE MAINTENANCE	200	700
SUPERINTENDENT'S OFFICE	200	0
RIGHT OF WAY	650	3,850
TRAFFIC	1,390	8,725
ELECTRICAL	575	5,975
SIGN	75	3,075
ENGINEERING	890	15,750
STOCKROOM	925	4,100
PERMITS	825	2,350
AGENCY	63,200	0
GRAND TOTAL	\$71,400	\$75,635





October 1, 2016 thru September 30, 2017



MCDR PC End-Users						
M. Mykyriak/M. Schenden \$550 \$0	Contract of the	Employee	Membership	Conference	Location	
Michigan Government Finance Officers Association County Road Association of Michigan Conferences M. Mykytiak/M. Schenden O O O O O O O O O O O O O O O O O O O		A STATE OF THE STA	العماد			
County Road Association of Michigan Conferences Southern Michigan Road Comm Finance Association Precision Users Self Help Meetings Precision Users Self Help Meetings Precision Users Precisio						
Southern Michigan Road Comm Finance Association M. Mykytiak 30 60 Various			350	500		
Precision Users Self Help Meetings			0	600	TBD	
T Staff 0 5,000 TBD	Southern Michigan Road Comm Finance Association	M. Mykytiak	30	60	Various	
CAD/GIS Training/Consultation CAD/GIS Users 0 18,000 Metro Detro Desktop Training Package MCDR PC End-Users 0 5,000 Metro Detro \$930 \$29,360 \$29,360 (03) HUMAN RESOURCES Society for Human Resource Management B. Tunison \$190 \$0 County Road Association of Michigan Conference B. Tunison 0 1,000 \$190 \$1,000 \$1,000 (04) ADMINISTRATION APA - American Planning Association APA - Michigan Chapter J. Crumm 80 0 American Institute of Certified Planners J. Crumm 170 Planning MI Yearly Conference J. Crumm 0 550 TBD Continuing Education Administration Employees 0 200	Precision Users Self Help Meetings	Precision Users	0	200	Various	
MCDR PC End-Users	Technical Training	IT Staff	0	5,000	TBD	
\$930 \$29,360	CAD/GIS Training/Consultation	CAD/GIS Users	0	18,000	Metro Detroit	
(03) HUMAN RESOURCES Society for Human Resource Management B. Tunison \$190 \$0 County Road Association of Michigan Conference B. Tunison 0 1,000 \$190 \$1,000 \$190 \$1,000 APA - American Planning Association J. Crumm \$300 \$0 APA - Michigan Chapter J. Crumm 80 0 American Institute of Certified Planners J. Crumm 170 0 Planning MI Yearly Conference J. Crumm 0 550 TBD Continuing Education Administration Employees 0 200	Desktop Training Package	MCDR PC End-Users	0	5,000	Metro Detroit	
Society for Human Resource Management B. Tunison \$190 \$0 \$0 \$0 \$0 \$1,000 \$1			\$930	\$29,360		
APA - American Planning Association J. Crumm \$300 \$0 APA - Michigan Chapter J. Crumm 80 0 American Institute of Certified Planners J. Crumm 170 0 Planning MI Yearly Conference J. Crumm 0 550 TBD Continuing Education Administration Employees 0 200	Society for Human Resource Management		0	1,000		
American Institute of Certified Planners J. Crumm 170 0 Planning MI Yearly Conference J. Crumm 0 550 TBD Continuing Education Administration Employees 0 200	APA - American Planning Association					
Planning MI Yearly Conference J. Crumm 0 550 TBD Continuing Education Administration Employees 0 200		(1)				
Continuing Education Administration Employees 0 200		* 5 10 10 10 10 10 10 10 10 10 10 10 10 10		- 9.5	TBD	
A A Landau de la Carte de la C	[1942년 11월 12일 H. C.				3.55	
\$550 \$750		The state of the s	\$550	\$750		





October 1, 2016 thru September 30, 2017



	Employee	Membership	Conference	Location
(11) WASHINGTON TOWNSHIP SERVICE CENTER APWA - Membership	D. Wancour	\$200	60	
At wA - Methoetship	D. Wancour	\$200	\$0 \$0	
(12) NEW HAVEN SERVICE CENTER				
APWA - Membership	K. Paige	\$200 \$200	\$0 \$0	
(13) CLINTON TOWNSHIP SERVICE CENTER				
APWA - Membership	J. Rogers	\$200 \$200	\$0	
(14) SHELBY TOWNSHIP SERVICE CENTER				
APWA - Membership	D. DiCicco	\$200 \$200	\$0 \$0	
(15) VEHICLE MAINTENANCE				
APWA - Membership	G. Zukowski	\$200	\$0	
APWA - Fleet Maintenance Seminar MPPOA	G. Zukowski G. Zukowski	0	500 200	TBD
MITOA	G. Zukowski	\$200	\$700	
(16) SUPERINTENDENT'S OFFICE				
APWA - Membership	L. Ciavatta	\$200	\$0	
		\$200	\$0	





October 1, 2016 thru September 30, 2017



	Employee	Membership	Conference	Location
(18) RIGHT OF WAY				
Broker Continuing Education	ROW Personnel	\$0	\$70	
Broker License Renewal	ROW Personnel	200	0	
IRWA - Membership	ROW Personnel	250	O	
MSPS - Membership	ROW Personnel	200	Ō	
IRWA - General Meetings	ROW Personnel	0	480	
IRWA - Fall Seminar	ROW Personnel	0	1,500	TBD
IRWA - Miscellaneous Classes	ROW Personnel	0	900	
Miscellaneous Classes	ROW Personnel	0	900	
		\$650	\$3,850	
(21) TRAFFIC				
American Society of Civil Engineers	A. Merchant	\$275	\$0	
ITE - Institute of Transportation Engineers	Engineers/Supervisors	900	3,500	Various
Traffic Safety Summit	Traffic Employees	0	400	East Lansing
Intelligent Transportation Society of Michigan	Traffic Employees	0	625	Various
Michigan Electrical License Renewal	K. Webb	60	0	
Traffic Webinars	Traffic Employees	0	600	
State Engineering License Renewal	B. Westrick	80	0	
Code Update Certification	K. Webb	0	450	
IMSA - International Municipal Signal Association	Traffic Employees	75	3,150	TBD
		\$1,390	\$8,725	
(22) ELECTRICAL				
IMSA - International Municipal Signal Association	G. Ramsey	\$75	\$75	
IMSA - Certification	Electrical Employees	0	3,200	TBD
Michigan Traffic & Safety Summit	Electrical Employees	0	300	East Lansing
Code Update Certification	Electrical Employees	0	2,400	Last Lationing
	Electrical Employees			
Michigan Electrical License Renewal	Electrical Employees	\$575	\$5,975	
		\$373	\$3,913	





October 1, 2016 thru September 30, 2017



	Employee	<u>Membership</u>	Conference	Location
(23) SIGN DEPARTMENT				
IMSA - International Municipal Signal Association	R. Sabaugh	\$75	\$75	
IMSA - Certification	Sign Employees	0	3,000	Cadillac
		\$75	\$3,075	
(24) ENGINEERING				
Field Manager Users Group	C. Head	\$0	\$300	
CRA Conferences	W. Schell	0	1,300	
	Constantine,			
Michigan Concrete Association - Level I	Schrade, Hofman, Tomassi	0	3,400	Lansing
Michigan Concrete Association- Level II	Rogers	0	850	Lansing
American Society for Testing and Materials - CST	Holmberg, Prevost	0	900	Metro
Hot Mix Asphalt - Quality Assurance/Quality Control	Prevost, Rogers	0	3,900	Ferris State
Michigan Bridge Conference	Wanagat/Blanchard/Newton	0	000,1	TBD
Michigan Society of Professional Surveyors	Chechack/Matz	250	650	TBD
	Armbruster,			
Professional Engineer License Renewal	Blanchard, Newton, Santo, Pawłoski	400	0	
American Society of Civil Engineers	J. Armbruster	240	0	
County Engineer Workshop	Blanchard, Schell	0	1,200	Sault Ste. Marie
Density Control	Pilgrim	0	1,250	Ferris State
Continuing Education	Engineers	0	1,000	
		\$890	\$15,750	
(31) PURCHASING/STOCKROOM				
Michigan Public Purchasing Officers Association	Strizic/Giedrocz	\$350	\$1,100	Various
National Institute of Governmental Purchasing Training	Purchasing Staff	0	600	
MPPOA	Purchasing Staff	0	400	Various
NAFA Fleet Management Association	T. Goike	500	0	
Michigan Public Purchasing Officers Association	T, Goike	75	o	
MPPOA - Conference	T. Goike	0	1,100	TBD
MPPOA - Reverse Trade Show	T. Goike	0	250	
National Institute of Governmental Purchasing Classes	T. Goike	0	650	
		\$925	\$4,100	





October 1, 2016 thru September 30, 2017



	Employee	Membership	Conference	Location
(32) PERMITS				
Engineering Society of Detroit	G. Melistas	\$150	\$0	
National Society of Professional Engineers	G. Melistas	350	0	
American Society of Civil Engineers	G. Melistas	325	0	
PUSH Meetings (Precision Training)	Smith/Murphy	0	500	
Troxler Nuclear Guage Safety and HAZMAT Training	C. DeVos	0	350	
Michigan Density Control Certification	C. DeVos	0	1,500	
		\$825	\$2,350	
AGENCY				
Weighmaster		\$20,000	\$0	
Miss Dig Fee		5,000	0	
County Road Association of Michigan		34,000	0	
National Institute of Governmental Purchasing		400	0	
OPIS		400	0	
MI Deal		600	0	
Intelligent Transportation Society of America		2,500	0	
Intelligent Transportation Society of Michigan		300	0	
		\$63,200	\$0	
TOTALS		\$71,400	\$75,635	





October 1, 2016 thru September 30, 2017



Service or Item Requested	Amount Requested	Total
(02) FINANCE & IT		
Audit Fee	\$30,000	
Checks, Forms, Folders, Envelopes, Binders, Labels etc.	5,000	
Fujitsu Scanner	1,500	
OPEB Actuarial Fee	20,000	
Miscellaneous - Network Activity	5,000	
Miscellaneous - Service/Subscription/Maintenance	10,000	
Maintenance - Cisco Hardware Maintenance/Support	15,000	
Maintenance - General PC & Peripherals	25,000	
Maintenance - Formax Folder / Sealer Machine	800	
Service - Bentley Software Support (Engineering)	30,000	
Service - AT&T Internet Service Provider (ISP)	20,000	
Service - AT&T OPT-E-MAN Fiber Network	40,000	
Service - DocuSphere Content Manager Software Support (Imaging)	4,000	
Service - Fuel Master Fuel System Support	1,300	
Service - GIS Software Maintenance (ArcEditor-6 Licenses)	4,700	
Service - Internet Service Provider (ISP) DSL for Lab	1,000	
Service - Symantec Endpoint Protection (181 licenses)	2,250	
Service - County Charge-Backs for IT Services	50,000	
(Continued)		





October 1, 2016 thru September 30, 2017



Service or Item Requested	Amount Requested	Total
(02) FINANCE & IT - (Continued)		
Service - WinSvrDataCtr ALNG LicSAPk MVL 2 Proc	8,000	
Service - O365GovE3 ShrdSvr ALNG SubsVL MVL PerUsr	27,000	
Service - WinEntforSAwMDOP ALNG UpgrdSAPk MVL Pltfm	20,000	
Service - CoreCALBridgeO365 ALNG LicSAPk MVL Pltfrm UsrCAL	9,700	
Service - Microsoft SQL SQL SvrStdCore ALNG LicSAPk MVL 2LicCoreLlc	12,000	
		\$342,250
(03) HUMAN RESOURCES		
CDL Reimbursement	\$2,000	
Mileage Reimbursement - Brittany Tunison	400	
Training	5,000	
Surveillance	5,000	
Arbitration Fees	10,000	
Independent Medical Exams	8,000	
Legal Fees	125,000	
Random Drug Testing	15,000	
		\$170,400





October 1, 2016 thru September 30, 2017



Service or Item Requested	Amount Requested	Total	
(04) ADMINISTRATION			
Subscriptions (various)	\$900		
Administration Building Cleaning	6,000		
Lobbyist	23,000		
Accurate Alarm (Nightwatch)	20,000		
Radio User Fees - 800Mzh	30,000		
Auto Sentry Alarm	3,400		
Administration Building Maintenance	28,000		
DPW Projects	100,000		
Moving Road Claims	100,000		
MDEQ Underground Storage Tanks (UST) Registrations	1,500		
Legal Matters/Settlements/Deductibles	50,000		
Postage/Meter	20,000		
		\$382,800	
(14) SHELBY SERVICE CENTER			
New Chairs for Breakroom (30 chairs)	\$5,000		
60" Round Cafeteria Tables for Breakroom (6 tables)	2,000		
		\$7,000	





October 1, 2016 thru September 30, 2017



Service or Item Requested	Amount Requested	Total
(15) VEHICLE MAINTENANCE		
All Data Online Repair Manuals - All Service Centers	\$1,500	
Noregon System JPRO - Annual	9,000	
Allison DOC for Fleets - Annual	3,000	
Update Genysis Software - Annual	1,500	
Sandblast and Paint Trucks & Equipment - All Service Centers	20,000	
Contract out Major Repairs on Equipment	100,000	
Undercoat New Equipment	10,000	
Motorola Radio Maintenance	20,000	





October 1, 2016 thru September 30, 2017



Service or Item Requested	Amount Requested	Total	
(16) SUPERINTENDENTS OFFICE			
Emergency Road Repairs	\$95,000		
DEQ Compliance Fees at MCDOR Facilities	60,000		
MIOSHA Inspection & Certification at MCDOR Facilities	55,000		
Deicing Chemicals for Winter Maintenance	45,000		
Landfill Fees	70,000		
Software Maintenance Upgrades & Equipment for GPS Systems	70,000		
Safety and Training	6,000		
Snow/Patching/Mowing Contracts-Municipalities & Contractors			
Contracts Mowing - Primary	170,000		
Contracts Snow - Primary	31,000		
Contracts Sweeping - Primary	14,000		
DPW Patching - Primary	20,000		
DPW Patching - Local	10,000		
DPW Snow - Local	25,000		
Contractors Snow - Local	125,000		
Tree Removal Contract	120,000		
Contract Labor	20,000		
Emergency Repairs at Service Centers	110,000		





October 1, 2016 thru September 30, 2017



Service or Item Requested	Amount Requested	Total
(18) RIGHT OF WAY		
Land Access Subscription	\$1,500	
Contract Labor	150,000	
Condemnation Awards	250,000	
		\$401,500
(21) TRAFFIC		
Communication Pole Equipment Maintenance	\$50,000	
Traffic Signal Local Controller Software Maintenance	60,000	
Field Network Architecture - VLAN (carry over)	275,000	
Field Network Architecture - VLAN (new amount)	300,000	
FCC Frequency Protection Service	1,000	
Traffic Count Program	75,000	
Longitudinal Pavement Marking	475,000	
Special Legend Pavement Marking	175,000	
Communication Poles - Emergency UPS System (carry over)	175,000	
Connected Vehicle - DSRC Vehicle Units	33,000	
Real Time Congestion Data & Analytics (Mound & Metro Pky)	93,500	
Connected Vehicle - DSRC Infrastructure Units (Mound Road)	73,000	
Projector Screen for Board Conference Room	650	
Office Chair	250	
Projector Screen for 3rd Floor, North Conference Room	250	
		\$1,786,65





October 1, 2016 thru September 30, 2017



Service or Item Requested	Amount Requested	Total
(22) ELECTRICAL		
Replacement & Upgrades to Storm Water Pump Stations	\$250,000	
Emergency Repairs to Stormwater Pump Stations	30,000	
Cordless Drill	850	
Cordless Sawsall	850	
Utility Work Shelter Kit	750	
		\$282,450
(23) SIGN DEPARTMENT		
Annual Maintenance for Mimaki Heat Laminator	\$3,500	
Shelving	1,000	
Shop Vac	300	
Chairs	1,000	
		\$5,800





October 1, 2016 thru September 30, 2017



Service or Item Requested	Amount Requested	Total
(24) ENGINEERING		
Subscriptions & Publications	\$500	
Cell Phone GPS (Survey Equipment)	1,600	
Miscellaneous Lab/Testing Equipment Service/Calibration	6,000	
GPS Firmware Maintenance	1,800	
NRC Nuclear License for Troxler Gauges	7,500	
Dosimeter Badge Service Contract	3,000	
Environmental Contracts	20,000	
Miscellaneous Testing Services	20,000	
Construction Stakes	4,500	
Bridge Design Contracts	100,000	
Miscellaneous GIS Consulting Services	3,000	
Miscellaneous CAD Consulting Services	3,000	
Certification GIS Consulting Services	10,000	
KIP Maintenance Contract	5,000	
Miscellaneous Lab Equipment	7,000	
Miscellaneous Survey Equipment	5,000	
CAD SS3-4 Consulting Services	15,000	
ROW GIS Consulting Phase III Services	45,000	
Benchmark Monuments	3,000	
		\$260,9





October 1, 2016 thru September 30, 2017



Service or Item Requested	Amount Requested	Total
(31) PURCHASING/STOCKROOM		
Contract Labor	\$11,000	
Inventory Storage	1,000	
Chairs	500	
Emergency Fund - Non-Capital Equipment & Purchases	10,000	
		\$22,500
(32) PERMITS	20 340 340 3	
Laminator Machine Maintenance Contract	\$700	
Printing - Miscellaneous forms, permits, daily cards etc.	4,000	
		\$4,700

GRAND TOTAL	\$4,877,95
GRAND TOTAL	\$4,877,





October 1, 2016 thru September 30, 2017



ROAD MAINTENANCE COSTS

TOTAL FIELD BUDGET for:

	Primary Road	Local Road	State Trunkline	Totals
MAINTENANCE	\$5,713,500	\$6,216,000	\$2,631,893	\$14,561,393
TRAFFIC	1,499,350	460,000	561,500	2,520,850
SUPERVISION	625,000	325,000	202,000	1,152,000
TOTAL COUNTY	\$7,837,850	\$7,001,000	\$3,395,393	\$18,234,243
Total Fringe Benefits	3,000,000	2,200,000	1,000,000	6,200,000
SUBTOTAL	\$10,837,850	\$9,201,000	\$4,395,393	\$24,434,243
Total Overhead	1,950,813	1,656,180	1,098,848	4,705,841
GRAND TOTAL	\$12,788,663	\$10,857,180	\$5,494,241	\$29,140,084





October 1, 2016 thru September 30, 2017



	Activity Code & Description	Primary Road	Local Road	State Trunkline	Totals
M100	Blow-up Repair	\$0	\$0	\$0	\$0
M101	Joint & Crack Filling	150,000	150,000	35,000	335,000
M102	Replace Concrete Pavement	160,000	325,000	221,629	706,629
M103	Patrol Patching	998,000	400,000	0	1,398,000
M104	Hot Patching	80,000	90,000	20,000	190,000
M105	Sawing Pavement	25,000	50,000	8,000	83,000
M107	Grade Gravel Surface	75,000	800,000	0	875,000
M108	Patch Gravel Surface	80,000	900,000	0	980,000
M109	Surface Maintenance	50,000	100,000	0	150,000
M110	State Trunkline/Freeway Patching		0	522,000	522,000
109	SURFACE MAINTENANCE	\$1,618,000	\$2,815,000	\$806,629	\$5,239,629
M120	Dust Layer Surface	40,000	325,000	0	365,000
	CHLORIDE APPLICATION	\$40,000	\$325,000	\$0	\$365,000
M130	Blading Shoulders	210,000	40,000	11,000	261,000
M131	Berm Removal	10,000	20,000	4,000	34,000
M132	Patch Gravel Shoulder	80,000	10,000	5,000	95,000
119	SHOULDER MAINTENANCE	\$300,000	\$70,000	\$20,000	\$390,000
M140	Tree Removal	75,000	100,000	25,000	200,000
M141	Tree/Brush Trimming	100,000	100,000	20,000	220,000
M142	18 18 1 1 1 1 1 1 1 1 1 1 1 1 1 1 1 1 1	10,000	10,000	5,000	25,000
	Log Removal	2,500	2,500	0	5,000
M144	Tree Removal Contracts	40,000	80,000	0	120,000
121	TREES & SHRUBS	\$227,500	\$292,500	\$50,000	\$570,000
M150	Clean Catch Basins	50,000	45,000	36,000	131,000
M151	Repair Catch Basins	50,000	160,000	22,000	232,000
M152	Build Catch Basins	3,000	3,000	0	6,000
M153	Ditch Cleanout	125,000	445,000	4,000	574,000
M154	Powerflushing Culverts	25,000	75,000	5,000	105,000
M155		50,000	145,000	5,000	200,000
M156	Erosion Control	50,000	60,000	8,000	118,000
122	DRAINAGE STRUCTURES	\$353,000	\$933,000	\$80,000	\$1,366,000





October 1, 2016 thru September 30, 2017



	Activity Code & Description	Primary Road	Local Road	State Trunkline	Totals
M160	Full Width Litter Pickup	0	0	63,000	63,000
	Patrol Litter Pickup	35,000	12,000	5,000	52,000
	Litter Hauling Contract	6,000	6,000	12,000	24,000
124	ROADSIDE CLEANUP	\$41,000	\$18,000	\$80,000	\$139,000
M170	Swath Mowing	200,000	150,000	35,000	385,000
M171	Mowing Contracts	170,000	0	0	170,000
M172	Weedspray Contracts	0	0	0	0
126	GRASS AND WEED CONTROL	\$370,000	\$150,000	\$35,000	\$555,000
M180	Approach Sweeping	7,000	3,000	0	10,000
M181	Curb Sweeping	200,000	50,000	0	250,000
M182	Freeway Sweeping	0	0	0	0
M183	Sweeping Contracts	15,000	0	0	15,000
M184	Sweeping Disposal	35,000	8,000	0	43,000
132	SWEEPING AND FLUSHING	\$257,000	\$61,000	\$0	\$318,000
M190	R.O.W. Fence Repair	5,000	2,500	35,000	42,500
137	R.O.W. FENCE REPAIR	\$5,000	\$2,500	\$35,000	\$42,500
M200	Other Routine Maintenance	25,000	25,000	15,000	65,000
139	OTHER ROUTINE MAINTENANCE	\$25,000	\$25,000	\$15,000	\$65,000
M210	Maintain Snow Route RT	850,000	100,000	475,000	1,425,000
M211	Maintain Snow Route OT	1,200,000	180,000	535,264	1,915,264
M212	Scrape/Salt Non-Route Road RT	25,000	700,000	0	725,000
M213	Scrape/Salt Non-Route Road OT	2,000	210,000	0	212,000
M214	Erect/Remove Snow Fence	50,000	25,000	5,000	80,000
M215	Winter Maintenance Contract	40,000	0	0	40,000
	Anti-Ice System	0	0	5,000	5,000
	Night Patrol	30,000	2,000	75,000	107,000
M230	Other Winter Maintenance	12,000	20,000	400,000	432,000
141	SNOW AND ICE REMOVAL	\$2,209,000	\$1,237,000	\$1,495,264	\$4,941,264





October 1, 2016 thru September 30, 2017



	Activity Code & Description	Primary Road	Local Road	State Trunkline	Totals
M240	Bridge Repair	250,000	250,000	0	500,000
151	STRUCTURE MAINTENANCE	\$250,000	\$250,000	\$0	\$500,000
M250	Structure Painting	8,000	12,000	0	20,000
152	STRUCTURE PAINTING	\$8,000	\$12,000	\$0	\$20,000
M280	Emergency Road Maintenance	10,000	25,000	15,000	50,000
190	EMERGENCY ROAD MAINTENANCE	\$10,000	\$25,000	\$15,000	\$50,000
TOTAL	FIELD BUDGET for MAINTENANCE	\$5,713,500	\$6,216,000	\$2,631,893	\$14,561,393
M500	Replace Steel Beam Guardrail RT	150,000	120,000	90,000	360,000
	Replace Steel Beam Guardrail OT	5,000	5,000	10,000	20,000
130	GUARDRAIL AND POST	\$155,000	\$125,000	\$100,000	\$380,000
M542	Pumphouse Energy	5,000	0	0	5,000
153	PUMPHOUSE ENERGY	\$5,000	\$0	\$0	\$5,000
M510	Sign Maintenance RT	250,000	275,000	151,000	676,000
M511	Sign Maintenance OT	22,850	30,000	14,500	67,350
M512	Sign Shop Work RT	0	0	0	0
M513	Sign Shop Work OT	0	0	0	0
M514	Overhead Signs - Electrical	1,000	0	4,000	5,000
M515	Overhead Signs - Non Electrical	1,000	0	500	1,500
M516	Other Traffic Maintenance	205,000	0	50,000	255,000
160	TRAFFIC SIGNS	\$479,850	\$305,000	\$220,000	\$1,004,850
M520	Relamp Electrical Device 3 Man	75,000	0	48,000	123,000
M521	Relamp Electrical Device 2 Man	35,000	0	21,000	56,000
M522	Signal Trouble Call RT	50,000	0	15,000	65,000
M523	Signal Trouble Call OT	110,000	0	35,000	145,000
M524		100,000	0	30,000	130,000
M527	Signal Operations Adjustment	8,000	0	9,000	17,000
M528	Remove/Replace Signals	14,000	0	2,000	16,000
M529	Emergency Signal Remove/Repair RT	20,000	0	15,000	35,000
M530	Emergency Signal Remove/Repair OT	78,500	0	40,000	118,500





October 1, 2016 thru September 30, 2017



	Activity Code & Description	Primary Road	Local Road	State Trunkline	Totals
M531	Install Signals	10,000	0	5,000	15,000
M532	Signal Shop Work	0	0	0	0
M533	Signal Modernization	0	0	0	0
M540	Signal Energy	330,000	10,500	1,500	342,000
161	TRAFFIC SIGNALS	\$830,500	\$10,500	\$221,500	\$1,062,500
M550	Traffic Counter Maintenance	2,000	10,000	0	12,000
239	TRAFFIC COUNTER MAINTENANCE	\$2,000	\$10,000	\$0	\$12,000
M560	Paint Guidelines RT	20,000	1,000	0	21,000
M561	Paint Guidelines OT	0	0	0	0
M562	Pavement Messages RT	5,000	8,000	0	13,000
M563	Pavement Messages OT	0	0	0	0
162	PAVEMENT MARKINGS	\$25,000	\$9,000	\$0	\$34,000
M570	Delineator Maintenance RT	2,000	500	10,000	12,500
M571	Delineator Maintenance OT	0	0	0	0
164	DELINEATOR MAINTENANCE	\$2,000	\$500	\$10,000	\$12,500
M580	Attenuator Maintenance RT	0	0	10,000	10,000
M581	Attenuator Maintenance OT	0	0	0	0
165	ATTENUATOR MAINTENANCE	\$0	\$0	\$10,000	\$10,000
TOTAL	. FIELD BUDGET for TRAFFIC	\$1,499,350	\$460,000	\$561,500	\$2,520,850





October 1, 2016 thru September 30, 2017



CONSTRUCTION - PRIMARY ROADS and BRIDGES

1	Design	R.O.W	Construction Engineering	Contract	Sign & Signal	Totals & Financing
W. O. Dequ	uindre Roa	d - Burning Bush	to Utica Road (NO	C 60% - HM 40%		
Reconstruct a		- 11/2-11				
NC				505,560		505,560
HM				337,040		337,040
Total				842,600		842,600
					MCDR	842,600
W O Dear	uindre Roa	d - Long Lake to	Burning Bush (NC	60% - HM 40%)		
Reconstruct a		u - Long Lake to	Duffing Dusir (IVC	00/0-11W1 40/0/		
NC			90,000	660,000		750,000
HM			60,000	440,000		500,000
Total			150,000	1,100,000		1,250,000
					MCDR	1,250,000
W. O. Garf	ield - Utica	Road to 15 Mile	Road			
Rehabiliation						
НМ			132,000	1,100,000		1,232,000
					STU	880,000
					FRASER	176,000
					MCDR	176,000
		Millar to 17 Mile	Road			
Capital Preve	ntative Maii	ntenance				
НМ			152,000	1,015,000		1,167,000
					STU	812,000
					MCDR	355,000





October 1, 2016 thru September 30, 2017



CONSTRUCTION - PRIMARY ROADS and BRIDGES

	Design	R.O.W	Construction Engineering	Contract	Sign & Signal	Totals & Financing
W.O. N Resurface	Metropolitan Par	kway Service D	rive at Conrail			
НМ	30,000		55,000	500,000		585,000
				STERLI	NG HEIGHTS MCDR	292,500 292,500
	Mound Road SB reventative Maint		lile Road			
НМ			185,000	1,540,000		1,725,000
				STERLI	NHPP NG HEIGHTS MCDR	1,232,000 246,500 246,500
	orth Avenue - M	-59 to 21 Mile	Road (NC 60% - H)	M 40%) - (Carry-		
NC			450,000	3,000,000		3,450,000
НМ			300,000	2,000,000		2,300,000
Total			750,000	5,000,000		5,750,000
					TEDFC	4,600,000
				M	ACOMB TWP	575,000
					MCDR	575,000





October 1, 2016 thru September 30, 2017



CONSTRUCTION - PRIMARY ROADS and BRIDGES

0	Design	R.O.W	Construction Engineering	Contract	Sign & Signal	Totals & Financing
		l. of 21 Mile Ro	oad to 23 Mile Road	(NC 60% - HM 4	0%)	
Keconstru	uct/Roundabout					
NC	180,000					180,000
HM	120,000					120,000
Total	300,000					300,000
				MA	COMB TWP	150,000
					MCDR	150,000
НМ			450,000	3,750,000		4,200,000
					WARREN	2,100,000
					MCDR	2,100,000
W.O. S Rehabilit		of 15 Mile Road	l to Metropolitan Pa	rkway		
НМ	235,000		403,000	3,356,798		3,994,798
					STU	2,685,438
				STERLIN	G HEIGHTS	654,680
					MCDR	654,680





October 1, 2016 thru September 30, 2017



CONSTRUCTION - PRIMARY ROADS and BRIDGES

	Design	R.O.W	Construction Engineering	Contract	Sign & Signal	Totals & Financing
	hook Road at C	linton Harrisor	n Drain - (Carry-ove	r <u>)</u>		
НМ			280,000	1,865,000		2,145,000
				LOG	CAL BRIDGE MCDR	1,771,500 373,500
W.O. 2 Rehabilita	1 Mile Road - So ute	choenherr to G	arfield			
НМ	100,500		172,500	1,437,500		1,710,500
					STU	1,150,000
				MA	COMB TWP	140,125
				S	HELBY TWP	140,125
					MCDR	280,250
The Property of the	3 Mile Road - N ct and Widen	orth Avenue to	Fairchild (NC 60%	- HM 40%) - (Ca	rry-over)	
NC	252,000	600,000	540,000	3,600,000		4,992,000
НМ	168,000	400,000	360,000	2,400,000		3,328,000
Total	420,000	1,000,000	900,000	6,000,000		8,320,000
					TEDFC	5,520,000
				MA	COMB TWP	1,400,000
					MCDR	1,400,000





October 1, 2016 thru September 30, 2017



CONSTRUCTION - PRIMARY ROADS and BRIDGES

	Design	R.O.W	Construction Engineering	Contract	Sign & Signal	Totals & Financing	
Not the Control of the	5 Mile Road at F Roundabout	Komeo Plank - (Carry-over)				
НМ			97,500	650,000		747,500	
				MA	ACOMB TWP MCDR	373,750 373,750	
W.O. 2 Bridge Rep	9 Mile Road x H blacement	ealy Brook Dra	<u>in</u>				
HM 60,000	60,000	10,000	105,000	700,000		875,000	В
					MCDR	875,000	
W.O. 2 Bridge Rep	9 Mile Road x C	amp Brook Dra	ain				
НМ	55,000	10,000	97,500	650,000		812,500	
					MCDR	812,500	5
W.O. 2 County W	2017 Bridge Insp Vide	ection - Primar	Y				
НМ				75,000		75,000	В
					MCDR	75,000	





October 1, 2016 thru September 30, 2017



CONSTRUCTION - PRIMARY ROADS and BRIDGES

	Design	R.O.W	Construction Engineering	Contract	Sign & Signal	Totals & Financing
W. O.	2017 MDOT Fi	nal Accountings				
County		-				
НМ				100,000		100,000
					MCDR	100,000
	2017 Pavement	Preservation - Pr	imary			
County	wide					
НМ	50,000		150,000	1,500,000		1,700,000
					MCDR	1,700,000
W.O.	2017 Rural Road Wide	d Resurfacing				0
НМ	19,440		33,560	324,000		377,000
					STR	259,200
					MCDR	117,800
W. O.	2017 Survey & I	<u>Design</u>				
County	Wide					
НМ	300,000					300,000
					MCDR	300,000





October 1, 2016 thru September 30, 2017



CONSTRUCTION - PRIMARY ROADS and BRIDGES

	Design	R.O.W	Construction Engineering	Contract	Sign & Signal	Totals & Financing
W.O.	2017 Guardrail I Wide	nstallation				
НМ	23,000		18,000	225,000		266,000
					MCDR	266,000
W.O.	2017 Signal Mod Wide	lernizations				
НМ	27,000		29,000	360,000	180,000	596,000
					MCDR	596,000
W.O.	2017 New Signal Wide	<u>s</u>				
НМ	9,000		10,000	120,000	60,000	199,000
					MCDR	199,000
W.O.	2017 LED Retro Wide	<u>fit</u>				
НМ	23,000		36,000	225,000		284,000
					MCDR	284,000





October 1, 2016 thru September 30, 2017



CONSTRUCTION - PRIMARY ROADS and BRIDGES

	Design	R.O.W	Construction Engineering	Contract	Sign & Signal	Totals & Financing
W.O.	2017 Soil Boring Wide	<u>s</u>				
НМ	3,000		4,000	23,000		30,000
					MCDR	30,000
	2016 Safety Proje ld, 12 Mile, 23 Mile		r)			
НМ	68,000		12,000	75,000		155,000
					HSIP	75,000
					MCDR	80,000
	2016 Safety Proje lyke, Schoenherr, Hay					
НМ	58,000		11,000	64,000		133,000
					HSIP	64,000
					MCDR	69,000
	2016 Safety Proje , 14 Mile, 18 Mile,					
НМ	64,000		12,000	70,000		146,000
					HSIP	70,000
					MCDR	76,000





October 1, 2016 thru September 30, 2017



CONSTRUCTION - PRIMARY ROADS and BRIDGES

Design	R.O.W	Construction Engineering	Contract	Sign & Signal	Totals & Financing
W. O. 2016 Congestion		Air Quality - (Carry-	over)		
Communications Load D	Distribution				
НМ		134,000	1,337,000		1,471,000
				CMAQ MCDR	1,215,000
НМ		43,000	426,000		469,000
1101		13,000	420,000	CMAQ	387,000
				MCDR	82,000
W. O. 2016 Congesti	on Mitigation &	Air Quality - (Carry-	over)		
Wireless Interconnect					
НМ		28,000	273,000		301,000
				CMAQ	248,000
				MCDR	53,000





October 1, 2016 thru September 30, 2017



CONSTRUCTION - PRIMARY ROADS and BRIDGES

	Design	R.O.W	Construction Engineering	Contract	Sign & Signal	Totals & Financing
	2017 Congestion	A CONTRACT OF STREET	Air Quality			
Traffic	Signat Optimizatio	713				
НМ				623,000		623,000
					CMAQ	623,000
W. O.	2017 Congestion	n Mitigation &	Air Quality			
Traffic	Signal Upgrades - 1	19 Mile Road and	Kelly			
НМ	28,000		10,000	61,000		99,000
					CMAQ	61,000
					MCDR	38,000
W. O.	2017 Congestion	n Mitigation & .	Air Quality			
	Surveillance Came					
НМ	21,000		8,000	46,000		75,000
					CMAQ	46,000
					MCDR	29,000
W. O.	2017 Congestion	n Mitigation & .	Air Quality			
	s Interconnect					
НМ	16,000		6,000	36,000		58,000
					CMAQ	36,000
					MCDR	22,000





October 1, 2016 thru September 30, 2017



CONSTRUCTION - PRIMARY ROADS and BRIDGES

	Design	R.O.W	Construction Engineering	Contract	Sign & Signal	Totals & Financing
	2017 Congestion		Air Quality			
НМ	50,000		28,000	174,000		252,000
					CMAQ MCDR	174,000 78,000
	2017 Congestior Traffic Managem					
НМ	35,000		20,000	385,000		440,000
					CMAQ MCDR	385,000 55,000
	Signal Upgrades re at 25 Mile	- RCOC				
НМ				50,000		50,000
					MCDR	50,000





October 1, 2016 thru September 30, 2017



CONSTRUCTION - PRIMARY ROADS and BRIDGES

Design	R.O.W	Engineering	Contract	Sign & Signal	Financing
W. O. 2017 Traffic O					
TOC Operations, Mainte	nance and Equipr	nent			
НМ			2,375,000		2,375,000
				CMAQ	1,900,000
				MCDR	475,000

TOTALS . . . PRIMARY ROADS and BRIDGES

\$1,994,940 \$1,020,000 \$4,522,060 \$38,453,898 \$240,000 \$46,230,898





October 1, 2016 thru September 30, 2017



CONSTRUCTION - LOCAL ROADS and BRIDGES

	Design	R-O-W	Constr Engineering	Contract	Sign & Signal	Totals & Financing
	Fairchild & Or avel/Resurface	no - 24 Mile to	26 Mile			
НМ	296,000	50,000	504,000	3,700,000		4,550,000
	MACOMB TWF		ACOMB TWP MCDR	2,730,000 1,820,000		
W. O. Pave Gra		lorth of 25 Mi	le to Price Brook D	rain - (Carry-over	ì	
НМ			112,500	750,000		862,500
				M	ACOMB TWP	258,750
				SHELBY TWP		258,750
					MCDR	345,000
	Mt. Vernon - S eplacement	tony Creek				
НМ	55,000	5,000	82,500	550,000		692,500
				LO	CAL BRIDGE	522,500
					MCDR	170,000
7 7 7	South Lakesho eplacement	re x Canal - (C	Carry-over)			
НМ			129,400	862,100		991,500
				LO	CAL BRIDGE	767,000
					CAL BRIDGE RRISON TWP	767,000 112,250





October 1, 2016 thru September 30, 2017



CONSTRUCTION - LOCAL ROADS and BRIDGES

Design	R-O-W	Constr Engineering	Contract	Sign & Signal	Totals & Financing	
W. O. 28 Mile Road Bridge Replacement	l x N. Branch C	linton River				
HM 10,000		450,000	3,250,000		3,710,000	В
				MCDR	3,710,000	
W. O. 31 Mile Road Bridge Replacement	x Stony Creek		250.000		400.000	-
НМ		50,000	350,000		400,000	
				MCDR	400,000	
W. O. 33 Mile Road Intersection Improveme						
NC 200,000					200,000	
				MCDR	200,000	
W. O. 2017 - Bridge County Wide	Inspection - Loc	cal				
НМ			75,000		75,000	В
				MCDR	75,000	





October 1, 2016 thru September 30, 2017



CONSTRUCTION - LOCAL ROADS and BRIDGES

Design	R-O-W	Constr Engineering	Contract	Sign & Signal	Totals & Financing
W. O. 2017 Limest	one Program - Loca	1			
НМ			1,170,000		1,170,000
				TOWNSHIPS MCDR	117,000 1,053,000
W. O. 2017 Pavemo	ent Preservation - L	<u>ocal</u>			
HM 50,000		150,000	1,500,000		1,700,000
				MCDR	1,700,000
W. O. 2017 Subdiv	ision Reconstruction	<u>on</u>			
HM 224,000		480,000	3,296,000		4,000,000
				TOWNSHIPS MCDR	2,000,000