



October 1, 2015 thru September 30, 2016



## INDEX

Description	Pages
RESOLUTION	
2015/2016 Budget by Category	1 - 2
2015/2016 Budget Resolution	3 - 5
County Road System Mileage	6
REVENUES	
Michigan Transportation Funds	7
<b>EXPENDITURES</b>	
Equipment and Capital Projects	8 - 14
Memberships and Conferences	15 - 20
Special Requests	21 - 28
Road Maintenance by Cost Activity	29 - 33

# CONSTRUCTION PROGRAM

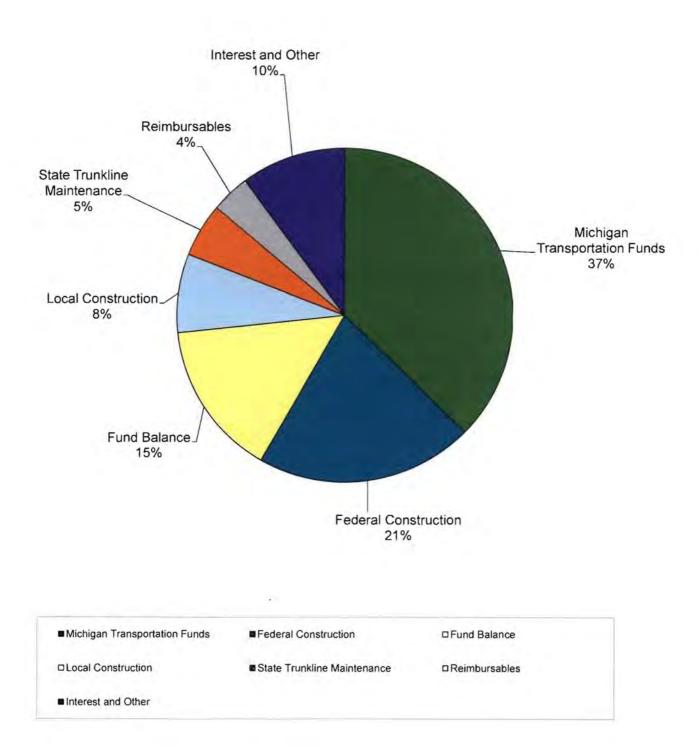
Construction Program with Financing	34 - 51
-------------------------------------	---------







# 2015/2016 Budgeted Revenues by Category

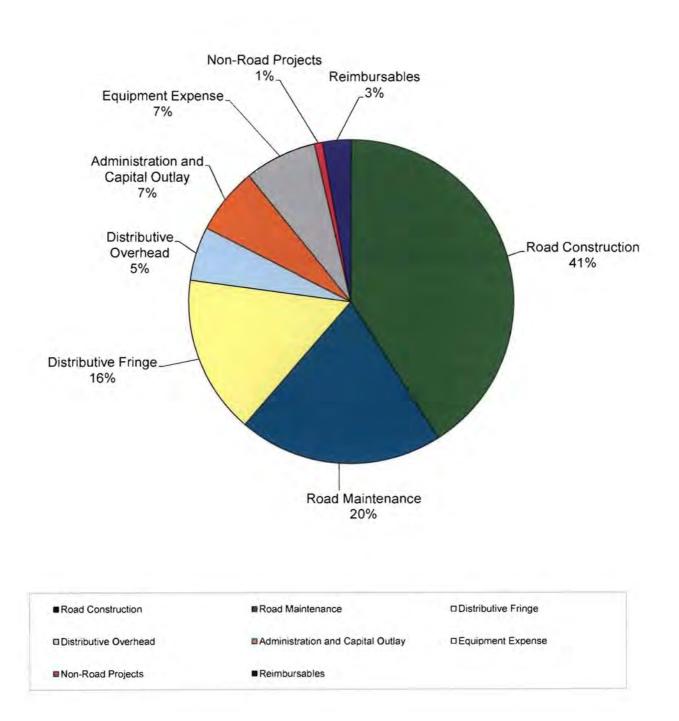








# 2015/2016 Budgeted Expenditures by Category





#### GENERAL APPROPRIATIONS ACT

BE IT RESOLVED, that revenues for the fiscal year commencing October 1, 2015 and ending September 30, 2016 are hereby appropriated by account consistent with the Uniform Chart of Accounts prescribed by the Department of Treasury, as follows:

Account No.	Description	2013/2014 Actual	2014/2015 Original Budget	2015/2016 Original Budget
490.000	Permit Fees	\$275,310	\$420,000	\$472,500
491.000	Tap-in Fees	750	1,200	1,200
493.000	Cab Card Fees	52,900	50,000	50,000
494.000	Review for Site Plan Fee	12,900	12,000	15,000
510.000	Grants	0	0	0
511.000	Federal Construction Projects	16,980,171	29,549,580	19,242,070
535.000	Other Federal Funds	0	0	0
546.000	Michigan Transportation Fund	36,609,548	36,561,000	37,762,000
546.000	Build Michigan Fund	1,336,857	1,332,000	1,350,000
547.000	Local Bridge Fund	609,908	2,883,250	2,768,300
583.001	Cities	150,582	610,650	505,500
583.004	Townships	3,257,876	5,283,893	7,439,850
608.000	Subdivision Inspection	99,468	100,000	200,000
609.000	Driveway Installation Fees	7,654	15,000	15,000
610.000	Sundry Accounts Receivable	1,467,610	2,244,000	2,510,000
627.000	State Trunkline Maintenance	7,205,764	5,485,470	5,485,470
628.000	State Non-Maintenance	1,398,716	650,000	650,000
650.000	Material Handling Fees	0	0	0
665.000	Interest Earned	91,534	146,166	143,622
669.000	Equipment Rental Credits	5,671,028	7,042,250	7,038,192
673.000	Sales of Property and Equipment	79,836	91,000	91,000
680.000	Other Construction Contributions	10,082	0	40,000
685.000	Accident Recovery	208,385	100,000	100,000
690.000	Depreciation Credits	2,697,380	3,124,000	3,234,000
696.000	Capital Projects Fund Transfer	0	0	0
	Miscellaneous Revenue	9,904	2,750	2,750
OTAL REVEN	JUES - COUNTY ROAD FUND	\$78,234,165	\$95,704,209	\$89,116,454





October 1, 2015 thru September 30, 2016



#### **GENERAL APPROPRIATIONS ACT**

AND, BE IT FURTHER RESOLVED, that expenditures for the fiscal year commencing October 1, 2015 and ending September 30, 2016 are hereby appropriated on an activity basis consistent with the Uniform Chart of Accounts prescribed by the Department of Treasury, as follows:

Activity No.	Description	2013/2014 Actual	2014/2015 Original Budget	2015/2016 Original Budget
451	Primary Road Construction	\$1,729,723	\$9,940,421	\$6,750,800
459	Primary Road Heavy Maintenance	14,685,042	28,779,978	19,481,400
460	Primary Bridge Heavy Maintenance	4,082,767	160,000	2,138,008
467	Primary Road Maintenance	7,285,738	10,653,100	10,658,100
481	Local Road Construction	0	50,000	1,445,108
489	Local Road Heavy Maintenance	4,654,925	7,833,402	8,909,000
490	Local Bridge Heavy Maintenance	89,416	3,220,480	4,101,613
494	Local Drain Assessment	46,461	110,000	110,000
497	Local Road Maintenance	4,956,292	7,234,050	7,234,250
505	Sundry Accounts Receivable	1,236,620	2,205,500	2,205,500
507	Subdivision Inspection	34,352	60,000	95,000
508	Permit Inspection	154,478	225,000	250,000
510	Direct Equipment	3,299,391	4,000,000	4,170,700
511	Indirect Equipment	1,617,230	1,964,850	2,143,000
512	Operating Equipment	1,099,417	1,245,000	1,245,000
513	Fringe Benefits	15,633,128	17,454,700	16,607,372
514	Distributive	4,626,159	5,359,636	5,627,485
515	Administration	(62,872)	724,935	694,330
516	Engineering	1,115,516	1,119,561	1,136,795
517	State Trunkline Maintenance	3,159,469	3,088,376	3,493,893
518	State Non-Maintenance	1,365,159	452,500	452,500
521	Non-Road Projects	646,080	125,000	675,530
901	Capital Outlay	3,567,282	3,966,993	5,116,708
902	Capital Projects Fund	90,368	146,166	143,622
906	Bond and Note Payments	13,985	24,666	21,622
TOTAL EXPER	NDITURES -			
C	COUNTY ROAD FUND	\$75,126,126	\$110,144,314	\$104,907,336
BUDGETED N	VET REVENUES (EXPENDITURES)	\$3,108,039	(\$14,440,105)	(\$15,790,882)
ACCUMULAT	ED AVAILABLE FUND BALANCE			
FROM PRIC	DR YEARS - PROJECTED			56,897,283
PROJECTED H	FUND BALANCE AT END OF BUDGET YE	AR		\$41,106,401





October 1, 2015 thru September 30, 2016



### GENERAL APPROPRIATIONS ACT

Activity No.	Description	2013/2014 Actual	2014/2015 Original Budget	2015/2016 Original Budget
677	General Liability Fund	424,233	350,000	450,000
TOTAL EXPENI				
GI	ENERAL LIABILITY FUND	424,233	350,000	450,000
902	Capital Projects Fund	0	0	0
TOTAL EXPENI				
CA	APITAL PROJECTS FUND	0	0	0
665.000	Interest Earned	16,300	10,000	12,000
699.000	Transfer-In Control	0	0	0
TOTAL REVEN	UES -			
GI	ENERAL LIABILITY FUND	16,300	10,000	12,000
665.000	Interest Earned	2,399	1,500	1,800
699.000	Transfer-In Control	123,545	146,166	143,622
TOTAL REVEN				
CA	APITAL PROJECTS FUND	125,944	147,666	145,422





October 1, 2015 thru September 30, 2016



## 2015 - 2016 STATISTICS

#### I - ROAD MILES

County-Wide Primary Mileage	425.64	miles
County-Wide Local Mileage	1,280.03	miles
State Trunkline Actual C/L Mileage	210.11	miles

#### II - FEDERAL AID MILES

Federal Aid Urban Primary Mileage	350.15	miles
Federal Aid Urban Local Mileage	1,071.64	miles

#### III - LANE MILES

State Trunkline Lane Miles Maintained by MCDOR	662.35	miles
--	--------	-------

#### NUMBER OF STRUCTURES MAINTAINED by MACOMB COUNTY DEPARTMENT OF ROADS

Bridges	216	bridges
County Primary System	100	structures
County Local System	116	structures
Bridges Closed to Traffic	1	
Bridges Posted	6	

#### NUMBER OF DRAINAGE STRUCTURES 20' - 0" or LESS

Drainage Structures - Total	521
Drainage Structures Closed to Traffic	2
Drainage Structures Posted	1

#### EXTERNAL FORMULA DISTRIBUTION, ACT 51, P.A. 1951 AS AMENDED

Michigan Department of Transportation	39.10%
Counties	39.10%
Cities	21.80%



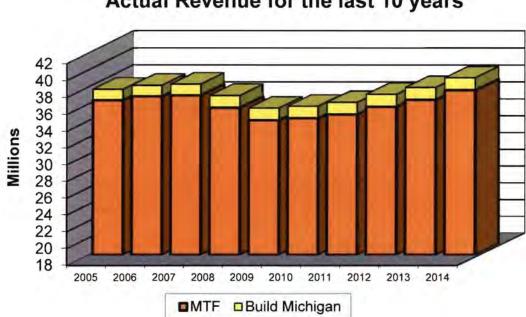




# **MICHIGAN TRANSPORTATION FUNDS**

Fiscal Year 2015/2016 Budget

	Gas & Weight Funds	Build Michigan Funds
October	\$2,690,000	\$112,500
November	3,052,000	\$112,500
December	2,890,000	\$112,500
January	3,380,000	\$112,500
February	3,875,000	\$112,500
March	3,035,000	\$112,500
April	3,150,000	\$112,500
May	3,050,000	\$112,500
June	3,250,000	\$112,500
July	2,860,000	\$112,500
August	3,240,000	\$112,500
September	3,280,000	\$112,500
Engineering	10,000	0
	\$37,762,000	\$1,350,000



# Actual Revenue for the last 10 years







### EQUIPMENT and CAPITAL PROJECTS

#### SUMMARY

#### CAPITALIZED EQUIPMENT:

901	937.000	Software Maintenance	\$7,000
901	976.000	Numbered Equipment - Unlicensed	554,650
901	977.000	Shop Equipment	32,000
901	980.000	Office Equipment	7,500
901	980.002	Computer Hardware	70,000
901	980.003	Computer Software	244,000
901	981.000	Numbered Equipment - Licensed	3,179,881
TOTAL CA	PITALIZED	EQUIPMENT	\$4,095,031

# NON-CAPITALIZED EQUIPMENT:

	728.010	Office Machines	1,200
	728.020	Office Furniture	\$1,000
	728.040	IS Supplies	\$1,200
	728.050	Computer Equipment	75,500
	728.060	Computer Software	5,000
	728.090	Shop Equipment	7,100
	729.000	Engineering Supplies	4,500
	735.000	Shop Supplies	2,300
	737.000	Supplies for Signs	1,200
	779.000	Parts/Supplies for Equipment	4,600
	817.000	Outside Consulting Services	125,000
N	-CAPITAL	IZED EQUIPMENT	\$228,600

#### TOTAL NON-CAPITALIZED EQUIPMENT

#### CAPITAL PROJECTS:

901	975.xxx	Capital Improvements-Srvc Cntrs	100,000
901	975.016	Buildings - Salt Storage-Washington	34,100
901	975.021	Buildings - Washington Srvc Cntr	11,350
901	975.022	Buildings - New Haven	21,000
901	975.031	Buildings - Mound Road Salt Dome	6,000
901	975.042	Buildings - Shelby Service Center	154,000
901	979.xxx	Yard & Storage - Service Centers	75,000
TOTAL CA	PITAL PRO	JECTS	\$401,450

#### TOTAL EQUIPMENT and CAPITAL PROJECTS \$4,725,081





October 1, 2015 thru September 30, 2016

### EQUIPMENT AND CAPITAL PROJECTS

				Account
		Trade-In	Cost	Number
	(02) FINANCE AND M.I.S.			
2	Printers		\$1,000	728.050
15			15,000	728.050
7	Laptop Upgrades		11,000	728.050
5	CAD Workstation Upgrades		10,000	728.050
1	Network Project - Hardware Infrastructure		10,000	980.002
10			10,000	728.050
1	Technology Contingency		40,000	980.002
2	Fujitsu 7160 (Engineering)		2,000	728.050
1	Wireless Network for Mechanics (Clinton Township)		20,000	980.002
2	Wireless Printer for Mechanics (Clinton Township)		2,000	728.050
	Scanners and Printers		10,000	728.050
1	Precision Computer Solutions		80,000	980.003
1	Vulnerability Testing		6,000	980.003
1	Document Imaging Solution (replace DocuSphere)		80,000	980.003
1	FuelMaster Fuel System Upgrade (Vehicle Maintenance)		50,000	980.003
5	Misc. Desktop Software (Adobe, Visio, Etc)		5,000	728.060
4	GIS ArcEditor (Engineering)		28,000	980.003
		-	\$380,000	
2	(04) ADMINISTRATION			
1	Ford Fusions (to replace two oldest cars - assignment to be determined) Projector/Screen for Administration Conference Room Tractor		\$41,000 1,200	981.000 728.010
1			1,200 2,600	
1	Projector/Screen for Administration Conference Room		1,200	728.010
1	Projector/Screen for Administration Conference Room Tractor (11) WASHINGTON TOWNSHIP SERVICE CENTER		1,200 2,600 \$44,800	728.010 976.000
1	Projector/Screen for Administration Conference Room Tractor <i>(11) WASHINGTON TOWNSHIP SERVICE CENTER</i> F150 Pick-up Trucks	=	1,200 2,600 \$44,800 \$61,620	728.010 976.000 981.000
1 3 1	Projector/Screen for Administration Conference Room Tractor <i>(11) WASHINGTON TOWNSHIP SERVICE CENTER</i> F150 Pick-up Trucks Grade-All	6658	1,200 2,600 \$44,800 \$61,620 375,000	728.010 976.000 981.000 981.000
100	Projector/Screen for Administration Conference Room Tractor (11) WASHINGTON TOWNSHIP SERVICE CENTER F150 Pick-up Trucks Grade-All Tandem Axle Dump Truck	6658 1762	1,200 2,600 \$44,800 \$61,620 375,000 130,000	728.010 976.000 981.000 981.000 981.000
100	Projector/Screen for Administration Conference Room Tractor (11) WASHINGTON TOWNSHIP SERVICE CENTER F150 Pick-up Trucks Grade-All Tandem Axle Dump Truck Wing Plow for Above		1,200 2,600 \$44,800 \$61,620 375,000 130,000 20,000	728.010 976.000 981.000 981.000 981.000 976.000
100	Projector/Screen for Administration Conference Room Tractor (11) WASHINGTON TOWNSHIP SERVICE CENTER F150 Pick-up Trucks Grade-All Tandem Axle Dump Truck Wing Plow for Above UB Blade, Salt Spreader, Tailgate Tank for Above		1,200 2,600 \$44,800 \$61,620 375,000 130,000 20,000 80,000	728.010 976.000 981.000 981.000 981.000 976.000 976.000
100	Projector/Screen for Administration Conference Room Tractor (11) WASHINGTON TOWNSHIP SERVICE CENTER F150 Pick-up Trucks Grade-All Tandem Axle Dump Truck Wing Plow for Above UB Blade, Salt Spreader, Tailgate Tank for Above Hot Box	1762	1,200 2,600 \$44,800 \$61,620 375,000 130,000 20,000 80,000 25,000	728.010 976.000 981.000 981.000 981.000 976.000 976.000 981.000
1 1 1 1 1 1	Projector/Screen for Administration Conference Room Tractor (11) WASHINGTON TOWNSHIP SERVICE CENTER F150 Pick-up Trucks Grade-All Tandem Axle Dump Truck Wing Plow for Above UB Blade, Salt Spreader, Tailgate Tank for Above Hot Box Plate Compactor	1762 6561	1,200 2,600 \$44,800 \$61,620 375,000 130,000 20,000 80,000 25,000 2,500	728.010 976.000 981.000 981.000 981.000 976.000 981.000 981.000 976.000
1 1 1 1 1 2	Projector/Screen for Administration Conference Room Tractor (11) WASHINGTON TOWNSHIP SERVICE CENTER F150 Pick-up Trucks Grade-All Tandem Axle Dump Truck Wing Plow for Above UB Blade, Salt Spreader, Tailgate Tank for Above Hot Box Plate Compactor Solar Powered Arrowboard, Trailer Mounted	1762	1,200 2,600 \$44,800 \$61,620 375,000 130,000 20,000 80,000 25,000 2,500 8,000	728.010 976.000 981.000 981.000 976.000 976.000 981.000 981.000 981.000
1 1 1 1 1 2 1	Projector/Screen for Administration Conference Room Tractor (11) WASHINGTON TOWNSHIP SERVICE CENTER F150 Pick-up Trucks Grade-All Tandem Axle Dump Truck Wing Plow for Above UB Blade, Salt Spreader, Tailgate Tank for Above Hot Box Plate Compactor Solar Powered Arrowboard, Trailer Mounted New Computer for Assistant Foreman	1762 6561	1,200 2,600 \$44,800 \$61,620 375,000 130,000 20,000 80,000 25,000 2,500 8,000 1,000	728.010 976.000 981.000 981.000 976.000 976.000 981.000 976.000 981.000 728.050
1 1 1 1 2 1 1	Projector/Screen for Administration Conference Room Tractor (11) WASHINGTON TOWNSHIP SERVICE CENTER F150 Pick-up Trucks Grade-All Tandem Axle Dump Truck Wing Plow for Above UB Blade, Salt Spreader, Tailgate Tank for Above Hot Box Plate Compactor Solar Powered Arrowboard, Trailer Mounted New Computer for Assistant Foreman 25" Computer Screen Monitor	1762 6561	1,200 2,600 \$44,800 \$61,620 375,000 130,000 20,000 80,000 25,000 2,500 8,000 1,000 250	728.010 976.000 981.000 981.000 976.000 976.000 981.000 976.000 981.000 728.050 728.050
1 1 1 1 1 2 1	Projector/Screen for Administration Conference Room Tractor (11) WASHINGTON TOWNSHIP SERVICE CENTER F150 Pick-up Trucks Grade-All Tandem Axle Dump Truck Wing Plow for Above UB Blade, Salt Spreader, Tailgate Tank for Above Hot Box Plate Compactor Solar Powered Arrowboard, Trailer Mounted New Computer for Assistant Foreman	1762 6561	1,200 2,600 \$44,800 \$61,620 375,000 130,000 20,000 80,000 25,000 2,500 8,000 1,000	728.010 976.000 981.000 981.000 976.000 976.000 981.000 976.000 981.000 728.050





October 1, 2015 thru September 30, 2016



#### EQUIPMENT AND CAPITAL PROJECTS

					Account
			Trade-In	Cost	Number
		(12) NEW HAVEN SERVICE CENTER			
*	3	F150 Pick-up Trucks		\$61,620	981.000
	1	John Deere Grader	6205	255,000	981.000
	1	Tandem Axle Dump Truck		130,000	981.000
	1	Wing Plow for Above		20,000	976.000
	1	UB Blade, Salt Spreader, Tailgate Tank for Above		80,000	976.000
	I	F250 Pick-up Truck with Plow	123604	35,000	981.000
	1	750 Gallon Water Tank on Skid		12,000	976.000
	1	New Computer for Assistant Foreman		1,000	728.050
	1	25" Computer Screen Monitor		250	728.050
	1	16" Chain Saw		900	976.000
	1			\$595,770	
		(13) CLINTON TOWNSHIP SERVICE CENTER			
	2	F150 Pick-up Trucks		\$41,080	981.000
	1	Tandem Axle Dump Truck	1754	130,000	981.000
	1	Wing Plow for Above		20,000	976.000
	1	UB Blade, Salt Spreader, Tailgate Tank for Above		80,000	976.000
	1	John Deere Loader with 5 yd Bucket and Scale	6502		981.000
	1	John Deele Loader with 5 ye bucket and beate	0002	275,000	901.000
	1	F250 4x4 Pick-up Truck with Plow	1272	275,000 35,000	981.000
	1.0				
	1	F250 4x4 Pick-up Truck with Plow		35,000	981.000
	1 2	F250 4x4 Pick-up Truck with Plow Solar Powered Arrowboard, Trailer Mounted	1272	35,000 16,000	981.000 981.000
	1 2 1	F250 4x4 Pick-up Truck with Plow Solar Powered Arrowboard, Trailer Mounted F450 with 12' Stake Body	1272	35,000 16,000 65,000	981.000 981.000 981.000
	1 2 1	F250 4x4 Pick-up Truck with Plow Solar Powered Arrowboard, Trailer Mounted F450 with 12' Stake Body New Computer for Assistant Foreman	1272	35,000 16,000 65,000 1,000	981.000 981.000 981.000 728.050





October 1, 2015 thru September 30, 2016



#### EQUIPMENT AND CAPITAL PROJECTS

			Trade-In	Cost	Account Number
		(14) SHELBY TOWNSHIP SERVICE CENTER			
÷	1	F150 Pick-up Truck		\$20,540	981.000
*	1	Gap Vax		397,071	981.000
	1	Loader with 5 yd Bucket and Scale	6506	275,000	981.000
	1	Tandem Axle Dump Truck	1515	130,000	981.000
	1	Wing Plow for Above		20,000	976.000
	1	UB Blade, Salt Spreader, Tailgate Tank for Above		80,000	976.000
	1	F150 Pick-up Truck with Tool Box and Light Bar	123604	26,000	981.000
	1	F150 Pick-up Truck with Tool Box and Light Bar	125308	26,000	981.000
	1	Pole Saw - Stihl HT131 Pole Pruner		800	976.000
	1	New Computer for Assistant Foreman		1,000	728.050
	1	25" Computer Screen Monitor		250	728.050
	1	Back Pack Blower - Stihl BR600 Magnum		500	976.000
				\$977,161	

#### (15) VEHICLE MAINTENANCE

981,000
977.000
728.090
728.090
728,090
728.090

#### (16) SUPERINTENDENTS OFFICE

10 GPS Units for Maintenance Vehicles

\$10,000 976.000 \$10,000





October 1, 2015 thru September 30, 2016



#### EQUIPMENT AND CAPITAL PROJECTS

	Account
Trade-In Cost	Number
(21) TRAFFIC	
1 1/2 Ton Pickup with Beacons and Arrow Bar 120803 \$23,	00 981.000
	00 779.000
	000 981.000
	900 779.000
1 Distance Measuring Instrument (DMI)	500 779.000
그는 것은 것은 것은 것은 것을 가지 않는 것을 하면 것을 수 없는 것을 수 없는 것을 수 있는 것을 하는 것을 수 있는 것을 수 있다. 것을 것 같이 같이 같이 것을 수 있는 것을 수 있는 것을 수 있는 것을 수 있는 것 같이 않았다. 것 같이 것 같이 같이 않는 것 같이 않았다. 것 같이 같이 같이 않았다. 것 같이 같이 않았다. 것 같이 않았다. 것 같이 것 같이 않았다. 것 같이 않았다. 것 않았다. 않았다. 것 않았다. 않았다. 않았다. 않았다. 않았다. 않았다. 것 않았다. 않았다. 않았다. 않았다. 않았다. 것 않았다. 않았다. 않 않 않았다. 않 않 않았다. 않았다. 않았다. 않	000 981.000
	900 779.000
Distance Measuring Instrument (DMI)	500 779.000
	200 728.040
\$77,	
(22) ELECTRICAL SHOP	ata bao dita
1 F750 33,000 GVWR Chassis with Aerial Bucket and Generator 101603 \$210,	
	000 976.000
675102/675202	
	000 976.000
\$229,	000
(23) SIGN SHOP	
~ 1 1/2 Ton Pick-up Truck 124607 \$23,0	
1 Tool Box	779.000
1 F-650 Cab and Chassis with Service Body 100402 115,	
	500 976.000
	500 976.000
	500 976.000
	000 981.000
이 가슴 이 가슴 가슴 가슴 가슴 이 다 다음 이 있는 것을 가지고 있는 것을 가지고 있는 것을 가지고 있다. 이 가슴	200 737.000
	400 976.000
	800 735.000
	400 976.000
	400 976.000
	650 976.000
\$223,	750





October 1, 2015 thru September 30, 2016

Account

### EQUIPMENT AND CAPITAL PROJECTS

		Trade-In	Cost	Number
	(24) ENGINEERING			
3	CAD Work Stations and Monitors		\$6,000	728.050
2	Document Scanners		1,700	728.050
Î	ESRI GIS Arc Editor User License		7,000	937.000
1	Concrete Beam Tester and Molds		3,000	729.000
	Equipment for Web Based Construction Management System		1,500	729.000
2	Pick-up Trucks	120903/122305	52,000	981.000
1	Sedan	110008	20,000	981.000
			\$91,200	
	(31) PURCHASING			
	1 Inventory Storage		\$1,000	728.020
	1 Copier		7,500	980.000
	Emergency Fund		40,000	976/977
		6	\$48,500	
	(32) PERMITS			
	1 F-150 Pick-up Truck	120707	\$20,450	981.000
	1 F-150 Pick-up Truck with Tool Box and Light Bar	120308	26,000	981.000
	2 HP Computer Tower and Keyboard	823/857	1,800	728.050
			\$48,250	
	TOTAL CARRY-OVERS FROM 2014/2015 BUDGET		\$860,181	
	TOTAL NEW REQUESTS FOR 2015/2016 BUDGET		3,338,450	
	TOTAL FIXED ASSETS		\$4,198,631	-





October 1, 2015 thru September 30, 2016

#### EQUIPMENT AND CAPITAL PROJECTS

				Account
		Trade-In	Cost	Number
	CAPITAL PROJECTS			
2 2	Engineering Firm Evaluation of Expansion or Renovation of Nova Complex		125,000	817.000
~	Fuel System Upgrades at Service Centers		75,000	979.xxx
	Repair/Replace Roof on Washington Service Center Salt Dome		27,900	975.016
	Repair/Replace Roof on Washington Service Center Offices		11,350	975.021
	Roll up Door for Washington Service Center Salt Dome		6,200	975.016
	Tile Offices and Break Room at New Haven Service Center		15,000	975.022
	Paint Salt Shed at New Haven Service Center		6,000	975.022
	Paint Mound Road Salt Shed		6,000	975.031
	In-Ground Hoists at Shelby Service Center Mechanics Garage		150,000	975.042
	Garage Doors North end of Shelby Service Center		4,000	975.042
	Capital Improvements all Service Centers		100,000	975.xxx
			\$526,450	

TOTAL FIXED ASSETS AND CAPITAL PROJECTS FOR 2015/2016

\$4,725,081







# **MEMBERSHIPS and CONFERENCES**

# SUMMARY

	Memberships	Conferences
FINANCE & M.I.S.	\$900	\$31,280
PERSONNEL	0	1,000
ADMINISTRATION	550	750
WASHINGTON TOWNSHIP SERVICE CENTER	200	0
NEW HAVEN SERVICE CENTER	200	0
CLINTON TOWNSHIP SERVICE CENTER	200	0
SHELBY TOWNSHIP SERVICE CENTER	200	0
VEHICLE MAINTENANCE	200	700
SUPERINTENDENT'S OFFICE	200	0
RIGHT OF WAY	650	3,850
TRAFFIC	1,550	8,275
ELECTRICAL	635	3,300
SIGN	75	3,000
ENGINEERING	1,020	15,230
STOCKROOM	905	4,100
PERMITS	790	2,350
AGENCY	61,200	0
GRAND TOTAL	\$69,475	\$73,835





October 1, 2015 thru September 30, 2016

#### **MEMBERSHIPS and CONFERENCES**

	Employee	Membership	Conference	Location
(02) FINANCE & M.I.S.				
Government Finance Officers Association	M. Mykytiak	\$550	\$0	
Michigan Government Finance Officers Association	M. Mykytiak/M. Schenden	350	600	
County Road Association of Michigan Conferences	M. Mykytiak	0	500	TBD
Southern Michigan Road Comm Finance Association	M. Mykytiak	0	80	Various
Precision Users Self Help Meetings	Precision Users	0	100	Various
Disaster Recovery Test - Travel Expense	MIS Staff	0	8,000	Woodale, IL
CAD/GIS Training/Consultation	CAD/GIS Users	0	18,000	Metro Detroit
Desktop Training Package	MCDR PC End-Users	0	4,000	Metro Detroit
		\$900	\$31,280	

#### (03) PERSONNEL

County Road Association of Michigan Conference	HR Employees	\$0	\$1,000
		\$0	\$1,000

(04) ADMINISTRATION				
APA - American Planning Association	J. Crumm	\$300	\$0	
APA - Michigan Chapter	J. Crumm	80	0	
American Institute of Certified Planners	J. Crumm	170	0	
Continuing Education	CHE Employees	0	200	
Planning MI Yearly Conference	J. Crumm		550	TBD
		\$550	\$750	







### **MEMBERSHIPS and CONFERENCES**

	Employee	<u>Membership</u>	Conference	Location
(11) WASHINGTON TOWNSHIP SERVICE CEI	VTER			
APWA - Membership	T. Scislowicz	\$200	\$0	
		\$200	\$0	
(12) NEW HAVEN SERVICE CENTER				
APWA - Membership	K. Paige	\$200	\$0	
		\$200	\$0	
(13) CLINTON TOWNSHIP SERVICE CENTER				
APWA - Membership	J. Rogers	\$200	\$0	
		\$200	\$0	
(14) SHELBY TOWNSHIP SERVICE CENTER				
APWA - Membership	D. DiCicco	\$200	\$0	
		\$200	\$0	
(15) VEHICLE MAINTENANCE				
APWA - Membership	G. Zukowski	\$200	\$0	
APWA - Fleet Maintenance Seminar	G. Zukowski	0	500	TBD
MPPOA	G. Zukowski	0	200	
		\$200	\$700	
(16) SUPERINTENDENT'S OFFICE				
APWA - Membership	L. Ciavatta	\$200	\$0	
		\$200	\$0	





October 1, 2015 thru September 30, 2016

#### **MEMBERSHIPS and CONFERENCES**

	Employee	Membership	Conference	Location
(18) RIGHT OF WAY				
Broker Continuing Education	<b>ROW</b> Personnel	\$0	\$70	Grand Blane
Broker License Renewal	<b>ROW</b> Personnel	200	0	
IRWA - Membership	ROW Personnel	250	0	
MSPS - Membership	ROW Personnel	200	0	
IRWA - General Meetings	ROW Personnel	0	480	Various
IRWA - Fall Seminar	<b>ROW</b> Personnel	0	1,500	TBD
IRWA - Miscellaneous Classes	<b>ROW</b> Personnel	0	900	
Miscellaneous Classes	<b>ROW</b> Personnel	0	900	
		\$650	\$3,850	
(21) TRAFFIC				
American Society of Civil Engineers	A. Merchanc	\$275	\$0	
ITE - Institute of Transportation Engineers	Abraham/Merchant/ Webb/Kudela	900	3,500	Various
Traffic Safety Summit	Traffic Employees	0	400	Lansing
Intelligent Transportation Society of Michigan	Traffic Employees	0	625	Various
Michigan Electrical License Renewal	K. Webb	60	0	
Traffic Webinars	Traffic Employees	0	600	
State Engineering License Renewal	Abraham/Merchant/Kudela	240	0	
IMSA - International Municipal Signal Association	Traffic Employees	75	3,150	Cadillac
		\$1,550	\$8,275	
(22) ELECTRICAL				
IMSA - International Municipal Signal Association	G. Ramsey	\$75	\$0	
IMSA - Fall Conference	<b>Electrical</b> Employees	0	3,000	TBD
Michigan Traffic & Safety Summit	Electrical Employees	0	300	East Lansing
Michigan Electrical License Renewal	Electrical Employees	560	0	
		\$635	\$3,300	





October 1, 2015 thru September 30, 2016

### **MEMBERSHIPS and CONFERENCES**

	Employee	<u>Membership</u>	Conference	Location	
(23) SIGN DEPARTMENT					
IMSA - International Municipal Signal Association	R. Sabaugh	\$75	\$0		
IMSA - Fall Conference	Sign Employees	0	3,000	Cadillac	
		\$75	\$3,000		

#### (24) ENGINEERING

Field Manager Users Group	C. Head	\$0	\$300	
CRAM Conferences	W. Schell	0	1,000	
Michigan Concrete Association - Level 1	Papas/Bucholtz/Moceri	0	2,250	Wayne County
Michigan Concrete Association- Level II	Rechtzigel/Prevost	0	2,250	Lansing
MI Certified HMA Level I	Rechtzigel/Rogers	0	1,800	Ferris State
Michigan Bridge Conference	Wanagat/Blanchard/Schell	0	800	TBD
Michigan Society of Professional Surveyors	Chechack/Matz	600	0	Sault Ste. Marie
Professional Engineer License Renewal	Schell/Wanagat	160	0	
Troxler HazMat Certifications	All Inspectors		770	
American Society of Civil Engineers	J. Armbruster	260	0	
County Engineer Workshop	W. Schell	0	500	Manistee
Density Control	Engineering Staff	0	4,700	Ferris State
Continuing Education	Engineers/Design	0	860	
	100 C 100 C 100 C 100 C	\$1,020	\$15,230	

#### (31) PURCHASING/STOCKROOM

Michigan Public Purchasing Officers Association	Strizic/Giedrocz	\$350	\$1,100	Various
National Institute of Governmental Purchasing Training	Purchasing Staff	0	600	
MPPOA	Purchasing Staff	0	400	Various
NAFA Fleet Management Association	T. Goike	480	0	
Michigan Public Purchasing Officers Association	T. Goike	75	0	
MPPOA - Conference	T. Goike	0	1,100	Traverse City
MPPOA - Reverse Trade Show	T. Goike	0	250	
National Institute of Governmental Purchasing Classes	T. Goike	0	650	
		\$905	\$4,100	





October 1, 2015 thru September 30, 2016

#### **MEMBERSHIPS and CONFERENCES**

	Employee	Membership	Conference	Location
(32) PERMITS				
Engineering Society of Detroit	G. Melistas	\$150	\$0	
National Society of Professional Engineers	G. Melistas	320	0	
American Society of Civil Engineers	G. Melistas	320	0	
PUSH Meetings (Precision Training)	Smith/Murphy	0	500	
Troxler Nuclear Guage Safety and HAZMAT Training	B. Hofman	0	350	
Michigan Density Control Certification	B. Hofman	0	1,500	
		\$790	\$2,350	

AGENCY		
Weighmaster	\$20,000	\$0
Miss Dig Fee	5,000	0
County Road Association of Michigan	32,000	0
National Institute of Governmental Purchasing	400	0
OPIS	400	0
MI Deal	600	0
Intelligent Transportation Society of America	2,500	0
Intelligent Transportation Society of Michigan	300	0
	\$61,200	\$0

TOTALS	\$69,475	\$73,835







Service or Item Requested	Amount Requested	Total
(02) FINANCE & M.I.S.		
Audit Fee	\$40,000	
Checks, Forms, Folders, Envelopes, Binders, Labels etc.	5,000	
Fujitsu Scanner	1,000	
Miscellaneous - Network Activity	20,000	
Miscellaneous - Service/Subscription/Maintenance	12,000	
Maintenance - Cisco Hardware Maintenance/Support	15,000	
Maintenance - General PC & Peripherals	35,000	
Maintenance - Formax Folder / Sealer Machine	800	
Service - Bentley Software Support (Engineering)	28,000	
Service - AT&T Internet Service Provider (ISP)	50,000	
Service - AT&T OPT-E-MAN Fiber Network/5 locations	40,000	
Service - Disaster Recovery Plan - 2 year	25,000	
Service - DocuSphere Content Manager Software Support (Imaging)	4,000	
Service - Fuel Master Fuel System Support	1,300	
Service - GIS Software Maintenance (ArcEditor-2 Licenses)	4,700	
Service - Internet Service Provider (ISP) DSL for Lab	1,000	
Service - Microsoft Server Upgrade	10,000	
Service - Sunbelt VIPRE Enterprise (181 licenses)	1,500	

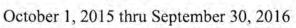




Service or Item Requested	Amount Requested	Total
(02) FINANCE & MIS - (Continued)		
Service - McAfee E-mail Protection (Excel Micro)	2,200	
Service - Sybase SQL Anywhere Support	200	
Service - Symantec Backup Exec License Support	500	
Service - VMware Veeam Backup Software (2 Licenses)	1,000	
Service - VMware vSphere 4 Essentials for Virtual Server	200	
Service - WebSense Annual License (200 Licenses)	7,500	
		\$305,90
(03) PERSONNEL Precision Upgrades Related to CBA Changes	\$1,000	
CDL Reimbursement	500	
Training	3,500	
	15,000	
Arbitration Fees	15,000	
Arbitration Fees Independent Medical Exams	1,000	
Independent Medical Exams	1,000	









Service or Item Requested	Amount Requested	Total
(04) ADMINISTRATION		
Subscriptions (various)	\$700	
Administration Building Cleaning	6,000	
Lobbyist	23,000	
Accurate Alarm (Nightwatch)	20,000	
Radio User Fees - 800Mzh	28,000	
Auto Sentry Alarm	3,400	
Administration Building Maintenance	25,000	
DPW Projects	85,000	
Moving Road Claims	50,000	
MDEQ Underground Storage Tanks (UST) Registrations	1,500	
Legal Matters/Settlements/Deductibles	50,000	
Postage	20,000	
Macomb County Planning - Aerial Photography	30,000	
		\$342,6





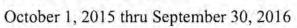
October 1, 2015 thru September 30, 2016



Service or Item Requested	Amount Requested	Total
(15) VEHICLE MAINTENANCE		
All Data Online Repair Manuals - All Service Centers	\$1,500	
Noregon System Software Annual Fee - All Service Centers	3,500	
International Truck Software - Yearly	400	
Allison DOC for Fleets - Yearly	600	
Update Genysis Software - Yearly	1,500	
Sandblast and Paint Trucks & Equipment - All Service Centers	20,000	
Contract out Major Repairs on Equipment	100,000	
Undercoating New Equipment	10,000	
Motorola Radio Maintenance	30,000	
Overhead Heaters - Shop, Tire Room and Welding Room	50,000	
		\$217,50







Service or Item Requested	Amount Requested	Total
(16) SUPERINTENDENTS OFFICE		
Emergency Road Repairs	\$90,000	
DEQ Compliance Fees at MCDOR Facilities	55,000	
MIOSHA Inspection & Certification at MCDOR Facilities	50,000	
Deicing Chemicals for Winter Maintenance	35,000	
Landfill Fees	65,000	
Software Maintenance for GPS Systems on Trucks	60,000	
Safety and Training	5,000	
Snow/Patching/Mowing Contracts-Municipalities & Contractors	395,000	
Tree Removal Contract	120,000	
Contract Labor	25,000	
Copier	8,800	
Emergency Repairs at Service Centers	110,000	
		\$1,018,80
(18) RIGHT OF WAY		
Land Access Subscription	\$1,500	
Contract Labor	150,000	
Condemnation Awards	500,000	
		\$651,50





Service or Item Requested	Amount Requested	Total
(21) TRAFFIC		
Communication Pole Equipment Maintenance	\$48,000	
Traffic Signal Local Controller Software Maintenance	60,000	
Field Network Architecture	375,000	
FCC Frequency Protection Service	1,000	
Traffic Count and Data Collection Program	75,000	
Longitudinal Pavement Marking	475,000	
Special Legend Pavement Marking	175,000	
Communication Poles - Emergency UPS System	175,000	
Steel Pole and Mast Arm Design	50,000	
White Boards	700	
		\$1,434,70
(22) ELECTRICAL		
Replacement & Upgrades to Storm Water Pump Stations	\$50,000	
Emergency Repairs to Stormwater Pump Stations	20,000	
Refrigerator to Replace Existing One for Office	400	
Four Drawer Letter Size Filing Cabinets	1,500	
Coreless Drill to Replace Existing Drill	350	
ATSI Bus Interface Tester Model 820-T	5,427	
ATSI ITS Cabinet Monitoring System Tester Model 4000-T	9,000	
		\$86,67





Service or Item Requested	Amount Requested	Total	
(23) SIGN DEPARTMENT			
Annual Maintenance for Mimaki Heat Laminator	\$3,500		
Computer Programs (Adobe Photoshop Elements)	\$500		
		\$4,000	
(24) ENGINEERING			
Subscriptions & Publications	\$500		
Cell Phone GPS (Survey Equipment)	1,600		
Miscellaneous Lab/Testing Equipment Service/Calibration	5,000		
GPS Firmware Maintenance	1,800		
NRC Nuclear License for Troxler gauges	6,500		
Dosimeter Badge Service Contract	3,000		
Environmental Contracts	20,000		
Miscellaneous Testing Services	20,000		
Construction Stakes	4,000		
Bridge Design Contracts	125,000		
Miscellaneous GIS Consulting Services	3,000		
Miscellaneous CAD Consulting Services	3,000		
Certification GIS Consulting Services	12,000		





October 1, 2015 thru September 30, 2016



Service or Item Requested	Amount Requested	Total	
(24) ENGINEERING - (Continued)			
KIP Maintenance Contract	4,500		
Miscellaneous Lab Equipment	5,000		
Miscellaneous Survey Equipment	5,000		
GIS ROW Project Consulting - Complete Phase I	38,000		
GIS ROW Project Consulting - Complete Phase II	38,000		
County Map Update Project Consulting	12,000		
		\$307,90	
(31) PURCHASING/STOCKROOM	· · · · · · · · · · · · · · · · · · ·		
Contract Labor	\$11,000		
Emergency Fund - Non-Capital Equipment & Purchases	\$10,000		
Fax/Copy Machine - Replacement (Fleet)	\$500		
		\$21,50	
(32) PERMITS			
Laminator Machine Maintenance Contract	\$650		
Printing - Miscellaneous forms, permits, daily cards etc.	3,500		
		\$4,15	

\$4,542,227	
\$	4,542,227







# ROAD MAINTENANCE COSTS

### TOTAL FIELD BUDGET for:

	Primary Road	Local Road	State Trunkline	Totals
MAINTENANCE	\$5,451,000	\$6,436,000	\$2,822,393	\$14,709,393
TRAFFIC	1,486,100	473,250	486,500	2,445,850
SUPERVISION	625,000	325,000	185,000	1,135,000
TOTAL COUNTY	\$7,562,100	\$7,234,250	\$3,493,893	\$18,290,243
Total Fringe Benefits	3,100,000	2,480,000	1,100,000	6,680,000
SUBTOTAL	\$10,662,100	\$9,714,250	\$4,593,893	\$24,970,243
Total Overhead	1,919,178	1,748,565	1,150,348	4,818,091
GRAND TOTAL	\$12,581,278	\$11,462,815	\$5,744,241	\$29,788,334





October 1, 2015 thru September 30, 2016



	Activity Code & Description	Primary Road	Local Road	State Trunkline	Totals
M100	Blow-up Repair	\$0	\$0	\$0	\$0
M101	Joint & Crack Filling	125,000	165,000	50,000	340,000
M102	Replace Concrete Pavement	140,000	400,000	289,000	829,000
M103	Patrol Patching	970,000	350,000	0	1,320,000
M104	Hot Patching	80,000	95,000	35,000	210,000
M105	Sawing Pavement	20,000	50,000	4,000	74,000
M107	Grade Gravel Surface	70,000	850,000	0	920,000
M108	Patch Gravel Surface	90,000	1,090,000	0	1,180,000
M109	Surface Maintenance	40,000	100,000	45,000	185,000
M110	State Trunkline/Freeway Patching	0	0	451,259	451,259
109	SURFACE MAINTENANCE	\$1,535,000	\$3,100,000	\$874,259	\$5,509,259
M120	Dust Layer Surface	40,000	325,000	0	365,000
	CHLORIDE APPLICATION	\$40,000	\$325,000	\$0	\$365,000
M130	Blading Shoulders	200,000	45,000	10,000	255,000
M131	Berm Removal	10,000	20,000	0	30,000
M132	Patch Gravel Shoulder	75,000	10,000	5,000	90,000
119	SHOULDER MAINTENANCE	\$285,000	\$75,000	\$15,000	\$375,000
M140	Tree Removal	80,000	150,000	20,000	250,000
M141	Tree/Brush Trimming	120,000	150,000	10,000	280,000
M142	Stump Removal	8,000	25,000	0	33,000
M143	Log Removal	0	1,500	0	1,500
M144	Tree Removal Contracts	40,000	80,000	0	120,000
121	TREES & SHRUBS	\$248,000	\$406,500	\$30,000	\$684,500
M150	Clean Catch Basins	30,000	50,000	23,000	103,000
M151	Repair Catch Basins	75,000	170,000	12,000	257,000
M152	Build Catch Basins	3,000	2,000	0	5,000
M153	Ditch Cleanout	150,000	475,000	12,000	637,000
M154	Powerflushing Culverts	20,000	70,000	5,000	95,000
M155	Culvert/Underdrain Maintenance	40,000	140,000	6,000	186,000
M156	Erosion Control	30,000	60,000	8,500	98,500
122	DRAINAGE STRUCTURES	\$348,000	\$967,000	\$66,500	\$1,381,500







	Activity Code & Description	Primary Road	Local Road	State Trunkline	Totals
M160	Full Width Litter Pickup	0	0	100,000	100,000
	. 같은 도가 물 수 있는 것을 잘 하지 않는 것을 하는 것이다.	30,000	10,000	4,085	44,085
	Litter Hauling Contract	5,000	5,000	11,000	21,000
124	ROADSIDE CLEANUP	\$35,000	\$15,000	\$115,085	\$165,085
M170	Swath Mowing	200,000	155,000	25,000	380,000
M171	Mowing Contracts	170,000	0	0	170,000
M172	Weedspray Contracts	0	0	0	0
126	GRASS AND WEED CONTROL	\$370,000	\$155,000	\$25,000	\$550,000
M180	Approach Sweeping	20,000	2,000	2,000	24,000
M181	Curb Sweeping	195,000	45,000	5,000	245,000
M182	Freeway Sweeping	0	0	300,000	300,000
	Sweeping Contracts	15,000	0	0	15,000
M184	Sweeping Disposal	30,000	7,000	60,000	97,000
132	SWEEPING AND FLUSHING	\$260,000	\$54,000	\$367,000	\$681,000
M190	R.O.W. Fence Repair	8,000	1,500	50,000	59,500
137	R.O.W. FENCE REPAIR	\$8,000	\$1,500	\$50,000	\$59,500
M200	Other Routine Maintenance	10,000	10,000	10,000	30,000
139	OTHER ROUTINE MAINTENANCE	\$10,000	\$10,000	\$10,000	\$30,000
M210	Maintain Snow Route RT	850,000	100,000	475,000	1,425,000
M211	Maintain Snow Route OT	1,200,000	180,000	575,000	1,955,000
M212	Scrape/Salt Non-Route Road RT	25,000	700,000	0	725,000
M213	Scrape/Salt Non-Route Road OT	2,000	210,000	0	212,000
	Erect/Remove Snow Fence	50,000	25,000	5,000	80,000
	Winter Maintenance Contract	40,000	0	0	40,000
	Anti-Ice System	0	0	4,549	4,549
	Night Patrol	30,000	2,000	70,000	102,000
M230	Other Winter Maintenance	15,000	25,000	120,000	160,000
141	SNOW AND ICE REMOVAL	\$2,212,000	\$1,242,000	\$1,249,549	\$4,703,549





October 1, 2015 thru September 30, 2016



	Activity Code & Description	Primary Road	Local Road	State Trunkline	Totals
M240	Bridge Repair	75,000	50,000	0	125,000
151	STRUCTURE MAINTENANCE	\$75,000	\$50,000	\$0	\$125,000
M250	Structure Painting	15,000	15,000	0	30,000
152	STRUCTURE PAINTING	15,000	15,000	0	30,000
M280	Emergency Road Maintenance	10,000	20,000	20,000	50,000
190	EMERGENCY ROAD MAINTENANCE	\$10,000	\$20,000	\$20,000	\$50,000
TOTAL	FIELD BUDGET for MAINTENANCE	\$5,451,000	\$6,436,000	\$2,822,393	\$14,709,393
M500	Replace Steel Beam Guardrail RT	150,000	118,750	80,000	348,750
M501	Replace Steel Beam Guardrail OT	5,000	5,000	5,000	15,000
130	GUARDRAIL AND POST	\$155,000	\$123,750	\$85,000	\$363,750
M542	Pumphouse Energy	5,000	0	0	5,000
153	PUMPHOUSE ENERGY	\$5,000	\$0	\$0	\$5,000
M510	Sign Maintenance RT	250,000	275,000	114,800	639,800
M511	Sign Maintenance OT	26,000	28,000	25,000	79,000
M512		0	0	0	0
	Sign Shop Work OT	0	0	0	0
	Overhead Signs - Electrical	1,000	0	500	1,500
	Overhead Signs - Non Electrical Other Traffic Maintenance	1,000 180,700	0	500 40,000	1,500 220,700
INIS 10	Other Traffic Maintenance	180,700	0	40,000	220,700
160	TRAFFIC SIGNS	\$458,700	\$303,000	\$180,800	\$942,500
M520	Relamp Electrical Device 3 Man	60,000	0	40,000	100,000
M521	Relamp Electrical Device 2 Man	25,000	0	20,000	45,000
M522	Signal Trouble Call RT	50,000	0	15,000	65,000
M523	Signal Trouble Call OT	100,000	0	30,000	130,000
M524	Controller Maintenance	100,000	0	15,000	115,000
M527	Signal Operations Adjustment	8,000	0	6,000	14,000
M528	Remove/Replace Signals	8,000	0	2,000	10,000
M529	Emergency Signal Remove/Repair RT	20,000	0	15,000	35,000
M530	Emergency Signal Remove/Repair OT	60,000	0	40,000	100,000







	Activity Code & Description	Primary Road	Local Road	State Trunkline	Totals
M531	Install Signals	10,000	0	5,000	15,000
M532	Signal Shop Work	0	0	0	0
M533	Signal Modernization	0	0	0	0
M540	Signal Energy	390,000	27,000	1,500	418,500
161	TRAFFIC SIGNALS	\$831,000	\$27,000	\$189,500	\$1,047,500
M550	Traffic Counter Maintenance	2,000	10,000	0	12,000
239	TRAFFIC COUNTER MAINTENANCE	\$2,000	\$10,000	\$0	\$12,000
M560	Paint Guidelines RT	20,000	1,000	Ō	21,000
M561	Paint Guidelines OT	1,000	0	0	1,000
M562	Pavement Messages RT	10,000	8,000	1,200	19,200
M563	Pavement Messages OT	1,000	0	0	1,000
162	PAVEMENT MARKINGS	\$32,000	\$9,000	\$1,200	\$42,200
M570	Delineator Maintenance RT	2,400	500	15,000	17,900
M571	Delineator Maintenance OT	0	0	0	0
164	DELINEATOR MAINTENANCE	\$2,400	\$500	\$15,000	\$17,900
M580	Attenuator Maintenance RT	0	0	15,000	15,000
M581	Attenuator Maintenance OT	0	0	0	0
165	ATTENUATOR MAINTENANCE	\$0	\$0	\$15,000	\$15,000
TOTAL	FIELD BUDGET for TRAFFIC	\$1,486,100	\$473,250	\$486,500	\$2,445,850

October 1, 2015 thru September 30, 2016



# **CONSTRUCTION - PRIMARY ROADS and BRIDGES**

	Design	R.O.W	Construction Engineering	Contract	Sign & Signal	Totals & Financing
	Dequindre Road ruct and Widen	<u>I - 18 Mile to Au</u> l	ourn (NC 60% - H)	<u>M 40%)</u>		
Reconstr	uct and Widen					
NC		205,800				205,800
НМ		137,200				137,200
Total		343,000				343,00
					MCDOR	343,000
WO	Carfield South	of Millor to 17 )	1ile Road - (Carry-o			
	Preventative Mair		The Road - (Carry-o	<u>wer)</u>		
НМ			152,000	1,015,000		1,167,000
					STU	812,000
1.1					MCDOR	355,000
WO	Custies Assesses	76 Mile to Now	Haven Band (Car	uni original		
	nd Center Turn L		Haven Road - (Car	<u>ty-over</u>		
НМ				100,000		100,000
					MCDOR	100.000
					MCDOK	100,000
W. O. 1	Metropolitan Pa	rkway			MCDOK	100,000
	Metropolitan Pa pe	r <u>kway</u>			MCDOK	100,000
Landscaj		rkway		20,000	MCDOK	
<u>W. O. 1</u> Landscaj HM		rkway		20,000	MCDOK	20,000

Key Code: NC = New Construction; HM = Heavy Maintenance

1

October 1, 2015 thru September 30, 2016



# **CONSTRUCTION - PRIMARY ROADS and BRIDGES**

Design	R.O.W	Construction Engineering	Contract	Sign & Signal	Totals & Financing
W. O. Metropolitan Pa	arkway - M-97 to	M-3 (NC 33% - HN	1 67%) - (Carry-ov	ver)	
Widen to 6 Lane Bouleva	urd				
NC		126,225	841,500		967,725
НМ		256,275	1,708,500		1,964,775
Total		382,500	2,550,000		2,932,500
				ACC	712,837
				NHPP	1,401,240
				STU	234,233
				MCDOR	584,190
НМ		210,000	1,406,000		1,616,000
				STU	1,125,000
				WARREN	245,500
				MCDOR	245,500
W. O. North Avenue - ) Widen to 5 Lanes	M-59 to 21 Mile	<u>Road (NC 60% - H)</u>	M 40%) - (Carry-o	over)	
NC		396,000	2,640,000		3,036,000
HM		264,000	1,760,000		2,024,000
Total		660,000	4,400,000		5,060,000
				TEDFC	4,048,000
			MA	ACOMB TWP	506,000
			IVIT	MCDOR	506,000

Key Code: NC = New Construction; HM = Heavy Maintenance

October 1, 2015 thru September 30, 2016



# **CONSTRUCTION - PRIMARY ROADS and BRIDGES**

	Design	R.O.W	Construction Engineering	Contract	Sign & Signal	Totals & Financing
<u>W. O. I</u>	<u>Romeo Plank at 2</u>	2 Mile Road (N	C 60% - HM 40%)	Ú.		
Reconstru	uct/Roundabout					
NC	240,000	300,000				540,000
HM	160,000	200,000				360,000
Total	400,000	500,000				900,000
				M	ACOMB TWP	450,000
					MCDOR	450,000
W O C		1 10				
Remove (	Shelby Road at Al Culvert	pandoned Conr	<u>ail</u> 25,000	175,000		200,000
Remove (	and the second se	pandoned Conr		175,000	MCDOR	
Remove ( HM <u>W. O. S</u>	Culvert Shook Road at Cl		25,000	175,000		200,000
Remove (	Culvert Shook Road at Cl		25,000	175,000		200,000







# **CONSTRUCTION - PRIMARY ROADS and BRIDGES**

. C.	Design	R.O.W	Construction Engineering	Contract	Sign & Signal	Totals & Financing
<u>W. O. N</u> Widen to	and provide the second second	Road to Campg	round (NC 50%-	<u>HM 50%) - (Carr</u>	<u>v-over)</u>	
w nuch to	JEUNES					
NC		5,000	142,000	947,000		1,094,000
HM		5,000	142,000	947,000		1,094,000
Total		10,000	284,000	1,894,000		2,188,000
					STU	1,515,200
				WASHIN	IGTON TWP	336,400
					MCDOR	336,400
НМ	65,000		195,000	1,300,000		1,560,000
НМ	65,000		195,000	1,300,000	STU	
НМ	65,000		195,000	1,300,000	STU WARREN	1,040,000
НМ	65,000		195,000	1,300,000	STU WARREN MCDOR	1,040,000 260,000
<u>W. O. 2</u>		orth Avenue to	195,000 Fairchild (NC 60%		WARREN MCDOR	1,040,000 260,000
W. O. 2 Reconstru	<u>3 Mile Road - N</u> ct and Widen				WARREN MCDOR	1,040,000 260,000 260,000
<u>W. O. 2</u> Reconstru NC	<u>3 Mile Road - N</u> ct and Widen 250,800	600,000			WARREN MCDOR	1,040,000 260,000 260,000 850,800
<u>W. O. 2</u> Reconstru NC HM	<u>3 Mile Road - N</u> ct and Widen				WARREN MCDOR	1,040,000 260,000 260,000 850,800 567,200
<u>W. O. 2</u>	<u>3 Mile Road - N</u> ct and Widen 250,800 167,200	600,000 400,000		<u>- HM 40%) - (Ca</u>	WARREN MCDOR	1,560,000 1,040,000 260,000 260,000 260,000 567,200 1,418,000 709,000

October 1, 2015 thru September 30, 2016



# **CONSTRUCTION - PRIMARY ROADS and BRIDGES**

Design	R.O.W	Construction Engineering	Contract	Sign & Signal	Totals & Financing
W. O. 25 Mile Road R	loundabout				
Construct Roundabout					
HM 60,000		82,500	550,000		692,500
			МА	COMB TWP MCDOR	346,250 346,250
W. O. 32 Mile Road at Replace Bridge	<u>t North Branch (</u>	Clinton River			
НМ 175,000	10,000	262,500	1,750,000		2,197,500
				STU	1,400,000
W. O. 32 Mile Road -	Van Dyke to M-5	3 - (Carry-over)		MCDOR	797,500
Reconstruction					
Reconstruction					
		285,000	1,900,000		2,185,000
		285,000	1,900,000	STPU	2,185,000
		285,000		OF ROMEO	1,520,000 219,000
		285,000			1,520,000
HM W. O. Environmental.	Assessments	285,000		OF ROMEO	1,520,000 219,000
HM <u>W. O. Environmental</u> County Wide HM 90,000	Assessments	285,000		OF ROMEO	1,520,000 219,000







# **CONSTRUCTION - PRIMARY ROADS and BRIDGES**

Design	R.O.W	Construction Engineering	Contract	Sign & Signal	Totals & Financing
<u>W. O. Phragmite Control</u> Various					
НМ			60,000		60,000
				SEMCOG MCDOR	30,000
<u>W. O. Romeo Service Cer</u> Demolition of Old Building	<u>ater</u>				
НМ			50,000		50,000
				MCDOR	50,000
<u>W. O. 2016 MDOT Final</u> County Wide	Accountings				
НМ			100,000		100,000
	_			MCDOR	100,000
W. O. 2016 Survey & Des County Wide	sign				
НМ 100,000					100,000
				MCDOR	100,000



October 1, 2015 thru September 30, 2016



# **CONSTRUCTION - PRIMARY ROADS and BRIDGES**

	Design	R.O.W	Construction Engineering	Contract	Sign & Signal	Totals & Financing
<u>W. O.</u> County	2016 Pavement P Wide	Preservation - Pr	imary			
НМ	50,000		150,000	1,500,000		1,700,000
					MCDOR	1,700,000
W. O. County	2016 Rural Road Wide	Resurfacing				
НМ	21,800		37,000	363,200		422,000
					STL MCDOR	290,560 131,440
W. O. County	2016 Bridge Insp Wide	ection - Prima	<u>rv</u>			
НМ				150,000		150,000
					MCDOR	150,000
<u>W. O. 1</u> County V	2 <u>016 Guardrail I</u> 1 Wide	nstallation				
НМ	34,000		18,000	225,000		277,000
					MCDOR	277,000







# **CONSTRUCTION - PRIMARY ROADS and BRIDGES**

	Design	R.O.W	Construction Engineering	Contract	Sign & Signal	Totals & Financing
<u>W. O. 2</u> County V	2016 Signal Mod Wide	ernizations				
НМ	39,000		42,000	260,000	130,000	471,000
					MCDOR	471,000
<u>W. O. 2</u> County V	2016 New Signal Wide	<u>8</u>				
НМ	14,000		14,000	87,000	44,000	159,000
			_	_	MCDOR	159,000
<u>W. O. 2</u> County V	2016 LED Retro Wide	îit				
НМ	23,000		36,000	225,000		284,000
					MCDOR	284,000
<u>W. O. 2</u> County V	2016 Soil Boring Wide	5				
НМ	2,000		3,000	17,000		22,000
					MCDOR	22,000

October 1, 2015 thru September 30, 2016



# **CONSTRUCTION - PRIMARY ROADS and BRIDGES**

Design	R.O.W	Construction Engineering	Contract	Sign & Signal	Totals & Financing
W. O. 2014 Safety Pro	and the second second second second	r)			
Metropolitan Parkway - 8	Locations				
НМ		14,000	286,000		300,000
				HSIP	172,000
				MCDOR	128,000
<u>W. O. 2014 Safety Pro</u> 6 Locations	jects - (Carry-ove				
HM		21,000	430,000		451,000
				HSIP	180,000
				MCDOR	271,000
W. O. 2015 Congestio Managed Switches - 282		Air Quality - (Carry-c	over)		
НМ		71,000	443,000		514,000
				CMAQ	443,000
				MCDOR	71,000



October 1, 2015 thru September 30, 2016



# **CONSTRUCTION - PRIMARY ROADS and BRIDGES**

Design	R.O.W	Construction Engineering	Contract	Sign & Signal	Totals & Financing
W. O. 2015 Congestic			over)		
Traffic Survelliance Cam	eras - 18 Location:	5			
НМ		35,000	215,000		250,000
				CMAQ MCDOR	215,000 35,000
<u>W. O. 2015 Congestic</u> Miscellaneous Actuation		<u>Air Quality - (Carry-</u>	<u>over)</u>		
НМ		84,000	525,000		609,000
				CMAQ MCDOR	525,000 84,000
W. O. 2015 Congestic	on Mitigation &	Air Quality - (Carry-	over)		
15 Mile & 17 Mile - 2 L					
НМ		40,000	250,000		290,000
				CMAQ MCDOR	250,000 40,000
<u>W. O. 2015 Signal Op</u> Mound Road, 10, 12, & Schoenherr Road		<u>rry -over)</u>			
НМ			348,000		348,000
				CMAQ	348,000

October 1, 2015 thru September 30, 2016



#### CONSTRUCTION - PRIMARY ROADS and BRIDGES

i.	Design	R.O.W	Construction Engineering	Contract	Sign & Signal	Totals & Financing
Miles: 9,	<u>.016 Signal Opt</u> 13, 14, 21 and 2	23 - VanDyke				
Shelby To	wnship, Ryan, U	tica, and Jefferson				
НМ				683,000		683,000
					CMAQ	683,000
	016 Congestior ations Load Dist	n Mitigation & / ribution	Air Quality			
НМ	158,000		26,000	158,000		342,000
					CMAQ MCDOR	158,000 184,000
W O 2	016 Congestion	Mitigation & Z	Air Quality			
	irveillance Camer		ur <u>Quanty</u>			
НМ	43,000		7,000	43,000		93,000
					CMAQ MCDOR	43,000 50,000
		Mitigation & A	Air Quality			
Wireless I	nterconnect					
НМ	28,000		5,000	28,000		61,000
					CMAQ	28,000
					MCDOR	33,000







# CONSTRUCTION - PRIMARY ROADS and BRIDGES

	Design	R.O.W	Construction Engineering	Contract	Sign & Signal	Totals & Financing
	2016 Congestior Signal Upgrades &		Air Quality			
НМ	59,000		10,000	59,000		128,000
					CMAQ MCDOR	59,000 69,000
Dequind	<u>2016 Congestior</u> lre & 11 Mile - 2 I					
Dequind			<u>Air Quality</u> 4,000	25,000	CMAQ MCDOR	25,000
Dequino HM W. O.	bre & 11 Mile - 2 I	Locations		25,000		25,000
Dequind HM W. O.	bre & 11 Mile - 2 I 25,000 Signal Upgrades	Locations		25,000		54,000 25,000 29,000 50,000

October 1, 2015 thru September 30, 2016



# **CONSTRUCTION - PRIMARY ROADS and BRIDGES**

Design	R.O.W	Construction Engineering	Contract	Sign & Signal	Totals & Financing
W. O. 2016 Traffic Op TOC Operations, Mainter					
НМ			2,250,000		2,250,000
				CMAQ MCDOR	1,800,000 450,000

TOTALS . . . PRIMARY ROADS and BRIDGES

\$1,964,800	\$1,863,000	\$3,155,500	\$25,890,200	\$174,000	\$33,047,500
					and the second se

October 1, 2015 thru September 30, 2016

# **CONSTRUCTION - LOCAL ROADS and BRIDGES**

Design	R-O-W	Constr Engineering	Contract	Sign & Signal	Totals & Financing
W. O. Beaconsfield	Little Mack at 15	Mile Road			
Reconstruction					
НМ			335,000		335,000
				MCDOR	335,000
W. O. Broughton R Extend Road	oad - 24 Mile to .	24 1/2 Mile			
NC 64,000	578,000	120,000	800,000		1,562,000
			M	ACOMB TWP	937,200
				MCDOR	624,800
W. O. Chapman Ro Replace Bridge	ad x Deer Creek	<u>- (Carry-over)</u>			
НМ	5,000	101,250	675,000		781,250
			LO	CAL BRIDGE	641,250
				MCDOR	140,000
W. O. Creekside Vi Storm Sewer Drainage	llage				
НМ			80,000		80,000
			5	SHELBY TWP	40,000
				MCDOR	40,000

October 1, 2015 thru September 30, 2016

# CONSTRUCTION - LOCAL ROADS and BRIDGES

Design	R-O-W	Constr Engineering	Contract	Sign & Signal	Totals & Financing	2
<u>W. O. East Archer</u> Replace Bridge	Drive x Canal - ((	<u>Carry-over)</u>				
НМ		75,000	500,000		575,000	E
				CAL BRIDGE RISON TWP MCDOR	475,000 50,000 50,000	
W. O. Hayes Road Pave Gravel	<u>- North of 25 Mi</u>	<u>le to 26 Mile</u>				
HM 75,000		112,500	750,000		13 3 F. 19 6 6 1	
пм 73,000		112,500	750,000		937,500	
нм 73,000		112,500		COMB TWP	937,500	
пм 75,000		112,500	MA	COMB TWP HELBY TWP		
пм 75,000		112,500	MA		281,250	
W. O. North Lakes	<u>hore x Canal (Ca</u>		MA	HELBY TWP	281,250 281,250	
W. O. North Lakes Replace Bridge	<u>hore x Canal (Ca</u> 10,000		MA	HELBY TWP	281,250 281,250	E
W. O. North Lakes Replace Bridge		urry-over)	MA S 864,000	HELBY TWP	281,250 281,250 375,000	E
<u>W. O. North Lakes</u> Replace Bridge		urry-over)	MA S 864,000 LOC	HELBY TWP MCDOR	281,250 281,250 375,000 1,093,800	E





October 1, 2015 thru September 30, 2016



### **CONSTRUCTION - LOCAL ROADS and BRIDGES**

Design	R-O-W	Constr Engineering	Contract	Sign & Signal	Totals & Financing	1
<u>W. O. North River Ros</u> Non-Motorized Facility	ad - Bridgeview	<u>/ to MacRay Marin</u>	a			
NC		70,000	650,000		720,000	
				HPP MCDOR	214,000 506,000	
<u>W. O. South Lakeshore</u> Replace Bridge	e x Canal					
HM 87,500	10,000	131,250	875,000		1,103,750	E
				CAL BRIDGE	831,250	ł
			HAF	RRISON TWP MCDOR	136,250 136,250	
<u>W. O. 27 Mile Road x</u> Culvert Replacement	<u>Price Brook</u>					
HM 35,000		52,500	350,000		437,500	E
				MCDOR	437,500	
<u>W. O. 30 Mile Road/P</u> Pave Gravel	owell - <u>M-53 E</u>	ast of Powell - (Ca	rry-over)			
НМ		37,500	250,000		287,500	
			WASHIN	JGTON TWP	143,750	
				MCDOR	143,750	



October 1, 2015 thru September 30, 2016



# CONSTRUCTION - LOCAL ROADS and BRIDGES

Design	R-O-W	Constr Engineering	Contract	Sign & Signal	Totals & Financing
<u>W. O. 31 Mile Roac</u> Pave Gravel	/Powell - M-53	East of Powell/Sout	th of 31 Mile		
HM 70,000		180,000	1,000,000		1,250,000
			WASH	IINGTON TWP MCDOR	750,000 500,000
W. O. 31 Mile Road Bridge Replacement	l x Stony Creek				
HM 40,000		60,000	400,000		500,000
				MCDOR	500,000
W. O. 2016 Paveme County Wide	nt Preservation	<u>- Local</u>			
НМ 50,000		150,000	1,500,000		1,700,000
				MCDOR	1,700,000
W. O. 2016 Subdivi County Wide	sion <u>Reconstruc</u>	tion			
HM 224,000		480,000	3,296,000		4,000,000
				TOWNSHIPS MCDOR	2,000,000 2,000,000







## **CONSTRUCTION - LOCAL ROADS and BRIDGES**

and the last			
gram - Local			
	1,170,000		1,170,000
		TOWNSHIPS MCDOR	117,000 1,053,000
tion - Local			
	100,000		100,000
		MCDOR	100,000
	tion - Local	tion - Local	TOWNSHIPS MCDOR tion - Local 100,000