# Macomb County Department of Roads 2014-2015 Budget

Robert P. Hoepfner, P.E., Director of Roads



October 1, 2014 through September 30, 2015





October 1, 2014 thru September 30, 2015



### INDEX

Description	Pages
RESOLUTION	
2014/2015 Budget by Category	1 - 2
2014/2015 Budget Resolution	3 - 5
County Road System Mileage	6
REVENUES	
Michigan Transportation Funds	7
<u>EXPENDITURES</u>	
Equipment and Capital Projects	8 - 14
Memberships and Conferences	15 - 20
Special Requests	21 - 27
Road Maintenance by Cost Activity	28 - 32
CONSTRUCTION PROGRAM	
Construction Program with Financing	33 - 48

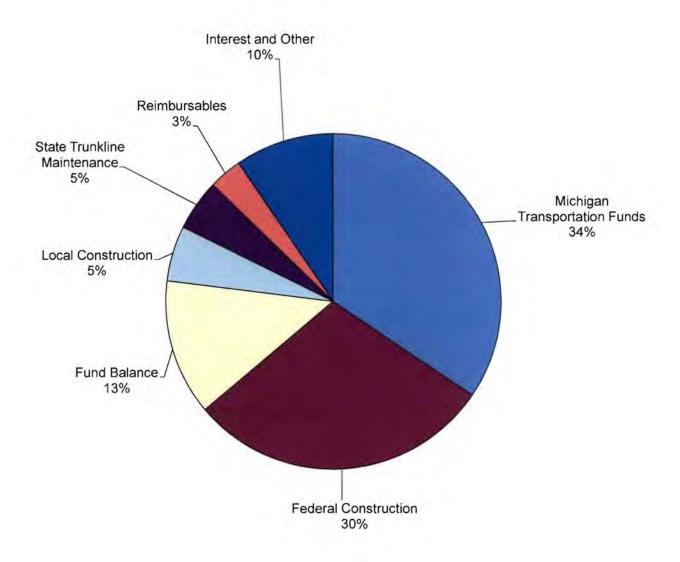


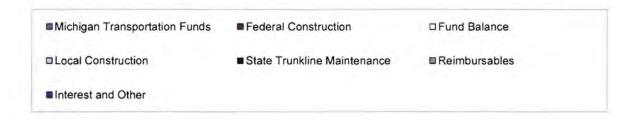


October 1, 2014 thru September 30, 2015



### 2014/2015 Budgeted Revenues by Category





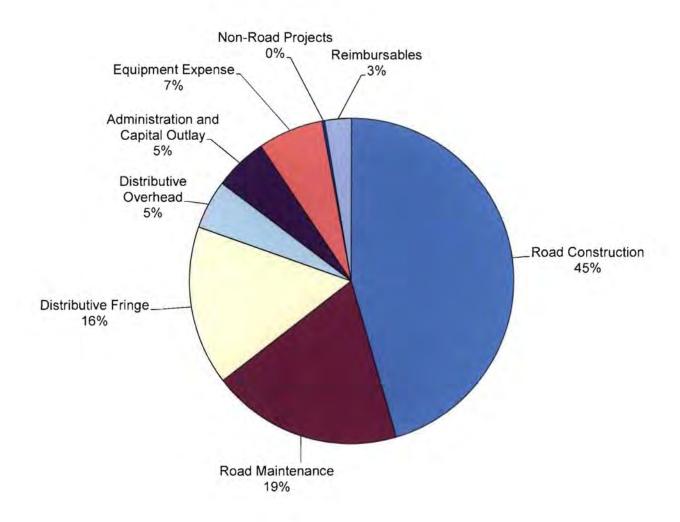


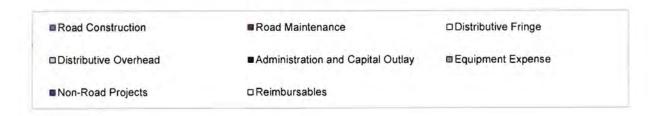


October 1, 2014 thru September 30, 2015



### 2014/2015 Budgeted Expenditures by Category









October 1, 2014 thru September 30, 2015



#### GENERAL APPROPRIATIONS ACT

BE IT RESOLVED, that revenues for the fiscal year commencing October 1, 2014 and ending September 30, 2015 are hereby appropriated by account consistent with the Uniform Chart of Accounts prescribed by the Department of Treasury, as follows:

Account	Description	2012/2013 Actual	2013/2014 Original Budget	2014/2015 Original Budget
				1
490.000	Permit Fees	\$275,310	\$420,000	\$420,000
491.000	Tap-in Fees	750	1,200	1,200
493.000	Cab Card Fees	52,900	50,000	50,000
494.000	Review for Site Plan Fee	12,900	10,000	12,000
510.000	Grants	0	491,000	0
511.000	Federal Construction Projects	16,980,171	33,279,500	29,549,580
535.000	Other Federal Funds	0	250,000	0
546.000	Michigan Transportation Fund	36,609,548	35,219,000	36,561,000
546.000	Build Michigan Fund	1,336,857	1,320,000	1,332,000
547.000	Local Bridge Fund	609,908	5,053,050	2,883,250
583.001	Cities	150,582	272,150	610,650
583.004	Townships	3,257,876	4,469,555	5,283,893
608.000	Subdivision Inspection	99,468	35,000	100,000
609.000	Driveway Installation Fees	7,654	15,000	15,000
610.000	Sundry Accounts Receivable	1,467,610	2,471,000	2,244,000
627.000	State Trunkline Maintenance	7,205,764	5,483,755	5,485,470
628.000	State Non-Maintenance	1,398,716	650,000	650,000
650.000	Material Handling Fees	0	36,500	0
665.000	Interest Earned	91,534	113,569	146,166
669.000	Equipment Rental Credits	5,671,028	6,751,750	7,042,250
673.000	Sales of Property and Equipment	79,836	83,000	91,000
680.000	Other Construction Contributions	10,082	0	0
685.000	Accident Recovery	208,385	100,000	100,000
690.000	Depreciation Credits	2,697,380	3,143,000	3,124,000
696.000	Capital Projects Fund Transfer	0	0	0
	Miscellaneous Revenue	9,904	3,350	2,750
OTAL REVEN	JUES - COUNTY ROAD FUND	\$78,234,165	\$99,721,379	\$95,704,209





October 1, 2014 thru September 30, 2015



#### GENERAL APPROPRIATIONS ACT

AND, BE IT FURTHER RESOLVED, that expenditures for the fiscal year commencing October 1, 2014 and ending September 30, 2015 are hereby appropriated on an activity basis consistent with the Uniform Chart of Accounts prescribed by the Department of Treasury, as follows:

Activity No.	Description	2012/2013 Actual	2013/2014 Original Budget	2014/2015 Original Budget
451	Primary Road Construction	\$1,729,723	\$10,342,042	\$9,940,421
459	Primary Road Heavy Maintenance	14,685,042	26,085,288	28,779,978
460	Primary Bridge Heavy Maintenance	4,082,767	1,236,726	160,000
467	Primary Road Maintenance	7,285,738	9,322,500	10,653,100
481	Local Road Construction	0	50,000	50,000
489	Local Road Heavy Maintenance	4,654,925	6,432,490	7,833,402
490	Local Bridge Heavy Maintenance	89,416	4,510,101	3,220,480
494	Local Drain Assessment	46,461	65,000	110,000
497	Local Road Maintenance	4,956,292	6,352,200	7,234,050
505	Sundry Accounts Receivable	1,236,620	2,278,500	2,205,500
507	Subdivision Inspection	34,352	18,000	60,000
508	Permit Inspection	154,478	215,000	225,000
510	Direct Equipment	3,299,391	3,693,500	4,000,000
511	Indirect Equipment	1,617,230	1,928,510	1,964,850
512	Operating Equipment	1,099,417	1,175,000	1,245,000
513	Fringe Benefits	15,633,128	15,918,200	17,454,700
514	Distributive	4,626,159	5,320,741	5,359,636
515	Administration	(62,872)	871,865	724,935
516	Engineering	1,115,516	1,090,000	1,119,561
517	State Trunkline Maintenance	3,159,469	3,074,000	3,088,376
518	State Non-Maintenance	1,365,159	452,500	452,500
521	Non-Road Projects	646,080	559,854	125,000
901	Capital Outlay	3,567,282	7,835,175	3,966,993
902	Capital Projects Fund	90,368	113,569	146,166
906	Bond and Note Payments	13,985	12,249	24,666
TOTAL EXPE	NDITURES -			
.(	COUNTY ROAD FUND	\$75,126,126	\$108,953,010	\$110,144,314
BUDGETED N	NET REVENUES (EXPENDITURES)	\$3,108,039	(\$9,231,631)	(\$14,440,105)
ACCUMULAT	TED AVAILABLE FUND BALANCE			
FROM PRIC	OR YEARS - PROJECTED			54,651,367
PROJECTED I	FUND BALANCE AT END OF BUDGET YE	AR		\$40,211,262





October 1, 2014 thru September 30, 2015



### GENERAL APPROPRIATIONS ACT

Activity No.	Description	2012/2013 Actual	2013/2014 Original Budget	2014/2015 Original Budget
677	General Liability Fund	312,908	300,000	350,000
TOTAL EXPEN	DITURES -			
G	ENERAL LIABILITY FUND	312,908	300,000	350,000
902	Capital Projects Fund	0	0	0
TOTAL EXPEN	DITURES - APITAL PROJECTS FUND	0	0	0
665.000	Interest Earned	11,295	30,000	10,000
699.000	Transfer-In Control	0	0	0
TOTAL REVEN				
G	ENERAL LIABILITY FUND	11,295	30,000	10,000
665.000	Interest Earned	1,467	3,500	1,500
699.000	Transfer-In Control	90,369	113,569	146,166
TOTAL REVEN				
C	APITAL PROJECTS FUND	91,836	117,069	147,666





October 1, 2014 thru September 30, 2015



### 2014 - 2015 STATISTICS

#### I - ROAD MILES

County-Wide Primary Mileage	425.54	miles
County-Wide Local Mileage	1,261.36	miles
State Trunkline Actual C/L Mileage	210.11	miles

#### II - FEDERAL AID MILES

Federal Aid Urban Primary Mileage	350.15	miles
Federal Aid Urban Local Mileage	1,060.86	miles

#### III - LANE MILES

State Trunkline Lane Miles Maintained by MCDOR 662.35 miles

#### NUMBER OF STRUCTURES MAINTAINED by MACOMB COUNTY DEPARTMENT OF ROADS

Bridges	216	bridges
County Primary System	100	structures
County Local System	116	structures
Bridges Closed to Traffic	1	
Bridges Posted	9	

#### NUMBER OF DRAINAGE STRUCTURES 20' - 0" or LESS

Drainage Structures - Total	521
Drainage Structures Closed to Traffic	2
Drainage Structures Posted	1

#### EXTERNAL FORMULA DISTRIBUTION, ACT 51, P.A. 1951 AS AMENDED

Michigan Department of Transportation	39.10%
Counties	39.10%
Cities	21.80%





October 1, 2014 thru September 30, 2015

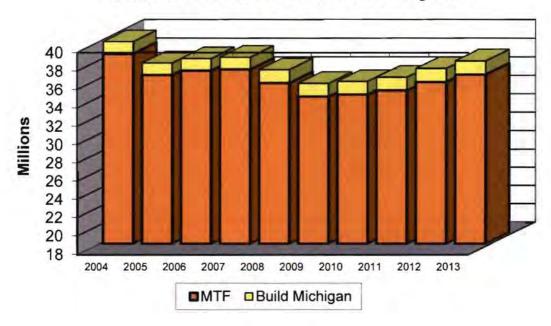


### **MICHIGAN TRANSPORTATION FUNDS**

Fiscal Year 2014/2015 Budget

	Gas & Weight Funds	Build Michigan Funds
October	\$2,490,000	\$111,000
November	2,910,000	111,000
December	2,940,000	111,000
January	3,296,000	111,000
February	3,960,000	111,000
March	2,960,000	111,000
April	3,075,000	111,000
May	3,080,000	111,000
June	2,985,000	111,000
July	2,580,000	111,000
August	3,140,000	111,000
September	3,135,000	111,000
Engineering	10,000	0
	\$36,561,000	\$1,332,000

### Actual Revenue for the last 10 years







October 1, 2014 thru September 30, 2015



### **EQUIPMENT and CAPITAL PROJECTS**

#### SUMMARY

901	976.000	Numbered Equipment - Unlicensed	\$800,650
901	977.000	Shop Equipment	56,000
901	980.002	Computer Hardware	214,000
901	980.003	Computer Software	133,500
901	981.000	Numbered Equipment - Licensed	2,457,843
TOTAL CA	PITALIZED	EQUIPMENT =	\$3,661,993
NON-CAPI	TALIZED E	QUIPMENT:	
	728.020	Office Furniture	\$2,100
	728.050	Computer Equipment	48,000
	728.090	Shop Equipment	10,900
	731.000	Janitorial Equipment	700
	735.000	Shop Equipment	1,500
	737.000	Supplies for Signs	1,200
	779.000	Parts/Supplies for Equipment	1,800
	790.000	Small Road Tools	600
TOTAL NO	ON-CAPITAL	IZED EQUIPMENT =	\$66,800
CAPITAL I	PROJECTS:		
901	970.000	Construction in Progress	125,000
901	975.xxx	Capital Improvements-Svc Cntrs	100,000
901	975.030	Buildings - Clinton Service Center	5,000
901	979.xxx	Yard & Storage - Service Centers	75,000
TOTAL CA	PITAL PRO	JECTS =	\$305,000
TOTAL FO	I IIPMENT a	nd CAPITAL PROJECTS	\$4,033,793





October 1, 2014 thru September 30, 2015



				Account
		Trade-In	Cost	Number
	(02) FINANCE AND M.I.S.			
1	High Level Color Copier/Printer		\$36,000	980.002
15	Personal Computer Upgrades		15,000	728.050
7	Laptop Upgrades		11,000	728.050
5	CAD Workstation Upgrades		10,000	728.050
	Network Project - Hardware Infrastructure		45,000	980.002
5	Tablets - Engineering and Miscellaneous		3,000	728.050
	Wireless Internet - Mechanics		20,000	980.002
3	Color Laser Printer (ROW, Mechanics, Electrical)		7,500	728.050
	Adobe Acrobat Pro Upgrades (10 Licenses)		5,000	980.003
	Precision Computer Solutions Software Upgrades		80,000	980.003
	Contingent MIS Fund	4.2	40,000	980.003
			\$272,500	
	(04) ADMINISTRATION			
2	Ford Fusions (to replace two oldest cars - assignment to be determined)		\$40,000	981.000
1	Upright Vacuum for Administration Building	_	700	731.000
		_	\$40,700	
	(11) WASHINGTON TOWNSHIP SERVICE CENTER			
1	Tandem Axle Dump Truck	1745	\$130,000	981.000
1	Wing Plow for Above	1113	20,000	976.000
1	UB Blade, Salt Spreader, Tailgate Tank for Above		80,000	976.000
	Extra to Change Plumbing for Henderson		10,000	981.000
1	Tandem Axle Dump Truck	1754	130,000	981.000
1	Wing Plow for Above	1101	20,000	976.000
1	UB Blade, Salt Spreader, Tailgate Tank for Above		80,000	976.000
2	1/2 Ton Pick-up Trucks	122905/122107	50,000	981.000
1	Single Axle Dump Truck w/ Plow	1514	60,000	981.000
1	Chainsaw - 16"	6462	500	976.000
1	Handheld Concrete Saw - 14" Stihl TS 700	6430	1,200	976.000
1	Plasma Cutter Miller Spectrum Model 874	2122	3,200	728.090
		_	\$584,900	*0.000
			424 9784	





October 1, 2014 thru September 30, 2015



		T 1.1	0	Account
	(12) NEW HAVEN SERVICE CENTER	Trade-In	Cost	Number
2		638404/638806	\$15,000	976.000
2		1263/122504	50,000	981.000
1	Hot Box - 4 Yard	12037 12230 1	30,000	976.000
1	Brine Maker	699405	50,000	976.000
1	Tandem Axle Dump Truck	1732	130,000	981.000
1	Wing Plow for Above		20,000	976.000
1	UB Blade, Salt Spreader, Tailgate Tank for Above		80,000	976.000
1	Large Plastic Water Tank for Truck, 2,000 gallon with pump	6862	16,000	976.000
1	Battery Charger 12V and 24V		500	735.000
1	Axle Nut Socket Set		500	735.000
1	Wheel Seal Drivers		500	735.000
			\$392,500	
	(13) CLINTON TOWNSHIP SERVICE CENTER			
1	Vactor Tandem Axle - 14 Yard Waste	170403	\$388,843	981.000
1	Vactor Tandem Axle - 14 Yard Waste Tandem Axle Dump Truck	170403 1730	130,000	981.000
1 1	Vactor Tandem Axle - 14 Yard Waste Tandem Axle Dump Truck Wing Plow for Above		130,000 20,000	981.000 976.000
1 1 1 1	Vactor Tandem Axle - 14 Yard Waste Tandem Axle Dump Truck Wing Plow for Above UB Blade, Salt Spreader, Tailgate Tank for Above	1730	130,000 20,000 80,000	981.000 976.000 976.000
1 1 1 1 1 1	Vactor Tandem Axle - 14 Yard Waste Tandem Axle Dump Truck Wing Plow for Above UB Blade, Salt Spreader, Tailgate Tank for Above Elgin Eagle Mechanical Sweeper	1730 1603	130,000 20,000 80,000 275,000	981.000 976.000 976.000 981.000
1 1 1 1 1 2	Vactor Tandem Axle - 14 Yard Waste Tandem Axle Dump Truck Wing Plow for Above UB Blade, Salt Spreader, Tailgate Tank for Above Elgin Eagle Mechanical Sweeper Solar Powered Arrowboards - Trailer Mounted	1730 1603 624505/624605	130,000 20,000 80,000 275,000 15,000	981.000 976.000 976.000 981.000 976.000
	Vactor Tandem Axle - 14 Yard Waste Tandem Axle Dump Truck Wing Plow for Above UB Blade, Salt Spreader, Tailgate Tank for Above Elgin Eagle Mechanical Sweeper Solar Powered Arrowboards - Trailer Mounted 1/2 Ton Pick-Up Truck	1730 1603 624505/624605 1267	130,000 20,000 80,000 275,000 15,000 25,000	981.000 976.000 976.000 981.000 976.000 981.000
	Vactor Tandem Axle - 14 Yard Waste Tandem Axle Dump Truck Wing Plow for Above UB Blade, Salt Spreader, Tailgate Tank for Above Elgin Eagle Mechanical Sweeper Solar Powered Arrowboards - Trailer Mounted	1730 1603 624505/624605	130,000 20,000 80,000 275,000 15,000	981.000 976.000 976.000 981.000 976.000





October 1, 2014 thru September 30, 2015



		Trade-In	Cost	Account Number
	(14) SHELBY TOWNSHIP SERVICE CENTER			
1	Vactor - Tandem Axle - 14 Yard with Jet Rodder System	170503/270503	\$420,000	981.000
1	Tandem Axle Dump Truck	1710	180,000	981.000
1	Wing Plow for Above		20,000	976.000
1	UB Blade, Salt Spreader, Tailgate Tank for Above		80,000	976.000
1	1/2 Ton Pick-Up Truck	1270	25,000	981.000
1	Hot Box - 4 Yard	669104	30,000	976.000
1	Solar Powered Arrowboard - Trailer Mounted	6274	7,500	976.000
1	Mikasa, Plate Compactor, MVC 88GH	6579	2,500	976.000
		-	\$765,000	
	(15) VEHICLE MAINTENANCE			
1	Tire Spreader	6104	\$4,800	728.090
1	Mach 4 Mobile Column Hoist	0.01	36,000	977.000
1	Noregon JPRO Diagnostic Station #23231		8,500	980.003
			\$49,300	
	(16) SUPERINTENDENT'S OFFICE			
10	GPS Units for Maintenance Vehicles		\$10,000	976.000
			\$10,000	





October 1, 2014 thru September 30, 2015



				Account
		Trade-In	Cost	Number
	(21) TRAFFIC			
1	Communication Cable Test Kit		\$25,000	980.002
1	1/2 Ton Pickup with Beacons and Arrow Bar	120803	23,000	981.000
1	Tool Box	120003	900	779.000
		_	\$48,900	119.000
	(22) ELECTRICAL SHOP			
1	3/4 Ton Van for Controller Maintenance Operation	1316	\$30,000	981.000
1	Truck Mounted Arrow Board	6255	7,300	976.000
1	24" Auger Artachment for Skid Steer		4,500	976.000
3	6500 Watt Honda 120/240 Single Phase Generators	6749/6758/6759	10,500	976.000
1	1/2" Gasoline Powered Drill for Drilling Poles		650	976.000
		-	\$52,950	
	(23) SIGN SHOP			
1	F-650 Cab and Chassis with Service Body	1054	\$110,000	981.000
1	31' Bucket for Above	1854	30,000	976.000
1	Post Puller for Above	694908	10,000	976.000
1	Post Driver for Above	697302	10,000	976.000
1	Single Axle Dump w/Underbody Blade and Plow	1508	180,000	981,000
1	Guard Rail Trailer	6239	25,000	981.000
1	1/2 Ton Pick-up Truck	124607	23,000	981.000
1	Tool Box for Pick-up Truck		900	779.000
1	Metal Detector		600	790.000
1	Secretary Desk		600	728.020
10	Temporary Sign Stands	_	1,200	737.000
			\$391,300	





October 1, 2014 thru September 30, 2015



Trade-In	Cost	Account Number
000812 000981	\$78,000 10,000 1,500 2,900 \$92,400	980.002 980.002 728.050 728.090
-	\$1,000 500 40,000 \$41,500	728.020 728.020 976/977
120707	\$23,000 \$23,000	981.000
	\$388,843 3,339,950	
	000812	\$1,000 \$92,400 \$1,500 \$92,400 \$1,000 \$92,400 \$41,500 \$23,000 \$23,000 \$388,843





October 1, 2014 thru September 30, 2015



#### EQUIPMENT AND CAPITAL PROJECTS

	Trade-In	Cost	Account Number
	Trade-III	Cost	runioer
CAPITAL PROJECTS			
Epoxy Floor Coating for Electrical Break and Testing Rooms		\$5,000	975.030
Engineering Firm Evaluation of Expansion or Renovation of Nova Complex		125,000	817.000
Fuel System Upgrades at Service Centers		75,000	979.000
Capital Improvements all Service Centers		100,000	975.xxx
	- 2	\$305,000	

TOTAL FIXED ASSETS AND CAPITAL PROJECTS FOR 2014/2015

\$4,033,793





October 1, 2014 thru September 30, 2015



### **MEMBERSHIPS and CONFERENCES**

### SUMMARY

	Memberships	Conferences
FINANCE & M.I.S.	\$780	\$31,105
PERSONNEL	0	2,000
ADMINISTRATION	1,550	2,750
WASHINGTON TOWNSHIP SERVICE CENTER	200	0
NEW HAVEN SERVICE CENTER	200	0
CLINTON TOWNSHIP SERVICE CENTER	200	0
SHELBY TOWNSHIP SERVICE CENTER	200	0
VEHICLE MAINTENANCE	200	500
SUPERINTENDENT'S OFFICE	200	0
RIGHT OF WAY	650	3,850
TRAFFIC	1,130	7,550
ELECTRICAL	575	5,700
SIGN	75	3,000
ENGINEERING	1,310	6,885
STOCKROOM	905	2,100
PERMITS	750	1,650
AGENCY	54,800	0
GRAND TOTAL	\$63,725	\$67,090





October 1, 2014 thru September 30, 2015



	Employee	Membership	Conference	Location
(02) FINANCE & M.I.S.				
Government Finance Officers Association	M. Mykytiak	\$550	\$0	
Michigan Government Finance Officers Association	M. Mykytiak/M. Schenden	230	600	
County Road Association of Michigan Conferences	M. Mykytiak	0	500	TBD
Southern Michigan Road Comm Finance Association	M. Mykytiak	0	80	Various
Precision Users Self Help Meetings	Precision Users	0	100	Various
Technical Training	MIS Staff	0	5,000	Metro Detroit
Disaster Recovery Test - Travel Expense	MIS Staff	0	1,200	Woodale, IL
CAD/GIS Training/Consultation	CAD/GIS Users	0	18,000	Metro Detroit
Desktop Training Package	MCDR PC End-Users	0	5,625	Metro Detroit
		\$780	\$31,105	
(03) PERSONNEL				
CRAM Conference	HR Employees	\$0	\$500	
Miscellaneous Training and Conferences	HR Employees	0	1,500	
		\$0	\$2,000	
(04) ADMINISTRATION				
APA - American Planning Association	J. Crumm	\$300	\$0	
APA - Michigan Chapter	J. Crumm	80	550	TBD
American Institute of Certified Planners	J. Crumm	170	0	
Continuing Education	CHE Employees	0	200	
Miscellaneous Dues and Conferences	MCDR Employees	1,000	2,000	
		\$1,550	\$2,750	





October 1, 2014 thru September 30, 2015



	Employee	Membership	Conference	Location
(11) WASHINGTON TOWNSHIP SERVICE CENTAPWA - Membership	TER T. Scislowicz	\$200 \$200	\$0 \$0	
(12) NEW HAVEN SERVICE CENTER APWA - Membership	K. Paige	\$200 \$200	\$0 \$0	
(13) CLINTON TOWNSHIP SERVICE CENTER APWA - Membership	J. Rogers	\$200 \$200	\$0 \$0	
(14) SHELBY TOWNSHIP SERVICE CENTER APWA - Membership	D. Wancour	\$200 \$200	\$0 \$0	
(15) VEHICLE MAINTENANCE APWA - Membership APWA - Fleet Maintenance Seminar	G. Zukowski G. Zukowski	\$200 0 \$200	\$0 500 \$500	TBD
(16) SUPERINTENDENT'S OFFICE APWA - Membership	L. Ciavatta	\$200 \$200	\$0 \$0	





October 1, 2014 thru September 30, 2015



Broker Continuing Education		<u>Employee</u>	Membership	Conference	Location
ROW Personnel   200   0   0   1   1   1   1   1   1   1	(18) RIGHT OF WAY				
ROW Personnel   200   0   0   1   1   1   1   1   1   1	Broker Continuing Education	ROW Personnel	\$0	\$70	Grand Blanc
MSPS - Membership   ROW Personnel   200		ROW Personnel	200	0	3,500
MSPS - Membership   ROW Personnel   200	IRWA - Membership	ROW Personnel	250	0	
RWA - General Meetings   ROW Personnel   0   480   Various     RWA - Fall Seminar   ROW Personnel   0   1,500   TBD     RWA - Miscellaneous Classes   ROW Personnel   0   900     Miscellaneous Classes   ROW Personnel   0   900     Miscellaneous Classes   ROW Personnel   0   900     Miscellaneous Classes   ROW Personnel   5650   \$3,850      C21) TRAFFIC   Section   Section   Section   Section   Section   Section     Traffic and Society of Civil Engineers   A. Merchant   \$275   \$0     Traffic Safety Summit   Traffic Employees   0   400   Lansing     Intelligent Transportation Society of Michigan   Traffic Employees   0   500   Various     Michigan Electrical License Renewal   Webb/Williamson   100   400     Traffic Webinars   Traffic Employees   0   600     State Engineering License Renewal   Westrick   80   0     IMSA - International Municipal Signal Association   Traffic Employees   75   3,150   Cadillac     C22) ELECTRICAL   IMSA - International Municipal Signal Association   G. Ramsey   \$75   \$0     IMSA - Fall Conference   Electrical Employees   0   3,000   Cadillac     Michigan Traffic & Safery Summit   Electrical Employees   0   3,000   Cadillac     Michigan Traffic & Safery Summit   Electrical Employees   0   2,400     Michigan Electrical License Renewal   Electrical Employees   500   0		ROW Personnel	200	0	
ROW Personnel					Various
Miscellaneous Classes   ROW Personnel   0   900   \$650   \$3,850   \$3,850   \$650   \$3,850   \$3,850   \$650   \$3,850   \$3,950   \$3,000   \$3	IRWA - Fall Seminar	ROW Personnel	0		TBD
(21) TRAFFIC         A. Merchant         \$275         \$0           ITE - Institute of Transportation Engineers         Merchant/Webb/Kudela         600         2,500         Various           Traffic Safery Summit         Traffic Employees         0         400         Lansing           Intelligent Transportation Society of Michigan         Traffic Employees         0         500         Various           Michigan Electrical License Renewal         Webb/Williamson         100         400         Autous           Traffic Webinars         Traffic Employees         0         600         600         500         600         500         500         500         500         600         500         500         500         500         500         500         500         500         500         500	IRWA - Miscellaneous Classes	ROW Personnel	O	900	
(21) TRAFFIC  American Society of Civil Engineers A. Merchant Fig. Institute of Transportation Engineers A. Merchant/Webb/Kudela Merchant/Webb/Williamson Merchant/Webb/Williamson Merchant/Webb/Williamson Merchant/Webb/Williamson Merchant/Webb/Williamson Merchant/Webb/Williamson Merchant/Webb/Williamson	Miscellaneous Classes	ROW Personnel	0	900	
American Society of Civil Engineers ITE - Institute of Transportation Engineers Merchant/Webb/Kudela Merchant/Webb/Williamson IO  400  400  Farific Employees  75  3,150  Cadillac  ##################################			\$650	\$3,850	
Traffic Safety Summit Traffic Employees O 400 Lansing Intelligent Transportation Society of Michigan Traffic Employees O 500 Various Michigan Electrical License Renewal Webb/Williamson Traffic Employees O 500 Various Michigan Electrical License Renewal Traffic Employees O 500 Various Michigan Electrical License Renewal Traffic Employees O 500 Various Michigan Electrical License Renewal Traffic Employees O 500 Various Michigan Electrical License Renewal Traffic Employees O 500 Various Michigan Electrical License Renewal Westrick 80 O IMSA - International Municipal Signal Association Traffic Employees			5176		
Traffic Safety Summit Intelligent Transportation Society of Michigan Intelligent Transportation Society of Michigan Michigan Electrical License Renewal Michigan Electrical License Renewal Traffic Employees Mebb/Williamson Traffic Employees Mestrick Mestri	Control of the Contro				X1-2
Intelligent Transportation Society of Michigan  Michigan Electrical License Renewal  Traffic Employees  Webb/Williamson  Traffic Webinars  Traffic Employees  Westrick  Westrick  Westrick  Traffic Employees  Traffic Employe					Caracas Car
Michigan Electrical License Renewal  Traffic Webinars  State Engineering License Renewal  IMSA - International Municipal Signal Association  Traffic Employees  Traff					
Traffic Webinars  State Engineering License Renewal  IMSA - International Municipal Signal Association  Traffic Employees  Traffic Employees  Traffic Employees  75  3,150  Cadillac  \$1,130  \$7,550    (22) ELECTRICAL  IMSA - International Municipal Signal Association  G. Ramsey  \$75  \$0  IMSA - Fall Conference  Electrical Employees  Michigan Traffic & Safety Summit  Electrical Employees  State of Michigan NEC Code Update Classes  Michigan Electrical License Renewal  Electrical Employees  D. 3,000  Cadillac  Another Code Update Classes  Electrical Employees  D. 3,000  East Lansing  State of Michigan NEC Code Update Classes  Electrical Employees  D. 2,400  Michigan Electrical License Renewal					Various
State Engineering License Renewal Westrick 80 0 IMSA - International Municipal Signal Association Traffic Employees 75 3,150 Cadillac    \$1,130 \$7,550					
IMSA - International Municipal Signal Association  Traffic Employees  75 3,150 Cadillac  \$1,130 \$7,550   (22) ELECTRICAL  IMSA - International Municipal Signal Association  G. Ramsey \$75 \$0 IMSA - Fall Conference Electrical Employees 0 3,000 Cadillac  Michigan Traffic & Safety Summit Electrical Employees 0 300 East Lansing State of Michigan NEC Code Update Classes Electrical Employees 0 2,400 Michigan Electrical License Renewal Electrical Employees 500 0	The state of the s				
(22) ELECTRICAL  IMSA - International Municipal Signal Association G. Ramsey \$75 \$0  IMSA - Fall Conference Electrical Employees 0 3,000 Cadillac  Michigan Traffic & Safety Summit Electrical Employees 0 300 East Lansing  State of Michigan NEC Code Update Classes Electrical Employees 0 2,400  Michigan Electrical License Renewal Electrical Employees 500 0					o 140
(22) ELECTRICAL  IMSA - International Municipal Signal Association G. Ramsey \$75 \$0  IMSA - Fall Conference Electrical Employees 0 3,000 Cadillac  Michigan Traffic & Safety Summit Electrical Employees 0 300 East Lansing  State of Michigan NEC Code Update Classes Electrical Employees 0 2,400  Michigan Electrical License Renewal Electrical Employees 500 0	IMSA - International Municipal Signal Association	Traffic Employees			Cadillac
IMSA - International Municipal Signal AssociationG. Ramsey\$75\$0IMSA - Fall ConferenceElectrical Employees03,000CadillacMichigan Traffic & Safety SummitElectrical Employees0300East LansingState of Michigan NEC Code Update ClassesElectrical Employees02,400Michigan Electrical License RenewalElectrical Employees5000			\$1,130	\$7,550	
IMSA - International Municipal Signal AssociationG. Ramsey\$75\$0IMSA - Fall ConferenceElectrical Employees03,000CadillacMichigan Traffic & Safety SummitElectrical Employees0300East LansingState of Michigan NEC Code Update ClassesElectrical Employees02,400Michigan Electrical License RenewalElectrical Employees5000	(22) ELECTRICAL				
IMSA - Fall Conference       Electrical Employees       0       3,000       Cadillac         Michigan Traffic & Safety Summit       Electrical Employees       0       300       East Lansing         State of Michigan NEC Code Update Classes       Electrical Employees       0       2,400         Michigan Electrical License Renewal       Electrical Employees       500       0		G. Ramsey	\$75	\$0	
Michigan Traffic & Safety Summit       Electrical Employees       0       300       East Lansing         State of Michigan NEC Code Update Classes       Electrical Employees       0       2,400         Michigan Electrical License Renewal       Electrical Employees       500       0					Cadillac
State of Michigan NEC Code Update Classes Electrical Employees 0 2,400  Michigan Electrical License Renewal Electrical Employees 500 0					
Michigan Electrical License Renewal Electrical Employees 500 0					
			450	0	
	mienigan Dicentea Dicense (venewa)	Electrical Employees		\$5.700	





October 1, 2014 thru September 30, 2015



	Employee	Membership	Conference	Location
(23) SIGN DEPARTMENT				
IMSA - International Municipal Signal Association	R. Sabaugh	\$75	\$0	
IMSA - Fall Conference	Sign Employees	0	2,000	Cadillac
Mimaki Printer Training Courses	Sign Artisans	0	1,000	
•		\$75	\$3,000	
(24) ENGINEERING				
Field Manager Users Group	C. Head	\$0	\$300	
CRAM Conferences	W. Schell	0	1,000	
Michigan Concrete Association - Level I	Holmberg/Rohrbeck	0	1,400	Detroit
Michigan Certified Bit Lab Tech - Level 1	P. Prevost	0	1,335	Big Rapids
ACI Concrete Strength Testing	Rechtzigel/Prevost	0	900	Macomb
Michigan Bridge Conference	S. Wanagat	0	200	
Michigan Society of Professional Surveyors	Chechack/Matz	600	650	Sault Ste. Marie
Professional Engineer License Renewal	Armbruster/Pawloski/Santo	240	0	
Engineering Society of Detroit	A. Pawloski	100	0	
American Society of Civil Engineers	J. Armbruster	260	0	
County Engineer Workshop	W. Schell	0	450	Manistee
Michigan Society of Professional Engineers	S. Wanagat	110	0	
Continuing Education	Engineers/Design	0	650	
		\$1,310	\$6,885	
(31) PURCHASING/STOCKROOM				
Michigan Public Purchasing Officers Association	Strizic/Giedrocz	\$350	\$1,100	Various
National Institute of Governmental Purchasing Training	Purchasing Staff	0	600	
NAFA Fleet Management Association	T. Goike	480	0	
MPPOA	T. Goike	75	0	
MMPOA	Purchasing Staff	0	400	Various
		\$905	\$2,100	





October 1, 2014 thru September 30, 2015



	Employee	Membership	Conference	Location
(32) PERMITS				
Engineering Society of Detroit	G. Melistas	\$130	\$0	
National Society of Professional Engineers	G. Melistas	300	0	
American Society of Civil Engineers	G. Melistas	320	0	
PUSH Meetings (Precision Training)	L. Danna	0	150	
Troxler Nuclear Guage Safety and HAZMAT Training	B. Hofman	0	150	
Michigan Density Control Certification	B. Hofman	0	1,350	
		\$750	\$1,650	
AGENCY		***		
Weighmaster		\$20,000	\$0	
Miss Dig Fee		4,600	0	
CRAM		26,000	0	
National Institute of Governmental Purchasing		400	0	
OPIS		400	0	
MI Deal		600	0	
Intelligent Transportation Society of America		2,500	0	
Intelligent Transportation Society of Michigan		300	\$0	
		\$54,800	\$0	
TOTALS		\$63,725	\$67,090	





October 1, 2014 thru September 30, 2015



Service or Item Requested	Amount Requested	Total
(02) FINANCE & M.I.S.		
Audit Fee	\$40,000	
Checks, Forms, Folders, Envelopes, Binders, Labels etc.	5,000	
Miscellaneous - Network Activity	20,000	
Miscellaneous - Service/Subscription/Maintenance	12,000	
Maintenance - Cisco Hardware Maintenance/Support	13,000	
Maintenance - General PC & Peripheral	35,000	
Maintenance - IBM Server Hardware	3,000	
Maintenance - Formax Folder / Sealer Machine	800	
Service - Bentley Software Support (Engineering)	28,000	
Service - AT&T Network Fiber ATM Site Cmn 3 Year	88,000	
Service - Disaster Recovery Plan - 2yr	25,000	
Service - DocuSphere Content Manager Software Support (Imaging)	4,000	
Service - Fuel Master Fuel System Support	1,300	
Service - GIS Consulting Services - ROW Easements (Phase 1 of 2)	49,900	
Service - GIS Consulting Services - Certification GIS & Miscellaneous CAD/GIS	18,000	
Service - GIS Software Maintenance (ArcEditor-2 License, ArcGIS Server-1 License & ArcGIS Publisher - 1 License)	4,700	
Service - Internet Service Provider (ISP) DSL for Lab	1,000	
Service- MS Office Pro Plus ALNG SA MVL (120 license) Yearly	15,000	
Service - MS WinPro ALNG UpgradeSAPk MVL (120 lic) Yearly	7,000	
Service - MS SQL Server 2005/SA (2 Lic-SQL1/APPS2) & Win Server 2003/SA (4 Lic-SQL/APPS2/TOC1/CAD1)	2,500	





October 1, 2014 thru September 30, 2015



Service or Item Requested	Amount Requested	Total
(02) FINANCE & MIS - (Continued)		
Service - Radmin Remote Access Software (100 License) - Additional License/Upgrade (no maintenance)	3,000	
Service - Spam Software - McAfee E-mail Protection and Continuity - MXLogic	2,300	
Service - Virus Software - Avast! Endpoint Protection Suite (212 License)	3,200	
Service - Exchange Licensing	15,000	
Service - Sybase SQL Anywhere Support	600	
Service - Symantec Backup Exec License Support	700	
Service - VMware Veeam Backup Software (2 License)	1,000	
Service - VMware vSphere 4 Essentials for Virtual Server	700	
Service - Web Hosting	300	
Service - WebSense Annual License (200 License)	7,500	
		\$407,500
(03) PERSONNEL		
CDL Reimbursement	500	
Training	3,000	
Surveillance	3,000	
Arbitration Fees	10,000	
Independent Medical Exams	8,000	
Legal Fees (Negotiations)	125,000	
Henry Ford - Random Drug Testing	5,000	
C, E, and Associates - Random Drug Testing	10,000	
		\$164,500





October 1, 2014 thru September 30, 2015



Service or Item Requested	Amount Requested	Total
(04) ADMINISTRATION		
Subscriptions (various)	\$650	
Administration Building Cleaning	6,000	
Lobbyist	23,000	
Accurate Alarm (Nightwatch)	20,000	
Radio User Fees - 800Mzh	15,000	
Auto Sentry Alarm	3,400	
New Administration Building Maintenance	20,000	
DPW Projects	110,000	
Moving Road Claims	50,000	
MDEQ Underground Storage Tanks (UST) Registrations	1,500	
Legal Matters/Settlements/Deductibles	50,000	
Postage	20,000	
		\$319,550
(15) VEHICLE MAINTENANCE		
All Data Online Repair Manuals	\$1,500	
Noregon System Software Annual Fee - All Service Centers	2,500	
Update Software for Genysis Computer	1,500	
Sandblast and Paint Trucks and Equipment	25,000	
Contract out Major Repairs on Equipment	100,000	
Undercoating New Equipment	7,500	
Motorola Radio Maintenance	33,000	
		\$171,000





October 1, 2014 thru September 30, 2015



Service or Item Requested	Amount Requested	Total
(16) SUPERINTENDENTS OFFICE		
Emergency Road Repairs	\$82,000	
DEQ Compliance Fees at MCDOR Facilities	50,000	
MIOSHA Inspection & Certification at MCDOR Facilities	40,000	
Deicing Chemicals for Winter Maintenance	20,000	
Landfill Fees	60,000	
Software Maintenance for GPS Systems on Trucks	45,000	
Safety and Training	8,000	
Snow/Patching/Mowing Contracts-Municipalities & Contractors	125,000	
Tree Removal Contract	115,000	
Contract Labor	25,000	
Emergency Repairs at Service Centers	100,000	
		\$670,000
(18) RIGHT OF WAY		
Land Access Subscription	\$1,500	
Contract Labor	150,000	
Condemnation Awards	500,000	
		\$651,500





October 1, 2014 thru September 30, 2015



Service or Item Requested	Amount Requested	Total
(21) TRAFFIC		
Communication Pole Equipment Maintenance	\$48,000	
Traffic Signal Local Controller Software Maintenance	60,000	
Field Network Architecture Development and Design	250,000	
Network Management System	80,000	
Traffic Count and Data Collection Program	55,000	
Longitudinal Pavement Marking	475,000	
Special Ledged Pavement Markings	175,000	
Communication Poles - Emergency UPS System	150,000	
		\$1,293,000
(22) ELECTRICAL		
Replacement & Upgrades to Pump Stations	\$50,000	
Replacement & Upgrades to Pump Stations Emergency Repairs to Stormwater Pumps	\$50,000 20,000	
Emergency Repairs to Stormwater Pumps	7,57,56	
	20,000	
Emergency Repairs to Stormwater Pumps Ceiling Fans for Shop	20,000 1,000	
Emergency Repairs to Stormwater Pumps Ceiling Fans for Shop Storage Cabinets	20,000 1,000 2,500	\$73,650
Emergency Repairs to Stormwater Pumps Ceiling Fans for Shop Storage Cabinets Paper Shredder	20,000 1,000 2,500	\$73,650
Emergency Repairs to Stormwater Pumps Ceiling Fans for Shop Storage Cabinets Paper Shredder	20,000 1,000 2,500	\$73,650





October 1, 2014 thru September 30, 2015



Service or Item Requested	Amount Requested	Total
(24) ENGINEERING		
Subscriptions & Publications	\$500	
Cell Phone GPS	1,600	
Miscellaneous Lab/Testing Equipment Service/Calibration	5,000	
GPS Firmware Maintenance	1,800	
NRC Nuclear License for gauges	5,000	
Dosimeter Badge Service Contract	3,000	
Environmental Contracts	20,000	
Miscellaneous Testing Services	20,000	
Construction Stakes	4,000	
Bridge Design Contracts	100,000	
Miscellaneous GIS Consulting Services	3,000	
Miscellaneous CAD Consulting Services	3,000	
Certification GIS Consulting Services	12,000	
KIP Maintenance Contract	2,400	
Miscellaneous Lab Equipment	5,000	
Miscellaneous Survey Equipment	5,000	
		\$191,





October 1, 2014 thru September 30, 2015



Service or Item Requested	Amount Requested	Total
(31) PURCHASING/STOCKROOM		
Contract Labor	\$11,000	
Emergency Fund - Non-Capital Equipment & Purchases	\$10,000	
		\$21,000
(32) PERMITS		
Laminator Machine Maintenance Contract	\$650	
Printing - Miscellaneous forms, permits, daily cards etc.	3,000	
		\$3,650
GRAND TOTA	AL	\$3,970,150





October 1, 2014 thru September 30, 2015



### **ROAD MAINTENANCE COSTS**

#### TOTAL FIELD BUDGET for:

	Primary Road	Local Road	State Trunkline	Totals
MAINTENANCE	\$5,365,000	\$6,433,800	\$2,448,698	\$14,247,498
TRAFFIC	1,570,100	475,250	439,678	2,485,028
SUPERVISION	625,000	325,000	200,000	1,150,000
TOTAL COUNTY	\$7,560,100	\$7,234,050	\$3,088,376	\$17,882,526
Total Fringe Benefits	3,100,000	2,480,000	1,300,000	6,880,000
SUBTOTAL	\$10,660,100	\$9,714,050	\$4,388,376	\$24,762,526
Total Overhead	1,918,818	1,748,529	1,097,094	4,764,441
GRAND TOTAL	\$12,578,918	\$11,462,579	\$5,485,470	\$29,526,967





October 1, 2014 thru September 30, 2015



	Activity Code & Description	Primary Road	Local Road	State Trunkline	Totals
M100	Blow-up Repair	\$0	\$0	\$0	\$0
M101	Joint & Crack Filling	150,000	175,000	55,000	380,000
M102	Replace Concrete Pavement	160,000	450,000	400,000	1,010,000
	Patrol Patching	900,000	280,000	0	1,180,000
		100,000	95,000	25,000	220,000
M105		20,000	55,000	25,000	100,000
	Grade Gravel Surface	70,000	900,000	0	970,000
M108	Patch Gravel Surface	75,000	1,200,000	0	1,275,000
	Surface Maintenance	60,000	150,000	70,000	280,000
	State Trunkline/Freeway Patching	0	0	0	0
109	SURFACE MAINTENANCE	\$1,535,000	\$3,305,000	\$575,000	\$5,415,000
M120	Dust Layer Surface	50,000	320,000	0	370,000
	CHLORIDE APPLICATION	\$50,000	\$320,000	\$0	\$370,000
M130	Blading Shoulders	200,000	20,000	10,000	230,000
M131	Berm Removal	8,000	20,000	0	28,000
M132	Patch Gravel Shoulder	65,000	10,000	6,000	81,000
119	SHOULDER MAINTENANCE	\$273,000	\$50,000	\$16,000	\$339,000
M140	Tree Removal	80,000	150,000	25,000	255,000
M141	Tree/Brush Trimming	130,000	168,000	60,000	358,000
M142		12,000	35,000	2,000	49,000
M143	Log Removal	0.	1,800	0	1,800
M144	Tree Removal Contracts	53,000	62,000	0	115,000
121	TREES & SHRUBS	\$275,000	\$416,800	\$87,000	\$778,800
M150	Clean Catch Basins	40,000	50,000	52,500	142,500
M151	Repair Catch Basins	85,000	150,000	25,000	260,000
M152	Build Catch Basins	4,000	2,000	0	6,000
M153	Ditch Cleanout	150,000	475,000	15,000	640,000
	Powerflushing Culverts	20,000	70,000	5,000	95,000
M155	Culvert/Underdrain Maintenance	55,000	* 150,000	6,000	211,000
M156	Erosion Control	50,000	70,000	12,000	132,000
122	DRAINAGE STRUCTURES	\$404,000	\$967,000	\$115,500	\$1,486,500





October 1, 2014 thru September 30, 2015



	Activity Code & Description	Primary Road	Local Road	State Trunkline	Totals
M160	Full Width Litter Pickup	0	0	0	0
	Patrol Litter Pickup	60,000	50,000	10,198	120,198
	Litter Hauling Contract	0	0	0	0
124	ROADSIDE CLEANUP	\$60,000	\$50,000	\$10,198	\$120,198
M170	Swath Mowing	200,000	175,000	35,000	410,000
M171	Mowing Contracts	90,000	0	0	90,000
M172	Weedspray Contracts	0	0	0	0
126	GRASS AND WEED CONTROL	\$290,000	\$175,000	\$35,000	\$500,000
M180	Approach Sweeping	25,000	4,000	2,000	31,000
M181	Curb Sweeping	200,000	40,000	25,000	265,000
M182	Freeway Sweeping	0	0	280,000	280,000
M183	Sweeping Contracts	0	0	0	0
M184	Sweeping Disposal	40,000	8,000	53,000	101,000
132	SWEEPING AND FLUSHING	\$265,000	\$52,000	\$360,000	\$677,000
M190	R.O.W. Fence Repair	8,000	3,000	50,000	61,000
137	R.O.W. FENCE REPAIR	\$8,000	\$3,000	\$50,000	\$61,000
M200	Other Routine Maintenance	8,000	15,000	3,000	26,000
139	OTHER ROUTINE MAINTENANCE	\$8,000	\$15,000	\$3,000	\$26,000
M210	Maintain Snow Route RT	825,000	90,000	440,000	1,355,000
M211	Maintain Snow Route OT	1,100,000	155,000	525,000	1,780,000
M212	Scrape/Salt Non-Route Road RT	40,000	625,000	0	665,000
M213	Scrape/Salt Non-Route Road OT	2,000	160,000	0	162,000
	Erect/Remove Snow Fence	80,000	20,000	5,000	105,000
M215	Winter Maintenance Contract	45,000	0	0	45,000
	Anti-Ice System	0	0	15,000	15,000
	Night Patrol	40,000	2,000	60,000	102,000
M230	Other Winter Maintenance	25,000	10,000	122,000	157,000
141	SNOW AND ICE REMOVAL	\$2,157,000	\$1,062,000	\$1,167,000	\$4,386,000





October 1, 2014 thru September 30, 2015



	Activity Code & Description	Primary Road	Local Road	State Trunkline	Totals
M240	Bridge Repair	20,000	10,000	6,000	36,000
151	STRUCTURE MAINTENANCE	\$20,000	\$10,000	\$6,000	\$36,000
M250	Structure Painting	0	0	0	0
152	STRUCTURE PAINTING	0	0	0	0
M280	Emergency Road Maintenance	20,000	8,000	24,000	52,000
190	EMERGENCY ROAD MAINTENANCE	\$20,000	\$8,000	\$24,000	\$52,000
TOTAL	FIELD BUDGET for MAINTENANCE	\$5,365,000	\$6,433,800	\$2,448,698	\$14,247,498
M500	Replace Steel Beam Guardrail RT	155,000	83,000	78,982	316,982
M501	Replace Steel Beam Guardrail OT	5,000	3,000	2,000	10,000
130	GUARDRAIL AND POST	\$160,000	\$86,000	\$80,982	\$326,982
M542	Pumphouse Energy	4,500	0	0	4,500
153	PUMPHOUSE ENERGY	\$4,500	\$0	\$0	\$4,500
M510	Sign Maintenance RT	250,000	275,000	121,248	646,248
M511	Sign Maintenance OT	30,000	30,000	13,000	73,000
M512	Sign Shop Work RT	0	0	0	0
	Sign Shop Work OT	0	0	0	0
	Overhead Signs - Electrical	750	0	500	1,250
	Overhead Signs - Non Electrical	16,000	0	500	16,500
M516	Other Traffic Maintenance	165,000	0	18,000	183,000
160	TRAFFIC SIGNS	\$461,750	\$305,000	\$153,248	\$919,998
M520	Relamp Electrical Device 3 Man	50,000	0	39,698	89,698
M521	Relamp Electrical Device 2 Man	25,000	0	18,000	43,000
M522	Signal Trouble Call RT	40,000	0	25,000	65,000
M523	Signal Trouble Call OT	67,000	0	40,000	107,000
M524	Controller Maintenance	20,000	0	15,000	35,000
M527	Signal Operations Adjustment	9,500	0	5,000	14,500
M528	Remove/Replace Signals	6,500	0	500	7,000
M529	Emergency Signal Remove/Repair RT	18,000	0	12,000	30,000
M530	Emergency Signal Remove/Repair OT	60,000	0	18,000	78,000





October 1, 2014 thru September 30, 2015



	Activity Code & Description	Primary Road	Local Road	State Trunkline	Totals
M531	Install Signals	5,000	0	50	5,050
M532	Signal Shop Work	1,500	0	0	1,500
M533	Signal Modernization	80,000	0	10,000	90,000
M540	Signal Energy	425,000	45,000	0	470,000
161	TRAFFIC SIGNALS	\$807,500	\$45,000	\$183,248	\$1,035,748
M550	Traffic Counter Maintenance	2,000	30,000	0	32,000
239	TRAFFIC COUNTER MAINTENANCE	\$2,000	\$30,000	\$0	\$32,000
M560	Paint Guidelines RT	120,000	1,000	0	121,000
M561	Paint Guidelines OT	1,000	0	0	1,000
M562	Pavement Messages RT	10,000	8,000	1,200	19,200
M563	Pavement Messages OT	1,000	0	0	1,000
162	PAVEMENT MARKINGS	\$132,000	\$9,000	\$1,200	\$142,200
M570	Delineator Maintenance RT	2,350	250	15,000	17,600
M571	Delineator Maintenance OT	0	0	0	0
164	DELINEATOR MAINTENANCE	\$2,350	\$250	\$15,000	\$17,600
M580	Attenuator Maintenance RT	0	0	5,000	5,000
M581	Attenuator Maintenance OT	0	0	1,000	1,000
165	ATTENUATOR MAINTENANCE	\$0	\$0	\$6,000	\$6,000
TOTAL	FIELD BUDGET for TRAFFIC	\$1,570,100	\$475,250	\$439,678	\$2,485,028





October 1, 2014 thru September 30, 2015



### CONSTRUCTION - PRIMARY ROADS and BRIDGES

	Design	R.O.W	Construction Engineering	Contract	Sign & Signal	Totals & Financing
W. O.	Cass Avenue - W	est of Heydenr	eich			
Slope Sta	abilization					
НМ	20,000		40,000	300,000		360,000
					MCDOR	360,000
W. O.	Garfield - South	of Millar to 17	Mile Road			
	Preventative Main					
НМ	49,000		122,000	813,000		984,000
					STU	650,400
					MCDOR	333,600
VI 37 10 1	Gratiot Avenue		w Haven Road			
V1 77 10 11	Gratiot Avenue - and Center Turn La 36,000		w Haven Road 67,500	450,000		553,500
Rehab a	nd Center Turn L			450,000	MCDOR	
Rehab a  HM  W. O.	and Center Turn La	ane				
Rehab a  HM  W. O.  Widen t	and Center Turn Lo 36,000 Hayes Road - 21	ane	67,500			553,500
Rehab a HM  W. O.  Widen t	and Center Turn Lo 36,000 Hayes Road - 21	ane	67,500 e Road (NC 60% - H	M 40%) - (Carry-c		3,679,770
Rehab a HM  W. O.  Widen t NC HM	and Center Turn Lo 36,000 Hayes Road - 21	ane	67,500 • Road (NC 60% - H 479,970	M 40%) - (Carry-c 3,199,800		3,679,770 2,453,180
Rehab a  HM  W. O.	and Center Turn Lo 36,000 Hayes Road - 21	ane	67,500 Road (NC 60% - H 479,970 319,980	3,199,800 2,133,200		3,679,770 2,453,180 6,132,950 4,906,663
Rehab a HM  W. O. Widen t NC HM	and Center Turn Lo 36,000 Hayes Road - 21	ane	67,500 Road (NC 60% - H 479,970 319,980	3,199,800 2,133,200 5,333,000	over)	3,679,770 2,453,180 6,132,950
Rehab a HM  W. O.  Widen t NC HM	and Center Turn Lo 36,000 Hayes Road - 21	ane	67,500 Road (NC 60% - H 479,970 319,980	3,199,800 2,133,200 5,333,000	over) TEDFC	3,679,770 2,453,180 6,132,950 4,906,663

Key Code: NC = New Construction; HM = Heavy Maintenance





October 1, 2014 thru September 30, 2015



### CONSTRUCTION - PRIMARY ROADS and BRIDGES

	2.4		Construction		Sign &	Totals &
100	Design	R.O.W	Engineering	Contract	Signal	Financing
W O A	Astronalitan Par	dayay M 07 to	M-3 (NC 33% - HN	1 6794) (Carry ov	arl	
	6 Lane Boulevar	The second second	M-5 (NC 55/6-TIN	10170) - (Cally-ov	<u>e1)</u>	
NC	72,600		297,000	1,980,000		2,349,600
НМ	147,400		603,000	4,020,000		4,770,400
Total	220,000		900,000	6,000,000		7,120,000
					TEDFC	3,164,527
					NHPP	1,401,240
					STU	234,233
					MCDOR	2,320,000
WON	Mound Road - L	596 to Rinke				
7.7	Mound Road - Le reventative Main 84,000	4	210,000	1,406,000		1,700,000
Capital F	reventative Main	4	210,000	1,406,000	CTI I	1,700,000
Capital I	reventative Main	4	210,000	1,406,000	STU MCDOR	1,700,000 =
Capital F HM  W. O. M	reventative Main	tenance B Mile Road to		1,406,000		1,125,000
Capital F HM  W. O. M Capital F	reventative Main 84,000 Mound Road - 18	tenance B Mile Road to		2,500,000		1,125,000
Capital F HM  W. O. M Capital F	Preventative Main 84,000 Mound Road - 18 Preventative Main	tenance B Mile Road to	M-59			1,125,000 575,000
Capital F HM  W. O. M Capital F	Preventative Main 84,000 Mound Road - 18 Preventative Main	tenance B Mile Road to	M-59		MCDOR	1,125,000 575,000 2,875,000
Capital F HM  W. O. M	Preventative Main 84,000 Mound Road - 18 Preventative Main	tenance B Mile Road to	M-59	2,500,000	MCDOR NHPP	1,125,000 575,000 2,875,000 1,373,800

Key Code: NC = New Construction; HM = Heavy Maintenance





October 1, 2014 thru September 30, 2015



#### **CONSTRUCTION - PRIMARY ROADS and BRIDGES**

1-	Design	R.O.W	Construction Engineering	Contract	Sign & Signal	Totals & Financing
	And the second s	-59 to 21 Mile	Road (NC 60% - HI	M 40%) - (Carry-o	ver)	
Widen to	5 Lanes					
NC			324,000	2,160,000		2,484,000
НМ			216,000	1,440,000		1,656,000
Total			540,000	3,600,000		4,140,000
					TEDFC	3,312,000
				MA	COMB TWP	414,000
					MCDOR	414,000
НМ	35,000					
						35,000
	27,				MCDOR	
W. O. V	'an Dyke - West	Road to Camp	ground (NC 50%-	HM 50%)	MCDOR	
W.O. V Widen to		Road to Camp	ground (NC 50% -	<u>HM 50%)</u>	MCDOR	
		Road to Camp	ground (NC 50% - 142,000	<u>HM 50%)</u> 947,000	MCDOR	35,000
Widen to NC	3 Lanes				MCDOR	35,000 1,169,750
Widen to NC HM	3 Lanes 75,750	5,000	142,000	947,000	MCDOR	35,000 1,169,750 1,169,750
Widen to NC HM	3 Lanes 75,750 75,750	5,000 5,000	142,000 142,000	947,000 947,000	MCDOR	1,169,750 1,169,750 2,339,500
Widen to	3 Lanes 75,750 75,750	5,000 5,000	142,000 142,000	947,000 947,000 1,894,000		35,000 35,000 1,169,750 1,169,750 2,339,500 1,515,200 412,150 412,150





October 1, 2014 thru September 30, 2015



#### **CONSTRUCTION - PRIMARY ROADS and BRIDGES**

Le	Design	R.O.W	Construction Engineering	Contract	Sign & Signal	Totals & Financing
	A SE TAX SESS OF A SECURITY	orth Avenue to	Fairchild (NC 60%	- HM 40%)		
Reconstru	ict and Widen					
NC	60,000	120,000				180,000
НМ	40,000	80,000				120,000
Total	100,000	200,000				300,000
				M	ACOMB TWP	150,000
					MCDOR	150,000
NC HM Total	48,000 48,000 96,000		72,000 72,000 144,000	480,000 480,000 960,000		600,000 600,000 1,200,000
					STU	883,200
					ROMEO	158,400
					MCDOR	158,400
W.O. 3 Pave Gra		ampground to F	Fisher - (Carry-over)			
НМ			315,000	2,100,000		2,415,000
					STPU	1,680,000
					n in milin	265 500
					RAY TWP MCDOR	367,500 367,500





October 1, 2014 thru September 30, 2015



#### CONSTRUCTION - PRIMARY ROADS and BRIDGES

	Design	R.O.W	Construction Engineering	Contract	Sign & Signal	Totals & Financing
W.O. 7		nal Accountings				
НМ				100,000		100,000
					MCDOR	100,000
W.O. Z	2015 Survey & ? Wide	Design				
	100,000					100,000
					MCDOR	100,000
W.O. Z		Preservation - Pri	imary			
НМ	50,000		150,000	1,500,000		1,700,000
					MCDOR	1,700,000
W.O. 7	2015 Rural Roa Wide	d Resurfacing				
НМ	21,000		36,000	356,000		413,000
					STL	285,000
					MCDOR	128,000





October 1, 2014 thru September 30, 2015



#### **CONSTRUCTION - PRIMARY ROADS and BRIDGES**

	Design	R.O.W	Construction Engineering	Contract	Sign & Signal	Totals & Financing	è
W.O.	2015 Various Co Wide	ounty Roads GF	Α				
НМ	330,700		621,200	4,135,150		5,087,050	
					STU MCDOR	3,308,117 1,778,933	
W.O.	2015 Bridge Ins Wide	pection - Prima	Υ¥				
НМ				60,000		60,000	В
					MCDOR	60,000	
W.O.	2015 Guardrail I Wide	<u>nstallation</u>					
НМ	11,000		18,000	225,000		254,000	
					MCDOR	254,000	
W.O.	2015 Signal Mod Wide	ernizations					
НМ	13,000				260,000	273,000	
					MCDOR	273,000	





October 1, 2014 thru September 30, 2015



#### **CONSTRUCTION - PRIMARY ROADS and BRIDGES**

	Design	R.O.W	Construction Engineering	Contract	Sign & Signal	Totals & Financing
W.O.	2015 New Signals Wide					
НМ	7,000				130,000	137,000
					MCDOR	137,000
W.O. County	2015 LED Retrofit Wide					
НМ	11,000		36,000	225,000		272,000
					MCDOR	272,000
W.O. County	2015 Soil Borings Wide					
НМ	2,000		3,000	21,000		26,000
					MCDOR	26,000
	Signal Upgrades - ( Hayes, Harper, Garf	the contract of the contract o	Road, Schoenherr			
НМ			1,000	1,000		2,000
					CMAQ	1,000





October 1, 2014 thru September 30, 2015



#### **CONSTRUCTION - PRIMARY ROADS and BRIDGES**

Design	R.O.W	Construction Engineering	Contract	Sign & Signal	Totals & Financing
W. O. Signal Upgrades Metropolitan Parkway - Cr to Cross-over East of Harp	ross-over West of I	Ryan			
НМ		1,000	1,000		2,000
				CMAQ MCDOR	1,000 1,000
W. O. Signal Upgrades Mound Road - 9 Mile to 1					
НМ		19,250	120,000		139,250
			CTEDI I	HSIP	95,000
			STERLIN	IG HEIGHTS WARREN MCDOR	3,000 4,000 37,250
W. O. Signal Upgrades 21 Mile Road - Van Dyke	No. of the American Street, and the Street, St				
НМ		19,250	120,000		139,250
				HSIP MCDOR	95,000 44,250





October 1, 2014 thru September 30, 2015



#### CONSTRUCTION - PRIMARY ROADS and BRIDGES

Design	R.O.W	Construction Engineering	Contract	Sign & Signal	Totals & Financing
W. O. Signal Upgrades 9 Mile at Marmon/Mario 22 Mile at Shelby, Hayes a	n, 21 Mile at Tilch	1			
НМ		19,250	120,000		139,250
			STERLIN	HSIP NG HEIGHTS WARREN	95,000 1,500 6,250
W. O. Wireless Backha	uls - (Carry-over)			MCDOR	36,500
Various Locations					
НМ		88,400	650,000		738,400
				CMAQ MCDOR	650,000 88,400
W. O. Signal Optimizat Hoover, Hayes, Harper, G					
НМ			83,000		83,000
				CMAQ	83,000





October 1, 2014 thru September 30, 2015



#### **CONSTRUCTION - PRIMARY ROADS and BRIDGES**

	Design	R.O.W	Construction Engineering	Contract	Sign & Signal	Totals & Financing
W.O. (	William Value of the State of t	ation & Air Q	uality - (Carry-over)			
НМ	45,000		8,000	45,000		98,000
					CMAQ MCDOR	45,000 53,000
	Congestion Mitig		uality - (Carry-over)			
НМ	45,000		8,000	44,000		97,000
					CMAQ MCDOR	44,000 53,000
	Congestion Mitig		uality - (Carry-over)			
НМ	55,000		9,000	53,000		117,000
					CMAQ MCDOR	53,000 64,000
100 300 00	Congestion Mitig	ation & Air Qu	uality - (Carry-over)			
НМ	25,000		4,000	25,000		54,000
					CMAQ MCDOR	25,000 29,000





October 1, 2014 thru September 30, 2015



#### **CONSTRUCTION - PRIMARY ROADS and BRIDGES**

Design	R.O.W	Construction Engineering	Contract	Sign & Signal	Totals & Financing
W. O. Signal Optimizati Metropolitan Parkway	on - (Carry-over)				
НМ			116,000		116,000
				CMAQ	116,000
W. O. 2013 Safety Proje 3 Full Modernizations	cts - (Carry-over)				
НМ		4,000	50,000		54,000
				HSIP MCDOR	10,000 44,000
W. O. 2014 Safety Proje Metropolitan Parkway	cts - (Carry-over)				
НМ		128,000	800,000		928,000
				HSIP MCDOR	600,000 328,000
W. O. 2014 Safety Projections	cts - (Carry-over)				
НМ		160,000	1,000,000		1,160,000
				HSIP MCDOR	600,000





TOTALS . . . PRIMARY ROADS and BRIDGES

\$210,000

\$1,632,200

### Macomb County Department of Roads

October 1, 2014 thru September 30, 2015



#### CONSTRUCTION - PRIMARY ROADS and BRIDGES

Design	R.O.W	Construction Engineering	Contract	Sign & Signal	Totals & Financing
W. O. Signal Optimiz					
Mound Road, 10, 12, & Schoenherr Road	15 Mile Roads				
in.			870,000		870,000
НМ			2024354		
				CMAQ	870,000
W.O. 2015 Traffic C TOC Operations, Maint			1,700,000	CMAQ	2,125,000

Key Code: NC = New Construction; HM = Heavy Maintenance

\$37,776,150

\$5,430,800

\$390,000

\$45,439,150





October 1, 2014 thru September 30, 2015



#### CONSTRUCTION - LOCAL ROADS and BRIDGES

Design	R-O-W	Constr Engineering	Contract	Sign & Signal	Totals & Financing	
W. O. Chapman l Replace Bridge	Road x Deer Creek	- (Carry-over)				
НМ	5,000	101,250	675,000		781,250	
ПМ	3,000	101,230	075,000		701,230	В
			LO	CAL BRIDGE	641,250	
				MCDOR	140,000	Į
W. O. East Arche	r Drive x Canal - (C	Carry-over)				
Replace Bridge						
НМ 30,000	5,000	79,500	530,000		644,500	В
			LO	CAL BRIDGE	503,500	
				RRISON TWP	70,500	
				MCDOR	70,500	
W. O. Irwin Road Replace Culvert	at Coon Creek					
HM 10,000		45,000	350,000		405,000	
				MCDOR	405,000	
W. O. Lakeshore	Drive x Canal					
Replace Bridge						
HM 47,200	10,000	88,500	590,000		735,700	В
			LO	CAL BRIDGE	560,500	
			HAI	RRISON TWP	87,600	
				MCDOR	87,600	





October 1, 2014 thru September 30, 2015



### CONSTRUCTION - LOCAL ROADS and BRIDGES

Design	R-O-W	Constr Engineering	Contract	Sign & Signal	Totals & Financing
W. O. Luchtman Ro Pave Gravel	oad - North of 25	Mile Road to 26 M	Mile Road		
HM 55,000	5,000	110,000	850,000		1,020,000
			MA	ACOMB TWP MCDOR	612,000 408,000
W. O. Wolcott Roac Replace Bridge	l x Deer Creek -	(Carry-over)			
НМ		69,750	465,000		534,750
			LO	CAL BRIDGE MCDOR	441,750 93,000
W. O. 24 Mile Road Pave Gravel	- East of Spring	dale to Foss - (Cart	y-over)		
НМ		150,000	1,000,000		1,150,000
			MA	ACOMB TWP MCDOR	690,000 460,000
W. O. 30 Mile Road Pave Gravel	/Powell - M-53 I	East of Powell/Pow	ell 30 Mile Road	to 1/2 Mile North	
HM 70,000		180,000	1,000,000		1,250,000
			WASHIN	NGTON TWP MCDOR	750,000 500,000





October 1, 2014 thru September 30, 2015



### CONSTRUCTION - LOCAL ROADS and BRIDGES

-	Design	R-O-W	Constr Engineering	Contract	Sign & Signal	Totals & Financing
	33 Mile Road :	x North Branch	Clinton River - (C	Carry-over)		
НМ	62,000	10,000	116,250	775,000		963,250
				LC	DCAL BRIDGE MCDOR	736,250 227,000
W.O.		t Preservation -	Local			
НМ	50,000		150,000	1,500,000		1,700,000
					MCDOR	1,700,000
W.O.		on Reconstruct	ion			
НМ	112,000		240,000	1,648,000		2,000,000
					TOWNSHIPS MCDOR	1,000,000





October 1, 2014 thru September 30, 2015



### CONSTRUCTION - LOCAL ROADS and BRIDGES

Design	R-O-W	Constr Engineering	Contract	Sign & Signal	Totals & Financing
W. O. 2015 Limest	one Program - Lo	ocal			
County Wide					
НМ			1,170,000		1,170,000
				TOWNSHIPS MCDOR	117,000 1,053,000
W. O. 2015 Non-M County Wide	lotorized Projects	í.			
НМ			125,000		125,000
				MCDOR	125,000
W. O. 2015 - Bridge County Wide	Inspection - Loc	<u>al</u>			
НМ			15,000		15,000