# Macomb County Department of Roads 2013-2014 Budget

Robert P. Hoepfner, P.E., Director of Roads



October 1, 2013 through September 30, 2014





October 1, 2013 thru September 30, 2014



### INDEX

Description	Pages
RESOLUTION	
2013/2014 Budget by Category	1 - 2
2013/2014 Budget Resolution	3 - 5
County Road System Mileage	6
REVENUES	
Michigan Transportation Funds	7
EXPENDITURES	
Equipment and Capital Projects	8 - 14
Memberships and Conferences	15 - 20
Special Requests	21 - 27
Road Maintenance by Cost Activity	28 - 32
CONSTRUCTION PROGRAM	
Construction Program with Financing	33 - 49

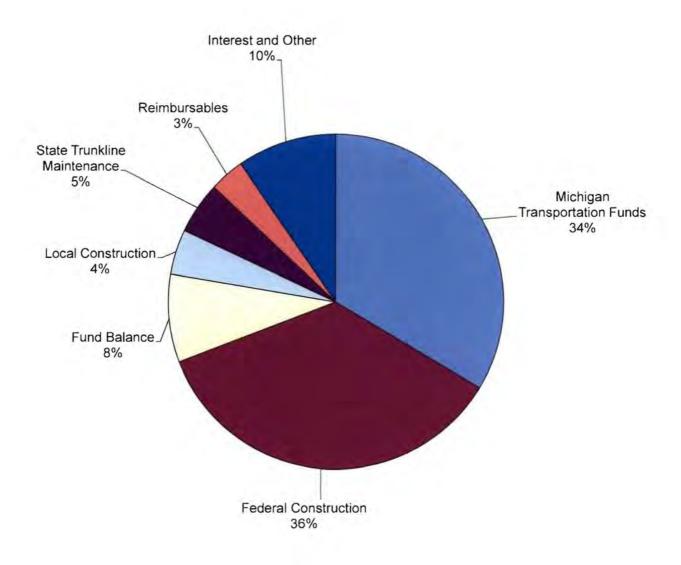




October 1, 2013 thru September 30, 2014



### 2013/2014 Budgeted Revenues by Category





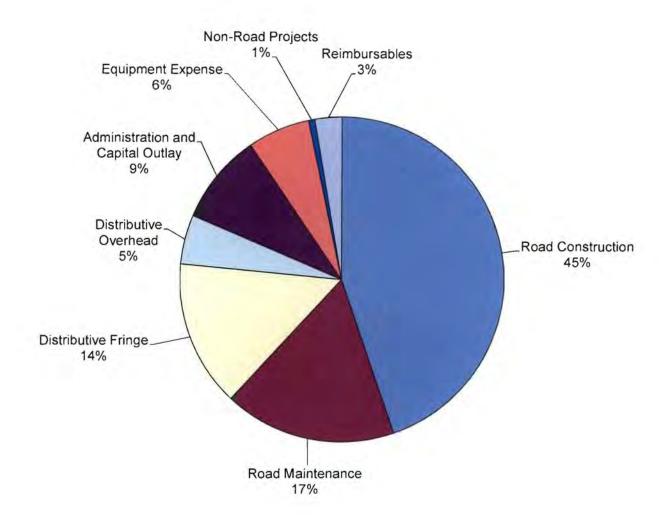


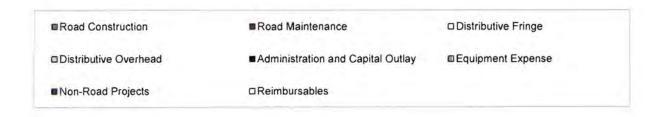


October 1, 2013 thru September 30, 2014



### 2013/2014 Budgeted Expenditures by Category









October 1, 2013 thru September 30, 2014



#### GENERAL APPROPRIATIONS ACT

BE IT RESOLVED, that revenues for the fiscal year commencing October 1, 2013 and ending September 30, 2014 are hereby appropriated by account consistent with the Uniform Chart of Accounts prescribed by the Department of Treasury, as follows:

Account No.	Description	2011/2012 Actual	2012/2013 Original Budget	2013/2014 Original Budget
490.000	Permit Fees	\$260,840	\$420,000	\$420,000
491.000	Tap-in Fees	1,250	1,200	1,200
493.000	Cab Card Fees	46,100	50,000	50,000
494.000	Review for Site Plan Fee	8,100	10,000	10,000
510.000	Grants	203,815	1,742,323	491,000
511.000	Federal Construction Projects	19,007,747	31,852,600	33,279,500
535.000	Other Federal Funds	0	250,000	250,000
546.000	Michigan Transportation Fund	34,868,515	35,219,000	35,219,000
546.000	Build Michigan Fund	1,315,269	1,320,000	1,320,000
547.000	Local Bridge Fund	479,112	4,930,500	5,053,050
583.001	Cities	566,188	599,000	272,150
583.002	County Appropriation	780,393	0	0
583.004	Townships	1,307,802	3,013,400	4,469,555
608.000	Subdivision Inspection	3,776	25,000	35,000
609.000	Driveway Installation Fees	9,214	15,000	15,000
610.000	Sundry Accounts Receivable	1,047,073	1,012,500	2,471,000
627.000	State Trunkline Maintenance	7,037,784	5,475,995	5,483,775
628.000	State Non-Maintenance	159,782	650,000	650,000
645.000	Plans and Specifications	1,320	2,000	1,500
650.000	Material Handling Fees	54,652	36,500	36,500
665.000	Interest Earned	192,449	171,296	113,569
669.000	Equipment Rental Credits	6,190,453	6,692,870	6,751,750
673.000	Sales of Property and Equipment	71,932	98,033	83,000
680.000	Other Construction Contributions	102,181	75,000	0
685.000	Accident Recovery	137,930	100,000	100,000
690.000	Depreciation Credits	2,136,210	2,676,000	3,143,000
696.000	Capital Projects Fund Transfer	275,000	0	0
	Miscellaneous Revenue	8,152	2,050	1,850
OTAL REVEN	NUES - COUNTY ROAD FUND	\$76,273,037	\$96,440,267	\$99,721,399





October 1, 2013 thru September 30, 2014



#### GENERAL APPROPRIATIONS ACT

AND, BE IT FURTHER RESOLVED, that expenditures for the fiscal year commencing October 1, 2013 and ending September 30, 2014 are hereby appropriated on an activity basis consistent with the Uniform Chart of Accounts prescribed by the Department of Treasury, as follows:

Activity No.	Description	2011/2012 Actual	2012/2013 Original Budget	2013/2014 Original Budget
451	Primary Road Construction	\$3,526,573	\$10,050,900	\$10,342,042
459	Primary Road Heavy Maintenance	15,543,414	24,818,200	26,085,288
460	Primary Bridge Heavy Maintenance	4,245,825	2,844,731	1,236,726
464	Primary Drain Assessment	0	30,000	0
467	Primary Road Maintenance	7,813,635	8,666,350	9,322,500
481	Local Road Construction	102	50,000	50,000
489	Local Road Heavy Maintenance	2,476,223	1,646,825	6,432,490
490	Local Bridge Heavy Maintenance	237,701	2,662,118	4,510,101
494	Local Drain Assessment	73,609	75,000	65,000
497	Local Road Maintenance	5,681,899	6,479,350	6,352,200
505	Sundry Accounts Receivable	753,755	816,000	2,278,500
507	Subdivision Inspection	627	8,000	18,000
508	Permit Inspection	159,088	215,000	215,000
510	Direct Equipment	2,936,090	3,530,500	3,693,500
511	Indirect Equipment	1,540,419	1,852,450	1,928,510
512	Operating Equipment	1,065,132	1,175,000	1,175,000
513	Fringe Benefits	15,595,833	18,296,100	15,918,200
514	Distributive	4,660,820	5,266,875	5,320,741
515	Administration	596,102	729,085	871,865
516	Engineering	1,108,335	1,090,000	1,090,000
517	State Trunkline Maintenance	4,610,440	3,389,283	3,074,000
518	State Non-Maintenance	101,470	475,000	452,500
521	Non-Road Projects	2,320,652	2,221,000	559,854
901	Capital Outlay	1,851,398	7,067,029	7,835,175
902	Capital Projects Fund	0	171,296	113,569
906	Bond and Note Payments	14,643	13,985	12,249
TOTAL EXPE	NDITURES -		1	
(	COUNTY ROAD FUND	\$76,913,781	\$103,640,077	\$108,953,010
BUDGETED N	NET REVENUES (EXPENDITURES)	(\$640,744)	(\$7,199,810)	(\$9,231,611)
	TED AVAILABLE FUND BALANCE OR YEARS - PROJECTED			51,786,226
PROJECTED I	FUND BALANCE AT END OF BUDGET YE	EAR		\$42,554,615
		4.4		





October 1, 2013 thru September 30, 2014



### GENERAL APPROPRIATIONS ACT

Activity No.	Description	2011/2012 Actual	2012/2013 Original Budget	2013/2014 Original Budget
677	General Liability Fund	199,883	300,000	300,000
TOTAL EXPEN	DITURES -			
G	ENERAL LIABILITY FUND	199,883	300,000	300,000
902	Capital Projects Fund	279,383	0	0
TOTAL EXPENS	DITURES - APITAL PROJECTS FUND	279,383	0	0
665.000	Interest Earned	34,849	30,000	30,000
699,000	Transfer-In Control	0	0	0
TOTAL REVEN	UES -			
G	ENERAL LIABILITY FUND	34,849	30,000	30,000
665.000	Interest Earned	5,193	3,500	3,500
699.000	Transfer-In Control	0	0	0
TOTAL REVEN	UES -			
C.	APITAL PROJECTS FUND	5,193	3,500	3,500





October 1, 2013 thru September 30, 2014



### 2013 - 2014 STATISTICS

#### I-ROAD MILES

County-Wide Primary Mileage	429.97	miles
County-Wide Local Mileage	1,250.26	miles
State Trunkline Actual C/L Mileage	210.11	miles

#### II - FEDERAL AID MILES

Federal Aid Urban Primary Mileage	317.34	miles
Federal Aid Urban Local Mileage	941.48	miles

#### III - LANE MILES

State Trunkline Lane Miles Maintained by MCDOR 662.35 miles

#### NUMBER OF STRUCTURES MAINTAINED by MACOMB COUNTY DEPARTMENT OF ROADS

Bridges	219	bridges
County Primary System	100	structures
County Local System	119	structures
Bridges Closed to Traffic	4	
Bridges Posted	15	

#### NUMBER OF DRAINAGE STRUCTURES 20' - 0" or LESS

Drainage Structures - Total	521
Drainage Structures Closed to Traffic	2
Drainage Structures Posted	2

#### EXTERNAL FORMULA DISTRIBUTION, ACT 51, P.A. 1951 AS AMENDED

Michigan Department of Transportation	39.10%
Counties	39.10%
Cities	21.80%





October 1, 2013 thru September 30, 2014

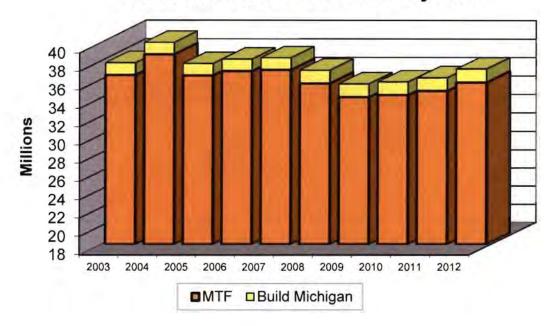


#### MICHIGAN TRANSPORTATION FUNDS

Fiscal Year 2013/2014 Budget

	Gas & Weight Funds	Build Michigan Funds
October	\$2,319,000	\$110,000
November	2,819,000	110,000
December	2,819,000	110,000
January	3,299,000	110,000
February	3,719,000	110,000
March	2,819,000	110,000
April	2,999,000	110,000
May	2,699,000	110,000
June	2,919,000	110,000
July	2,610,000	110,000
August	2,999,000	110,000
September	3,189,000	110,000
Engineering	10,000	0
	\$35,219,000	\$1,320,000

### Actual Revenue for the last 10 years







October 1, 2013 thru September 30, 2014



### **EQUIPMENT and CAPITAL PROJECTS**

#### SUMMARY

CAPITALIZ	ZED EQUIP	MENT:	
901	976.000	Numbered Equipment - Unlicensed	\$471,725
901	977.000	Shop Equipment	95,650
901	978.000	Engineering Equipment	74,000
901	979.052	Yard & Storage New Haven SC	30,000
901	979.054	Yard & Storage Shelby SC	2,300
901	980.000	Office Equipment	13,500
901	980.001	Office Furniture	5,500
901	980.002	Computer Hardware	110,000
901	980.003	Computer Software	120,500
901	981.000	Numbered Equipment - Licensed	1,396,000
TOTAL CA	PITALIZED	EQUIPMENT =	\$2,319,175
NON-CAPI	TALIZED E	QUIPMENT:	
	728.010	Office Machines	\$400
	728.020	Office Furniture	5,400
	728.050	Computer Equipment	18,700
	729.000	Engineering Supplies	4,536
	790.000	Small Road Tools	505
TOTAL NO	N-CAPITAL	LIZED EQUIPMENT =	\$29,541
CAPITAL F	PROJECTS:		
901	974.090	Land Improvements - Admin Bldg	\$250,000
901	975.030	Buildings - Clinton Service Center	81,000
901	975.050	Buildings - Washington SC	15,000
901	975.090	Administration Building	10,000
901	975.098	Macomb Joint Operations Center	5,150,000
901	980.000	Office Equipment	10,000
TOTAL CA	PITAL PRO	JECTS =	\$5,516,000





October 1, 2013 thru September 30, 2014



				Account
		Trade-In	Cost	Number
	(02) FINANCE AND M.I.S.			
1	High Level Color Copier/Printer		\$36,000	980.002
15	Personal Computer Upgrades		15,000	728,050
8	Laptop Upgrades		12,000	980.002
5	CAD Workstation Upgrades		10,000	980.002
	Network Project - Upgrade Exchange Server		12,000	980.002
	Network Project - Upgrade 4 Remote Site Router Equipment		10,000	980.002
1	Tablet - Administration		800	728.050
2	Scanners - HR and Purchasing		2,000	728.050
1	Color Laser Printer		900	728.050
	Adobe Acrobat Pro Upgrades (50 Licenses)		10,500	980.003
	Precision Computer Solutions Software Upgrades		110,000	980.003
		_	\$219,200	
1	(03) PERSONNEL Dymo 450 Label Printer		\$200 \$200	728.010
7	(11) WASHINGTON TOWNSHIP SERVICE CENTER Loader - John Deere 724	6507	\$280,000	981.000
1	F-450 with 12 Foot Stake Body Liftgate	1031	40,000	981.000
1	Liftgate for Above	1031	5,000	976.000
1	Trailer Hitch Plate for Above		5,000	976.000
1	Vanair with 200 Skid Mount with 30 Gallon Air Tank & Cable Booster	6708/6716	15,000	976.000
1	Solar Powered Arrowboard - Trailer Mounted	6227	7,500	976.000
1	Dump Box Safety Locks	2221	1,200	977.000
1	Drill Sharpener Model DD750X		175	790.000
1	Metabo Cut of Tool 6" Angle		250	790.000
1				
1	Chainsaw	643705	275	976.000
1 1		643705	275 80	976.000 790.000





October 1, 2013 thru September 30, 2014



#### EQUIPMENT AND CAPITAL PROJECTS

				Account
		Trade-In	Cost	Number
	(12) NEW HAVEN SERVICE CENTER			
1	F-450 with 3 Yard Dump	1510	\$50,000	981.000
1	Front Broom Assembly for Above	3510	4,500	976.000
1	Front Plow for Above	4510	5,500	976.000
1	Tandem Axle Uni-Body Truck	151202	180,000	981.000
1	Wing Plow for Above		20,000	976.000
1	UB Blade for Above		30,000	976.000
1	Solar Powered Arrowboard - Trailer Mounted	638705	7,500	976.000
2	Double Walled 7,000 Gallon Brine Tanks		30,000	979.052
1	Dump Box Safety Lock		1,200	977.000
1	Mini-Ductor II		550	977.000
1	20" Chain Saw	6441	500	976.000
1	24" Chain Saw	6433	500	976.000
1	Weed Whip Trimmer	6993	500	976.000
1	Weed Whip Trimmer	6990	500	976.000
1	3" Trash Pump	6628	1,800	977.000
1	Portable Hoist		36,000	977.000
		<del>-</del>	\$369,050	
		_		

#### (13) CLINTON TOWNSHIP SERVICE CENTER

1	Tandem Axle Dump Truck	1738	\$130,000	981.000
1	Wing Plow for Above		20,000	976.000
1	UB Blade, Salt Spreader, Tailgate Tank for Above		80,000	976.000
1	Vactor Tandem Axle - 14 Yard Waste	170403	425,000	981.000
2	Solar Powered Arrowboard - Trailer Mounted	629303/623605	15,000	976.000
1	F-250 Pick-Up Truck 4x4	121303	24,000	981.000
1	Front Plow for Above		4,000	976.000
1	Sandvik Blades for Grader		8,000	976.000
1	Cannon Copier		3,500	980,000
			\$709,500	





October 1, 2013 thru September 30, 2014



				Account
		Trade-In	Cost	Number
	(14) SHELBY TOWNSHIP SERVICE CENTER	6247	\$7,500	976.000
1	Solar Powered Arrowboard - Trailer Mounted	1729	130,000	981.000
1	Tandem Axle Dump Truck	1729	20,000	976.000
1	Wing Plow for Above		80,000	976.000
1	UB Blade, Salt Spreader, Tailgate Tank for Above		8,000	976.000
1	Sandvik Blade for Grader Total 12' Long		14,000	976.000
1	Point Breaker for Skid Steer		1,200	977.000
1	Dies for Hydraulic Hose Fabrication Macine - 3/4" & 1"		350	976.000
1	Weed Whip - STIHL Fs90R Trimmer		200	728.010
1	Fax Machine for Office		2,300	979.054
1	Electrical Pump for Brine/Storage	-	\$263,550	919.034
	(15) VEHICLE MAINTENANCE			
1	F-450 with 12 Foot Stake Body Liftgate	1015	\$40,000	981.000
1	Liftgate for Above		5,000	976.000
1	Trailer Hitch for Above		5,000	976.000
1	Vanair Arc 200 Skid Mound Welder	6710	15,000	976.000
	with 30 Gallon Air Tank and Jumper Booster Extension	6715		
1	Single Stage Center Post Tire Changer - Air Powered	6098	4,500	
			\$69,500	-
	(18) RIGHT OF WAY		24.75	.55.64
1	Furniture		\$500	-
			\$500	0





October 1, 2013 thru September 30, 2014



Traffic Conference Room Chairs			Trade-In	Cost	Account Number
F-450 Cab and Chassis with Service Body	1.	Traffic Conference Room Chairs 1/2 Ton Pickup with Beacons and Arrow Bar	1249	20,000 900	981.000
F-450 Cab and Chassis with Service Body		(22) FLECTRICAL SHOP			
1 29' Boom and Bucket	1		100807	\$35,000	981,000
John Deere Skidsteer Excavator   6788   32,000   981.000     Backhoe Attachment for Above   9,800   976.000     48" Trencher for Above   3,000   976.000     Trailer for Above   6233   10,000   981.000     Truck Mounted 65 MPH Crash Attenuator   665308   16,000   976.000     Truck Mounted Arrow Board   6255   2,500   976.000     6500 Watt Honda 120/240 Single Phase Generator   675102   3,000   976.000     Sets of Office Furniture   3,000   980.001     Stihl 18" Chain Saw   500   976.000     Stihl 18" Chain Saw   500   976.000     Mimaki * #] V33-160   827   \$30,000   980.002     Core Machine DD-200 Hilti Coring System   6919   6,500   977.000     Hydraulic Post Driver - SKIDRIL HP16   2,800   976.000     Cordless Drills - 1/2" Drive, 18 Volt Lithium Ion   600   977.000     Shelving Racks   1,500   980.001	1				
Backhoe Attachment for Above   9,800   976.000     48" Trencher for Above   3,000   976.000     Trailer for Above   6233   10,000   981.000     Truck Mounted 65 MPH Crash Attenuator   665308   16,000   976.000     Truck Mounted Arrow Board   6255   2,500   976.000     6500 Watt Honda 120/240 Single Phase Generator   675102   3,000   976.000     Sets of Office Furniture   3,000   980.001     Stihl 18" Chain Saw   500   976.000     Mimaki - #JV33-160   827   \$30,000   980.002     Core Machine DD-200 Hilti Coring System   6919   6,500   977.000     Temporary Sign Stands   1,200   977.000     Hydraulic Post Driver - SKIDRIL HP16   2,800   976.000     Cordless Drills - 1/2" Drive, 18 Volt Lithium Ion   600   977.000     Shelving Racks   1,500   980.001	- 3	John Deere Skidsteer Excavator	37.77		
1 48" Trencher for Above       3,000 976.000         1 Trailer for Above       6233       10,000 981.000         1 Truck Mounted 65 MPH Crash Attenuator       665308       16,000 976.000         1 Truck Mounted Arrow Board       6255       2,500 976.000         1 6500 Watt Honda 120/240 Single Phase Generator       675102       3,000 980.001         2 Sets of Office Furniture       3,000 980.001         3 Stihl 18" Chain Saw       500 976.000         4 Mimaki - #JV33-160       827 \$30,000 980.002         1 Core Machine DD-200 Hilti Coring System       6919 6,500 977.000         10 Temporary Sign Stands       1,200 977.000         1 Hydraulic Post Driver - SKIDRIL HP16       2,800 976.000         3 Cordless Drills - 1/2" Drive, 18 Volt Lithium Ion       600 977.000         1 Shelving Racks       1,500 980.001	1	Backhoe Attachment for Above	24.50		
1 Truck Mounted 65 MPH Crash Attenuator       665308       16,000       976.000         1 Truck Mounted Arrow Board       6255       2,500       976.000         1 6500 Wart Honda 120/240 Single Phase Generator       675102       3,000       976.000         2 Sets of Office Furniture       3,000       980.001         1 Stihl 18" Chain Saw       500       976.000         **164,800       \$164,800 <td>1</td> <td>48" Trencher for Above</td> <td></td> <td></td> <td></td>	1	48" Trencher for Above			
1 Truck Mounted Arrow Board       6255       2,500       976.000         1 6500 Watt Honda 120/240 Single Phase Generator       675102       3,000       976.000         2 Sets of Office Furniture       3,000       980.001         1 Stihl 18" Chain Saw       500       976.000         **Stihl 18" Chain Saw         **Case of Office Furniture         3,000       980.001         **Stihl 18" Chain Saw         **Stihl 18" Chain Saw         **Stihl 18" Chain Saw         **Stihl 18" Chain Saw         **Stil 18" Chain Saw	1	Trailer for Above	6233	10,000	981.000
1 6500 Watt Honda 120/240 Single Phase Generator 2 Sets of Office Furniture 3,000 980.001 1 Stihl 18" Chain Saw 500 976.000  \$164,800   (23) SIGN SHOP 1 Mimaki - #]V33-160 1 Core Machine DD-200 Hilti Coring System 1 Temporary Sign Stands 1 Hydraulic Post Driver - SKIDRIL HP16 2 R800 976.000 1 Shelving Racks 1,500 980.001	1	Truck Mounted 65 MPH Crash Attenuator	665308	16,000	976.000
2   Sets of Office Furniture   3,000   980.001     1   Stihl 18" Chain Saw   500   976.000     3   164,800   \$164,800     4   23) SIGN SHOP	1	Truck Mounted Arrow Board	6255	2,500	976.000
Stihl 18" Chain Saw   500   976.000   \$164,800   \$164	1	6500 Watt Honda 120/240 Single Phase Generator	675102	3,000	976.000
\$164,800   \$164,800	2	Sets of Office Furniture		3,000	980.001
(23) SIGN SHOP         1 Mimaki - #JV33-160       827       \$30,000       980.002         1 Core Machine DD-200 Hilti Coring System       6919       6,500       977.000         10 Temporary Sign Stands       1,200       977.000         1 Hydraulic Post Driver - SKIDRIL HP16       2,800       976.000         3 Cordless Drills - 1/2" Drive, 18 Volt Lithium Ion       600       977.000         1 Shelving Racks       1,500       980.001	1	Stihl 18" Chain Saw	_	500	976.000
1       Mimaki - #JV33-160       827       \$30,000       980.002         1       Core Machine DD-200 Hilti Coring System       6919       6,500       977.000         10       Temporary Sign Stands       1,200       977.000         1       Hydraulic Post Driver - SKIDRIL HP16       2,800       976.000         3       Cordless Drills - 1/2" Drive, 18 Volt Lithium Ion       600       977.000         1       Shelving Racks       1,500       980.001			1-	\$164,800	
1       Mimaki - #JV33-160       827       \$30,000       980.002         1       Core Machine DD-200 Hilti Coring System       6919       6,500       977.000         10       Temporary Sign Stands       1,200       977.000         1       Hydraulic Post Driver - SKIDRIL HP16       2,800       976.000         3       Cordless Drills - 1/2" Drive, 18 Volt Lithium Ion       600       977.000         1       Shelving Racks       1,500       980.001		(23) SIGN SHOP			
1       Core Machine DD-200 Hilti Coring System       6919       6,500       977.000         10       Temporary Sign Stands       1,200       977.000         1       Hydraulic Post Driver - SKIDRIL HP16       2,800       976.000         3       Cordless Drills - 1/2" Drive, 18 Volt Lithium Ion       600       977.000         1       Shelving Racks       1,500       980.001	1		827	\$30,000	980.002
10 Temporary Sign Stands       1,200       977.000         1 Hydraulic Post Driver - SKIDRIL HP16       2,800       976.000         3 Cordless Drills - 1/2" Drive, 18 Volt Lithium Ion       600       977.000         1 Shelving Racks       1,500       980.001					
1       Hydraulic Post Driver - SKIDRIL HP16       2,800       976.000         3       Cordless Drills - 1/2" Drive, 18 Volt Lithium Ion       600       977.000         1       Shelving Racks       1,500       980.001	0.00		N. ec		
3 Cordless Drills - 1/2" Drive, 18 Volt Lithium Ion 600 977.000 1 Shelving Racks 1,500 980.001		- 1888 - 1881 - 1982 - 1882 - 1882 - 1882 - 1882 - 1882 - 1882 - 1882 - 1882 - 1882 - 1882 - 1882 - 1882 - 1882			
1 Shelving Racks1,500 980.001					
	100	Shelving Racks		1,500	980.001
				\$42,600	





October 1, 2013 thru September 30, 2014



	Trade-In	Cost	Account Number
(24) ENGINEERING			
Miscellaneous Lab Equipment		\$4,000	978.000
Miscellaneous Survey Equipment		5,000	978.000
7 Troxler Transportation Boxes		4,536	729.000
2 Robotic Total Stations	61011186		
	61210098	65,000	978.000
		\$78,536	
(31) PURCHASING			
1 Inventory Storage		\$1,000	980.001
Emergency Fund		40,000	977.000
The contract of the contract o		\$41,000	

TOTAL CARRY-OVERS FROM 2012/2013 BUDGET	\$0
TOTAL NEW REQUESTS FOR 2013/2014 BUDGET	2,338,716
TOTAL FIXED ASSETS	\$2,338,716





October 1, 2013 thru September 30, 2014



#### EQUIPMENT AND CAPITAL PROJECTS

	Trade-In	Cost	Account Number
CAPITAL PROJECTS			
Sandblast and Paint Fuel Canopy at Washington Service Center		\$15,000	975.050
Epoxy Floor Coating for Sign Fabrication Room		6,000	975.030
Capital Improvements - New Administration Building		10,000	975.090
Phone Project for Off-Site Locations		10,000	980.000
Site Work for Joint Operations Center		250,000	974.090
Macomb County Joint Operations Center Building Renovation		5,150,000	975.098
\$3,980,000 Reimbursed with CMAQ Funds		1400001-01-0	
Capital Improvements all Service Centers		75,000	975.xxx
	Ξ	\$5,516,000	

TOTAL FIXED ASSETS AND CAPITAL PROJECTS FOR 2013/2014

\$7,854,716





October 1, 2013 thru September 30, 2014



### MEMBERSHIPS and CONFERENCES

### SUMMARY

	Memberships	Conferences
FINANCE & M.I.S.	\$600	\$18,505
PERSONNEL	500	1,000
ADMINISTRATION	1,565	3,600
WASHINGTON TOWNSHIP SERVICE CENTER	200	0
NEW HAVEN SERVICE CENTER	200	0
CLINTON TOWNSHIP SERVICE CENTER	200	0
SHELBY TOWNSHIP SERVICE CENTER	200	0
VEHICLE MAINTENANCE	200	500
SUPERINTENDENT'S OFFICE	200	0
RIGHT OF WAY	450	3,850
TRAFFIC	1,580	7,100
ELECTRICAL	575	5,700
SIGN	75	3,000
ENGINEERING	1,230	10,150
STOCKROOM	900	3,100
PERMITS	745	1,300
AGENCY	54,800	0
GRAND TOTAL	\$64,220	\$57,805





October 1, 2013 thru September 30, 2014



	Employee	Membership	Conference	Location
(02) FINANCE & M.I.S.				
Government Finance Officers Association	M. Mykytiak	\$400	\$0	
Michigan Government Finance Officers Association	M. Mykytiak/M. Schenden	200	1,000	
County Road Association of Michigan Conferences	M. Mykytiak	0	500	TBD
Southern Michigan Road Comm Finance Association	M. Mykytiak	0	80	Various
Precision Users Self Help Meetings	Precision Users	0	100	Various
Technical Training	MIS Staff	0	5,000	Metro Detroit
Disaster Recovery Test - Travel Expense	MIS Staff	0	1,200	Woodale, IL
CAD/GIS Training/Consultation	CAD/GIS Users	0	5,000	Metro Detroit
Desktop Training Package	MCDR PC End-Users	0	5,625	Metro Detroit
		\$600	\$18,505	
(03) PERSONNEL Society for HR Management Miscellaneous	R. VanHuyse HR Employees	\$500 0 \$500	\$0 1,000 \$1,000	
(04) ADMINISTRATION				
APA - American Planning Association	J. Crumm	\$300	\$0	
APA - Michigan Chapter	J. Crumm	90	400	TBD
American Institute of Certified Planners	J. Crumm	175	0	
Continuing Education	CHE Employees	0	200	
Miscellaneous Dues and Conferences	MCDR Employees	1,000	3,000	
		\$1,565	\$3,600	





October 1, 2013 thru September 30, 2014



	Employee	<u>Membership</u>	Conference	Location
(11) WASHINGTON TOWNSHIP SERVICE CENT. APWA - Membership	ER T. Scislowicz	\$200 \$200	\$0 \$0	
(12) NEW HAVEN SERVICE CENTER APWA - Membership	K. Paige	\$200 \$200	\$0 \$0	
(13) CLINTON TOWNSHIP SERVICE CENTER APWA - Membership	J. Rogers	\$200 \$200	\$0 \$0	
(14) SHELBY TOWNSHIP SERVICE CENTER APWA - Membership	D. Wancour	\$200 \$200	\$0 \$0	
(15) VEHICLE MAINTENANCE APWA - Membership APWA - Fleet Maintenance Seminar	G. Zukowski G. Zukowski	\$200 0 \$200	\$0 500 \$500	TBD
(16) SUPERINTENDENT'S OFFICE APWA - Membership	L. Ciavatta	\$200 \$200	\$0 \$0	





October 1, 2013 thru September 30, 2014



	Employee	Membership	Conference	Location
(18) RIGHT OF WAY				
Broker Continuing Education	G. Bowman	\$0	\$70	Grand Blanc
IRWA - Membership	G. Bowman	250	0	
MSPS - Membership	G. Bowman	200	0	
IRWA - General Meetings	G. Bowman	0	480	Various
IRWA - Fall Seminar	G. Bowman	0	1,500	TBD
IRWA - Miscellaneous Classes	G. Bowman	0	900	
Miscellaneous Classes	G. Bowman	0	900	
		\$450	\$3,850	
(21) TRAFFIC				
American Society of Civil Engineers	A. Merchant	\$275	\$0	
ITE - Institute of Transportation Engineers	Merchant/Webb/Kudela	950	1,400	Various
Traffic Safety Summit	Traffic Employees	0	400	Lansing
Intelligent Transportation Society of Michigan	Traffic Employees	0	1,150	Various
Michigan Electrical License Renewal	Webb/Williamson	100	400	
Traffic Webinars	Traffic Employees	0	400	
RoadSoft Training	Traffic Employees	0	200	Various
State Engineering License Renewal	Merchant/Kudela	180	0	
IMSA - International Municipal Signal Association	Traffic Employees	75	3,150	Cadillac
		\$1,580	\$7,100	
(22) ELECTRICAL				
IMSA - International Municipal Signal Association	G. Ramsey	\$75	\$0	
IMSA - Fall Conference	Electrical Employees	0	3,000	Cadillac
Michigan Traffic & Safety Summit	Electrical Employees	0	300	East Lansing
State of Michigan NEC Code Update Classes	Electrical Employees	0	2,400	
Michigan Electrical License Renewal	Electrical Employees	500	0	
		\$575	\$5,700	





October 1, 2013 thru September 30, 2014



	Employee	Membership	Conference	Location
(23) SIGN DEPARTMENT				
IMSA - International Municipal Signal Association	R. Sabaugh	\$75	\$0	
IMSA - Fall Conference	Sign Employees	0	2,000	Cadillac
Minaki Printer Training Courses	Sign Artisans	0	1,000	
		\$75	\$3,000	
(24) ENGINEERING				
Field Manager Users Group	C. Head	\$0	\$300	
CRAM Conferences	W. Schell	0	1,000	
Ferris State Survey Continuing Education	Chechack/Pisarcik	0	400	Detroit
Michigan Concrete Association - Level I	Constantine/Schrade Devos	0	1,950	Detroit
Michigan Concrete Association - Level II	G. Rogers	0.	750	Lansing
Aggregate - Level II	Rogers/Rechtzigel Prevost	0	2,250	Ferris State
Michigan Bridge Conference	S. Wanagat	0	200	
Michigan Society of Professional Surveyors	M. Chechack/K. Matz	600	650	TBD
FHWA - NHI 130053	W. Schell/S. Wanagat	0	1,600	
Professional Engineer License Renewal	W. Schell/S. Wanagat	160	0	
Engineering Society of Detroit	A. Pawloski	100	0	
American Society of Civil Engineers	J. Armbruster	260	0	
County Engineer Workshop	W. Schell	0	400	
Michigan Society of Professional Engineers	S. Wanagat	110	0	
Continuing Education	Engineers/Design	0	650	
		\$1,230	\$10,150	
(31) PURCHASING/STOCKROOM				
Michigan Public Purchasing Officers Association	J. Strizic/S. Giedrocz	\$350	\$1,100	Various
National Institute of Governmental Purchasing Training	Purchasing Staff	0	600	200700
CAFS (On-line NAFA Certification Class)	T. Goike	0	1,000	
NAFA Dues	T. Goike	475	0	
MPPOA Dues	T. Goike	75	0	
MMPOA	Purchasing Staff	0	400	Various
		\$900	\$3,100	





October 1, 2013 thru September 30, 2014



	Employee	Membership	Conference	Location
(32) PERMITS				
Engineering Society of Detroit	G. Melistas	\$125	\$0	
National Society of Professional Engineers	G. Melistas	300	0	
American Society of Civil Engineers	G. Melistas	320	0	
Michigan Density Control Certification	J. Danna	0	1,300	
		\$745	\$1,300	
AGENCY				
Weighmaster		\$20,000	\$0	
Miss Dig Fee		4,600	0	
CRAM		26,000	0	
National Institute of Governmental Purchasing		400	0	
OPIS		400	0	
MI Deal		600	0	
Intelligent Transportation Society of America		2,500	0	
Intelligent Transportation Society of Michigan		300	0	
		\$54,800	\$0	
TOTALS		\$64,220	\$57,805	





October 1, 2013 thru September 30, 2014



Service or Item Requested	Amount Requested	Total
(02) FINANCE & M.I.S.		
Audit Fee	\$60,000	
Actuarial Fee - OPEB	20,000	
Checks, Forms, Folders, Envelopes, Binders, Labels etc.	5,000	
		\$85,000
(03) PERSONNEL		
Mandated Labor Posters	\$250	
CDL Reimbursement	800	
Training	3,000	
Surveillance	2,000	
Arbitration Fees	20,000	
Independent Medical Exams	10,000	
Legal Fees (Negotiations)	125,000	
C. E. and Associates - Random Drug Testing	15,000	
		\$176,050





October 1, 2013 thru September 30, 2014



Service or Item Requested	Amount Requested	Total
(04) ADMINISTRATION		
Subscriptions (various)	\$1,300	
Administration Building Cleaning	6,000	
Lobbyist	23,000	
Accurate Alarm (Nightwatch)	20,000	
Radio User Fees - 800Mzh	15,000	
Auto Sentry Alarm	3,400	
New Administration Building Maintenance	20,000	
DPW Projects	65,000	
Moving Road Claims	50,000	
MDEQ Underground Storage Tanks (UST) Registrations	1,500	
Legal Matters/Settlements/Deductibles	50,000	
Postage	20,000	
FHWA Noise Analysis Software License	350	
		\$275,550





October 1, 2013 thru September 30, 2014



Service or Item Requested	Amount Requested	Total
(15) VEHICLE MAINTENANCE		
All Data Online Repair Manuals	\$1,500	
Noregon System Software Annual Fee - All Service Centers	2,000	
International Truck Software Annual Fee	400	
Update Software for Genysis Computer	1,500	
Sandblast and Paint Trucks and Equipment	25,000	
Contract out Major Repairs on Equipment	100,000	
Undercoating New Equipment	7,500	
Motorola Radio Maintenance	33,000	
Office Chairs	600	
		\$171,50





October 1, 2013 thru September 30, 2014



Service or Item Requested	Amount Requested	Total
(16) SUPERINTENDENTS OFFICE		
Emergency Road Repairs	\$80,000	
DEQ Compliance Fees at MCDOR Facilities	44,000	
MIOSHA Inspection & Certification at MCDOR Facilities	23,000	
Deicing Chemicals for Winter Maintenance	14,000	
Landfill Fees	55,000	
Software Maintenance for GPS Systems on Trucks	40,000	
Safety and Training	9,100	
Snow Contracts with Municipalities & Contractors	100,000	
Tree Removal Contract	115,000	
Emergency Repairs at Service Centers	68,000	
		\$548,100
(18) RIGHT OF WAY		3 - 1
Land Access Subscription	\$1,500	
Contract Labor	150,000	
Condemnation Awards	500,000	
		\$651,500





October 1, 2013 thru September 30, 2014



Service or Item Requested	Amount Requested	Total
(21) TRAFFIC		
Communication Pole Equipment Maintenance	\$48,000	
Traffic Signal Local Controller Software Maintenance	60,000	
Field Network Architecture Development and Design	150,000	
LED Retrofit Program	25,000	
Traffic Count and Data Collection Program	55,000	
Longitudinal Pavement Marking	475,000	
Special Ledged Pavement Markings	175,000	
Mast Arm and Standard Weld Inspection	6,000	
		\$994,000
(22) ELECTRICAL		
Replacement & Upgrades to Pump Stations	\$50,000	
Multi Switch Tester	3,320	
Emergency Repairs to Stormwater Pumps	20,000	
		\$73,320





October 1, 2013 thru September 30, 2014



Service or Item Requested	Amount Requested	Total
(24) ENGINEERING		
Subscriptions & Publications	\$500	
Cell Phone GPS	1,600	
Miscellaneous Lab/Testing Equipment Service/Calibration	5,000	
GPS Firmware Maintenance	1,800	
ASTI Wetland Monitoring	5,000	
NRC Nuclear License for gauges	5,000	
Nuclear Badge Service Contract	3,000	
Environmental Contracts	15,000	
Miscellaneous Testing Services	20,000	
Construction Stakes	4,000	
Bridge Design Contracts	100,000	
Benchmark Monuments	3,000	
KIP Maintenance Contract	2,200	
		\$166,1





October 1, 2013 thru September 30, 2014



Service or Item Requested	Amount Requested	Total
(31) PURCHASING/STOCKROOM		
Contract Labor	\$10,000	
Emergency Fund - Non-Capital Equipment & Purchases	10,000	
		\$20,000
(32) PERMITS		
Laminator Machine Maintenance Contract	\$560	
Printing - Miscellaneous forms, permits, daily cards etc.	2,600	
Contract Labor	18,500	
		\$21,660

	GRAND TOTAL	\$3,182,780
--	-------------	-------------





October 1, 2013 thru September 30, 2014



### **ROAD MAINTENANCE COSTS**

#### TOTAL FIELD BUDGET for:

	Primary Road	Local Road	State Trunkline	Totals
MAINTENANCE	\$4,576,000	\$5,672,000	\$2,469,000	\$12,717,000
TRAFFIC	1,639,500	405,200	405,000	2,449,700
SUPERVISION	550,000	275,000	200,000	1,025,000
TOTAL COUNTY	\$6,765,500	\$6,352,200	\$3,074,000	\$16,191,700
Total Fringe Benefits	2,800,000	2,280,000	1,261,000	6,341,000
SUBTOTAL	\$9,565,500	\$8,632,200	\$4,335,000	\$22,532,700
Total Overhead	1,721,790	1,553,796	1,148,775	4,424,361
GRAND TOTAL	\$11,287,290	\$10,185,996	\$5,483,775	\$26,957,061





October 1, 2013 thru September 30, 2014



	Activity Code & Description	Primary Road	Local Road	State Trunkline	Totals
M100	Blow-up Repair	\$0	\$0	\$0	\$0
M101	Joint & Crack Filling	85,000	95,000	50,000	230,000
M102	Replace Concrete Pavement	150,000	385,000	350,000	885,000
M103	Patrol Patching	685,000	255,000	0	940,000
M104	Hot Patching	70,000	90,000	20,000	180,000
M105	Sawing Pavement	8,000	20,000	15,000	43,000
M107	Grade Gravel Surface	65,000	865,000	0	930,000
M108	Patch Gravel Surface	70,000	1,100,000	0	1,170,000
M109	Surface Maintenance	50,000	130,000	65,000	245,000
M110	State Trunkline/Freeway Patching	0	0	320,000	320,000
109	SURFACE MAINTENANCE	\$1,183,000	\$2,940,000	\$820,000	\$4,943,000
M120	Dust Layer Surface	30,000	300,000	0	330,000
	CHLORIDE APPLICATION	\$30,000	\$300,000	\$0	\$330,000
M130	Blading Shoulders	180,000	30,000	7,000	217,000
M131	Berm Removal	7,000	15,000	0	22,000
M132	Patch Gravel Shoulder	60,000	15,000	5,000	80,000
119	SHOULDER MAINTENANCE	\$247,000	\$60,000	\$12,000	\$319,000
M140	Tree Removal	50,000	100,000	8,000	158,000
M141	Tree/Brush Trimming	110,000	125,000	32,000	267,000
	Stump Removal	10,000	35,000	2,000	47,000
M143	Log Removal	0	1,500	0	1,500
M144	Tree Removal Contracts	53,000	62,000	0	115,000
121	TREES & SHRUBS	\$223,000	\$323,500	\$42,000	\$588,500
M150	Clean Catch Basins	15,000	23,000	15,000	53,000
M151	Repair Catch Basins	60,000	127,000	25,000	212,000
M152	Build Catch Basins	4,500	3,500	10,000	18,000
M153	Ditch Cleanout	120,000	455,000	5,000	580,000
M154	Powerflushing Culverts	25,000	70,000	4,000	99,000
M155	Culvert/Underdrain Maintenance	60,000	165,000	10,000	235,000
M156	Erosion Control	40,000	55,000	0	95,000
122	DRAINAGE STRUCTURES	\$324,500	\$898,500	\$69,000	\$1,292,000





October 1, 2013 thru September 30, 2014



	Activity Code & Description	Primary Road	Local Road	State Trunkline	Totals
M160	Full Width Litter Pickup	0	0	100,000	100,000
	Patrol Litter Pickup	38,000	25,000	5,000	68,000
	Litter Hauling Contract	5,500	5,500	12,000	23,000
124	ROADSIDE CLEANUP	\$43,500	\$30,500	\$117,000	\$191,000
M170	Swath Mowing	185,000	155,000	35,000	375,000
M171	Mowing Contracts	85,000	0	0	85,000
M172	Weedspray Contracts		0	0	0
126	GRASS AND WEED CONTROL	\$270,000	\$155,000	\$35,000	\$460,000
M180	Approach Sweeping	15,000	2,500	1,000	18,500
M181	Curb Sweeping	173,000	40,000	12,000	225,000
M182	Freeway Sweeping	0	0	250,000	250,000
M183	Sweeping Contracts	20,000	0	0	20,000
M184	Sweeping Disposal	25,000	6,000	50,000	81,000
132	SWEEPING AND FLUSHING	\$233,000	\$48,500	\$313,000	\$594,500
M190	R.O.W. Fence Repair	2,000	2,000	50,000	54,000
137	R.O.W. FENCE REPAIR	\$2,000	\$2,000	\$50,000	\$54,000
M200	Other Routine Maintenance	10,000	10,000	10,000	30,000
139	OTHER ROUTINE MAINTENANCE	\$10,000	\$10,000	\$10,000	\$30,000
M210	Maintain Snow Route RT	750,000	60,000	388,000	1,198,000
M211	Maintain Snow Route OT	1,100,000	105,000	438,000	1,643,000
M212	Scrape/Salt Non-Route Road RT	10,000	575,000	0	585,000
M213	Scrape/Salt Non-Route Road OT	2,000	125,000	0	127,000
	Erect/Remove Snow Fence	50,000	10,000	4,000	64,000
M215	Winter Maintenance Contract	40,000	0	0	40,000
	Anti-Ice System	0	0	10,000	10,000
	Night Patrol	20,000	1,000	50,000	71,000
M230	Other Winter Maintenance	15,000	8,000	100,000	123,000
141	SNOW AND ICE REMOVAL	\$1,987,000	\$884,000	\$990,000	\$3,861,000





October 1, 2013 thru September 30, 2014



	Activity Code & Description	Primary Road	Local Road	State Trunkline	Totals
M240	Bridge Repair	18,000	10,000	0	28,000
151	STRUCTURE MAINTENANCE	\$18,000	\$10,000	\$0	\$28,000
M250	Structure Painting	0	0	0	0
152	STRUCTURE PAINTING	0	0	0	0
M280	Emergency Road Maintenance	5,000	10,000	11,000	26,000
190	EMERGENCY ROAD MAINTENANCE	\$5,000	\$10,000	\$11,000	\$26,000
TOTAL	FIELD BUDGET for MAINTENANCE	\$4,576,000	\$5,672,000	\$2,469,000	\$12,717,000
M500	Replace Steel Beam Guardrail RT	154,000	55,000	65,000	274,000
M501	Replace Steel Beam Guardrail OT	1,000	1,000	2,000	4,000
130	GUARDRAIL AND POST	\$155,000	\$56,000	\$67,000	\$278,000
M542	Pumphouse Energy	3,500	0	0	3,500
153	PUMPHOUSE ENERGY	\$3,500	\$0	\$0	\$3,500
M510	Sign Maintenance RT	370,000	300,000	130,000	800,000
M511	Sign Maintenance OT	25,000	30,000	14,900	69,900
M512		0	0	0	0
	Sign Shop Work OT	0	0	0	0
	Overhead Signs - Electrical	1,000	0	500	1,500
	Overhead Signs - Non Electrical	10,000	0	500	10,500
M516	Other Traffic Maintenance	75,000	0	17,000	92,000
160	TRAFFIC SIGNS	\$481,000	\$330,000	\$162,900	\$973,900
M520	Relamp Electrical Device 3 Man	68,000	0	30,000	98,000
M521	Relamp Electrical Device 2 Man	35,000	0	15,000	50,000
M522	그 가장 없었다. 그 이 집에 가장 생각이 되었다.	40,000	0	21,000	61,000
M523		67,000	0	28,000	95,000
M524	Controller Maintenance	38,000	0	21,000	59,000
M527	Signal Operations Adjustment	15,000	0	11,000	26,000
M528	그 이 그리고 하면 하면 하고 있는데 독일이 가지를 하는데 그 없으면 모든데 하다.	6,500	0	500	7,000
M529	Emergency Signal Remove/Repair RT	18,000	0	12,000	30,000
M530	Emergency Signal Remove/Repair OT	60,000	0	20,000	80,000





October 1, 2013 thru September 30, 2014



	Activity Code & Description	Primary Road	Local Road	State Trunkline	Totals
M531	Install Signals	5,000	0	100	5,100
M532	Signal Shop Work	2,500	0	0	2,500
M533	Signal Modernization	91,000	0	0	91,000
M540	Signal Energy	410,000	0	0	410,000
161	TRAFFIC SIGNALS	\$856,000	\$0	\$158,600	\$1,014,600
M550	Traffic Counter Maintenance	1,000	5,000	0	6,000
239	TRAFFIC COUNTER MAINTENANCE	\$1,000	\$5,000	\$0	\$6,000
M560	Paint Guidelines RT	85,000	5,000	0	90,000
M561	Paint Guidelines OT	1,000	1,000	0	2,000
M562	Pavement Messages RT	50,000	7,000	1,000	58,000
M563	Pavement Messages OT	5,000	1,000	0	6,000
162	PAVEMENT MARKINGS	\$141,000	\$14,000	\$1,000	\$156,000
M570	Delineator Maintenance RT	2,000	200	11,000	13,200
M571	Delineator Maintenance OT	0	0	0	0
164	DELINEATOR MAINTENANCE	\$2,000	\$200	\$11,000	\$13,200
M580	Attenuator Maintenance RT	0	0	3,500	3,500
M581	Attenuator Maintenance OT	0	0	1,000	1,000
165	ATTENUATOR MAINTENANCE	\$0	\$0	\$4,500	\$4,500
TOTAL	FIELD BUDGET for TRAFFIC	\$1,639,500	\$405,200	\$405,000	\$2,449,700





October 1, 2013 thru September 30, 2014



### CONSTRUCTION - PRIMARY ROADS and BRIDGES

	Design	R.O.W	Construction Engineering	Contract	Sign & Signal	Totals & Financing
W. O. I	Hayes Road - 21	Mile to 23 Mile	e Road (NC 60% - H	M 40%) - (Carry-	over)	
Widen to	5 Lanes					
NC			657,000	4,383,000		5,040,000
HM			438,000	2,922,000		3,360,000
Total			1,095,000	7,305,000		8,400,000
					TEDFC	6,720,000
				3	SHELBY TWP	420,000
				M	ACOMB TWP	420,000
					MCDOR	840,000
	Metropolitan Pai 6 Lane Boulevar		M-3 (NC 33% - HM	1 67%) - (Carry-o		0 10,000
Widen to	6 Lane Boulevar		M-3 (NC 33% - HM	4 67%) - (Carry-o		66,000
Widen to	6 Lane Boulevar		M-3 (NC 33% - HM	4 67%) - (Carry-o		66,000 134,000
Widen to NC HM	66,000 134,000		M-3 (NC 33% - HN	1 67%) - (Carry-o		66,000 134,000 200,000
Widen to NC HM Total	66,000 134,000	d		4 67%) - (Carry-o	ver)	66,000 134,000 200,000
Widen to  NC  HM  Total  W. O. M	66,000 134,000 200,000	d rkway - Spillway		1 67%) - (Carry-o	ver)	66,000 134,000 200,000
Widen to  NC HM Total  W. O. M	6 Lane Boulevar 66,000 134,000 200,000	d rkway - Spillway		1,145,000	ver)	66,000 134,000 200,000
Widen to  NC HM Total  W. O. M Capital I	6 Lane Boulevar 66,000 134,000 200,000	d rkway - Spillway	to M-3		ver)	66,000 134,000 200,000





October 1, 2013 thru September 30, 2014



### **CONSTRUCTION - PRIMARY ROADS and BRIDGES**

	Design	R.O.W	Construction Engineering	Contract	Sign & Signal	Totals & Financing
	Metropolitan Pa eck Rehabilitation		nd at Clinton River	Spillway		
Druge D	eck Kelabiliation					
НМ			167,250	1,115,000		1,282,250
					STU	1,025,800
					MCDOR	256,450
W.O. 1	Mound Road - 1	1 Mile to 14 Mi	le Road - (Carry-ove	r)		
	Preventative Main					
НМ			338,725	2,258,150		2,596,875
					STU/NHPP	2,077,500
					MCDOR	519,375
	Mound Road - 2 wel Road	8 Mile to 29 Mil	le Road			
НМ	108,560	10,000	203,550	1,357,000		1,679,110
					STPU	1,085,600
				WASHI	NGTON TWP	296,755
				177.00	MCDOR	296,755
	Mt. Clemens Tr tion Hike Bike Pa					
NC			80,000	534,000		614,000
					TCSP	491,000
					MCDOR	123,000





October 1, 2013 thru September 30, 2014



- (-	Design	R.O.W	Construction Engineering	Contract	Sign & Signal	Totals & Financing
W.O. N Bridge Rep	ew Haven Road	x Deer Creek -	(Carry-over)			
НМ	70,000	10,000	121,000	1,005,000		1,206,000
				LO	CAL BRIDGE MCDOR	954,750 251,250
	A Transfer of the second	1-59 to 21 Mile	Road (NC 60% - H	M 40%)		
Widen to	5 Lanes					
NC	141,000	210,000	324,000	2,160,000		2,835,000
НМ	94,000	140,000	216,000	1,440,000		1,890,000
Total	235,000	350,000	540,000	3,600,000		4,725,000
					TEDFC	1,938,200
					NHPP	1,373,800
				MA	ACOMB TWP	706,500
					MCDOR	706,500
		ile to 26 Mile R	oad (NC 60% - HM	1 40%) - (Carry-ov	er)	
Widen to	5 Lanes					
NC			350,400	2,337,000		2,687,400
НМ			233,600	1,558,000		1,791,600
Total			584,000	3,895,000		4,479,000
					TEDFC	3,583,200
				\$	SHELBY TWP	447,900
					MCDOR	447,900





October 1, 2013 thru September 30, 2014



Design	R.O.W	Construction Engineering	Contract	Sign & Signal	Totals & Financing
W. O. Van Dyke - 26 N	Mile Road to We	est (NC 50% - HM 5	0%) - (Carry-ove	<u>r)</u>	
Widen to 3 Lanes					
NC		29,000	195,500		224,500
НМ		29,000	195,500		224,500
Total		58,000	391,000		449,000
				TEDFC	359,200
			WASHIN	NGTON TWP	44,900
				MCDOR	44,900
W. O. 10 Mile Road - 1	Hayes to Groesb	eck - (Carry-over)			
Rehabilitation	Hayes to Groesb	eck - (Carry-over) 132,750	885,000		1,017,750
Rehabilitation	Hayes to Groesb		885,000	STU	
Rehabilitation	Hayes to Groesb		885,000	STU WARREN	814,200
	Hayes to Groesb		885,000		814,200 101,775
Rehabilitation  HM  W. O. 12 Mile Road - 1		132,750		WARREN	814,200 101,775
Rehabilitation		132,750		WARREN	814,200 101,775 101,775
Rehabilitation  HM  W. O. 12 Mile Road - I  Rehabilitation		132,750  over to ITC - (Carry-c	over)	WARREN	814,200 101,775 101,775
Rehabilitation  HM  W. O. 12 Mile Road - I  Rehabilitation		132,750  over to ITC - (Carry-c	over)	WARREN MCDOR	1,017,750 814,200 101,775 101,775 1,408,750 1,127,000 140,875





October 1, 2013 thru September 30, 2014



	Design	R.O.W	Construction Engineering	Contract	Sign & Signal	Totals & Financing
W.O.	25 Mile Road - M	lound to Van D	<u>yke</u>			
reconst	(WELTO)					
НМ	176,000	20,000	330,000	2,200,000		2,726,000
					STPU	1,760,000
					SHELBY TWP	483,000
					MCDOR	483,000
	34 Mile Road - C ravel Road	ampground to I	Fisher			
НМ	168,000	10,000	315,000	2,100,000		2,593,000
					STPU	1,680,000
					BRUCE TWP	456,500
					MCDOR	456,500
W.O. County	2014 MDOT Fin Wide	al Accountings				
НМ				100,000		100,000
					MCDOR	100,000
W. O.	2014 Survey & D	<u> Jesign</u>				
County	Wide					
НМ	100,000					100,000
					MCDOR	100,000
_					36,000,000	****





October 1, 2013 thru September 30, 2014



	Design	R.O.W	Construction Engineering	Contract	Sign & Signal	Totals & Financing
W.O. 2	2014 Pavement F	reservation - Pr	rimary			
			150,000	1 500 000		1 700 000
НМ	50,000		150,000	1,500,000	MCDOR	1,700,000
County V		Resurfacing	24.000	240.000		401.050
НМ	17,450		34,900	349,000		401,350
				2.5	STL MCDOR	279,000 122,350
W. O. County V	2014 Bridge Inst Wide	pection - Prima	ry			
НМ				60,000		60,000
					MCDOR	60,000





October 1, 2013 thru September 30, 2014



	Design	R.O.W	Construction Engineering	Contract	Sign & Signal	Totals & Financing
W.O.	2014 Guardrail I Wide	nstallation				
НМ	11,000		18,000	225,000		254,000
					MCDOR	254,000
W.O. County	2014 Signal Mod Wide	lernizations				
НМ	13,000				260,000	273,000
					MCDOR	273,000
W.O.	New Signals Wide					
НМ	7,000				130,000	137,000
					MCDOR	137,000
W.O.	LED Retrofit Wide					
НМ	11,000		36,000	225,000		272,000
					MCDOR	272,000





October 1, 2013 thru September 30, 2014



Design	R.O.W Construction Engineering	Contract	Sign & Signal	Totals & Financing
W. O. Soil Borings County Wide				
HM 2,000	3,000	21,000		26,000
			MCDOR	26,000
W. O. Signal Upgrades - (Ca Hoover, Hayes, Harper, Garfield				
НМ	54,600	341,700		396,300
			CMAQ	321,300
			MCDOR	75,000
W. O. Signal Upgrades - (Ca Metropolitan Parkway - Cross-ov to Cross-over East of Harper				
НМ	19,800	123,300		143,100
			CMAQ	113,100
			MCDOR	30,000
W. O. Signal Upgrades - (Ca Mound Road - 9 Mile to 18 Mil				
НМ	38,500	240,000		278,500
			HSIP	190,000
		STERLIN	G HEIGHTS	6,000
			WARREN	8,000
			MCDOR	74,500





October 1, 2013 thru September 30, 2014



W. O. Signal Upgrades - (Carry-over) 21 Mile Road - Van Dyke to Jefferson  HM 38,500 240,000  HSIP MCDOR	
HSIP	
	278,500
	190,000 88,500
W. O. Signal Upgrades - (Carry-over)  9 Mile at Marmon/Marion, 21 Mile at Tilch  22 Mile at Shelby, Hayes at Clinton River	
HM 38,500 240,000	278,500
HSIP —	190,000
STERLING HEIGHTS	3,000
WARREN	12,500
MCDOR	73,000
W. O. Wireless Backhauls - (Carry-over)  Various Locations	
HM 143,194 1,052,897	1,196,091
CMAQ	680,000
MCDOR	516,091
W. O. Signal Optimization - (Carry-over)  13 Mile Road	
HM 46,000	46,000
CMAQ	46,000





October 1, 2013 thru September 30, 2014



Design	R.O.W	Construction Engineering	Contract	Sign & Signal	Totals & Financing
W. O. Signal Optim	ization - (Carry-over)				
9 Mile Road					
НМ.			64,000		64,000
				CMAQ	64,000
W. O. Signal Optim  Jefferson	ization - (Carry-over)				
НМ			16,000		16,000
ПM			10,000		10,000
				CMAQ	16,000
W. O. Signal Optim Utica Road	ization - (Carry-over)				
НМ			17,000		17,000
				CMAQ	17,000
W. O. Signal Optim Dequindre Road	ization - (Carry-over)				
НМ			30,000		30,000
				CMAQ	30,000
W. O. Signal Optim Hoover, Hayes, Harper,					
НМ			316,000		316,000
				CMAQ	316,000





October 1, 2013 thru September 30, 2014



#### **CONSTRUCTION - PRIMARY ROADS and BRIDGES**

Design	R.O.W	Construction Engineering	Contract	Sign & Signal	Totals & Financing
W. O. Signal Optimiza Metropolitan Parkway	tion - (Carry-ove	<u>r)</u>			
НМ			149,000		149,000
				CMAQ	149,000
W. O. Congestion Mits Managed Switches	igation & Air Q	uality			
HM 45,000					45,000
				MCDOR	45,000
W. O. Congestion Mit Traffic Survelliance Came		uality			
HM 45,000					45,000
				MCDOR	45,000
W. O. Congestion Mit Miscellaneous Actuation a		uality			
HM 55,000					55,000
				MCDOR	55,000





October 1, 2013 thru September 30, 2014



#### **CONSTRUCTION - PRIMARY ROADS and BRIDGES**

	Design	R.O.W	Construction Engineering	Contract	Sign & Signal	Totals & Financing
	Congestion Mitig	ration & Air Q	uality			
1361	Actuation					
НМ	25,000					25,000
					MCDOR	25,000
	2013 Safety Proje	ects - (Carry-ove	<u>r)</u>			
3 Full I	Modernizations					
НМ			62,000	775,000		837,000
					HSIP	400,000
					MCDOR	437,000
	2014 Safety Fund	l <u>s</u>				
Metrope	olitan Parkway					
НМ	75,000					75,000
				MCDOR	75,000	
W. O.	2014 Safety Fund	<u>s</u>				
6 Full 1	Modernizations					
НМ	75,000					75,000
					MCDOR	75,000





October 1, 2013 thru September 30, 2014



#### **CONSTRUCTION - PRIMARY ROADS and BRIDGES**

Design	R.O.W	Construction Engineering	Contract	Sign & Signal	Totals & Financing
W.O. 2014 Traffic C	Operations Center enance and Equipr				
НМ		425,000	1,700,000		2,125,000
				CMAQ MCDOR	1,700,000 425,000

TOTALS . . . PRIMARY ROADS and BRIDGES

\$1,489,010 \$400,000 \$5,383,019 \$36,846,047 \$390,000 \$44,508,076





October 1, 2013 thru September 30, 2014



### CONSTRUCTION - LOCAL ROADS and BRIDGES

Design	R-O-W	Constr Engineering	Contract	Sign & Signal	Totals & Financing	
W. O. Bordman Ros	ad x E. Branch C	Coon Creek				
Replace Bridge						
НМ	5,000	84,000	560,000		649,000	В
			LO	CAL BRIDGE	532,000	
				MCDOR	117,000	
W. O. Chapman Ro	ad x Deer Creek					
Replace Bridge						
НМ	5,000	101,250	675,000		781,250	В
			LO	641,250		
				MCDOR	140,000	
W. O. East Archer D	Prive x Canal					
Replace Bridge						
HM 43,000	5,000	79,500	530,000		657,500	В
			LO	CAL BRIDGE	503,500	
				RRISON TWP	77,000	
			- 0	MCDOR	77,000	
W. O. Hagen Road	Deer Creek - (C	Carry-over)				
Replace Bridge						
НМ	5,000	85,500	570,000		660,500	В
			LO	CAL BRIDGE	541,500	
				MCDOR	119,000	





October 1, 2013 thru September 30, 2014



### CONSTRUCTION - LOCAL ROADS and BRIDGES

2	Design	R-O-W	Constr Engineering	Contract	Sign & Signal	Totals & Financing	
W.O.		nship Reimburs	ement of Prior Yea	r Projects			
НМ				660,000		660,000	
					MCDOR	660,000	
W.O.	CONTRACT STATE	x NB Clinton I	River - (Carry-over)				
НМ	70,000	5,000	161,850	1,079,000		1,315,850	E
				LOC	CAL BRIDGE MCDOR	1,025,050	
W.O.		of Romeo Plank	to Foss		мерек	290,800	
НМ	40,000	5,000	150,000	1,000,000		1,195,000	
					MCDOR	1,195,000	
I STATE	33 Mile x Cen eplacement	netery Creek - (C	Carry-over)				
НМ			45,000	450,000		495,000	E
				LOC	CAL BRIDGE	427,500	
					MCDOR	67,500	





October 1, 2013 thru September 30, 2014



### CONSTRUCTION - LOCAL ROADS and BRIDGES

Design	R-O-W	Constr Engineering	Contract	Sign & Signal	Totals & Financing	P.
W. O. 33 Mile x I Bridge Replacement	Highbank Creek - (	(Carry-over)				
НМ		45,000	450,000		495,000	В
_			LC	OCAL BRIDGE MCDOR	427,500 67,500	
W. O. 2014 Paver County Wide	nent Preservation	- Local		y.		
HM 50,000		150,000	1,500,000		1,700,000	
				MCDOR	1,700,000	
W. O. 2014 Subd County Wide	ivision Reconstruc	ction				
HM 112,000		240,000	1,648,000		2,000,000	
				TOWNSHIPS MCDOR	1,000,000	





October 1, 2013 thru September 30, 2014



#### CONSTRUCTION - LOCAL ROADS and BRIDGES

Design	R-O-W	Constr Engineering	Contract	Sign & Signal	Totals & Financing
W. O. 2014 Limes	tone Program - Loca	al			
County Wide					
НМ			1,170,000		1,170,000
				TOWNSHIPS MCDOR	117,000 1,053,000
W. O. 2014 Large County Wide	Culvert Replaceme	nt - Local			
HM 10,000		20,000	200,000		230,000
				MCDOR	230,000
W. O. 2014 - Bridg County Wide	e Inspection - Local				
НМ			15,000		15,000
				MCDOR	15,000