

## Child Care Coalition Meeting



We're so happy you're here!

We will be starting at 9:30am

Please grab a drink and find someone to ask...

What made you decide to come to this meeting?

How has child care impacted you?

What is one thing you suspect may be important for us to keep in mind through this research and planning process?



June 28th, 2023

presented by **Data Driven Decisions L3C** 

## Agenda





## What are we doing here?

This coalition is open to anyone in the community who is committed to addressing the root causes of the child care crisis in Macomb County.

We are here because we know that if child care isn't working well, then no one is working well.

We are here to address the child care crisis in Macomb County.



## Who's in the room today?

#### You tell me!

Think of someone you spoke to earlier and tell us who they are and why they're here.

(If you didn't get a chance to mingle then you can introduce yourself.)



Review

# How will we do our work?



Take Action







Root Cause Anaylsis

# Welcome to the Child Care Dessert

## **Favorite Dessert by State** RhM Sponge Cake Spotted Dick Strawberry Pretzel Dessert Danish Pastry Dessert Hummus

# Welcome to the Child Care Desert\*

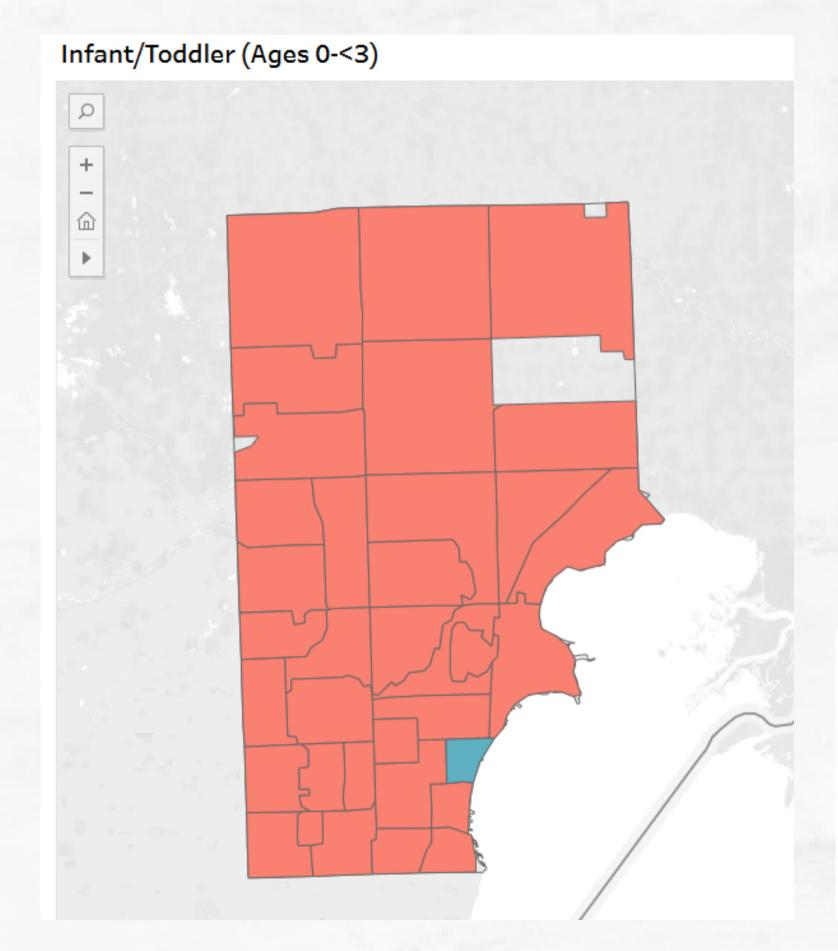
## What makes a child care desert?

3 or more children per existing child care slot

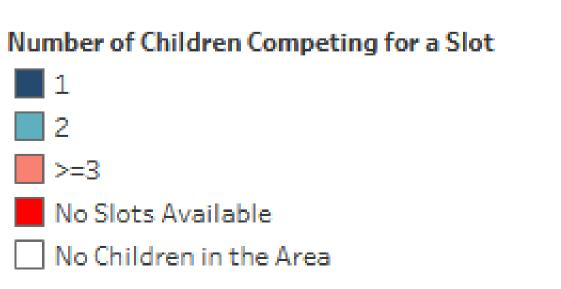




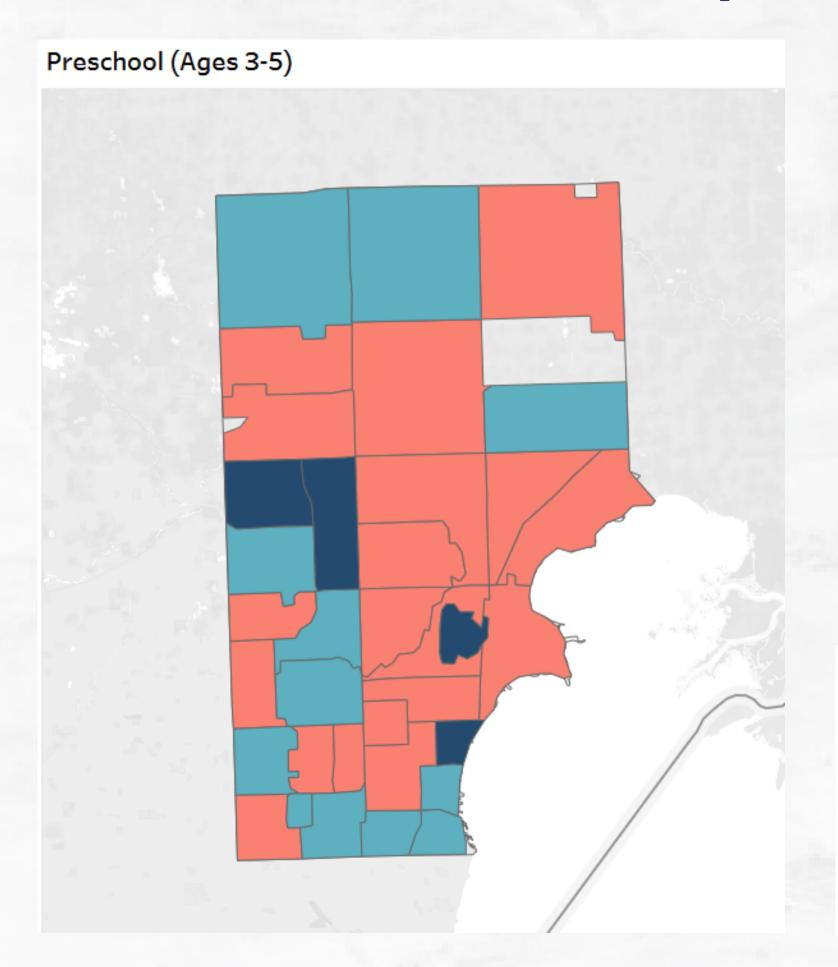
#### Desert Maps of Macomb County



97% of zip codes (34/35) with census data are Infant/Toddler deserts



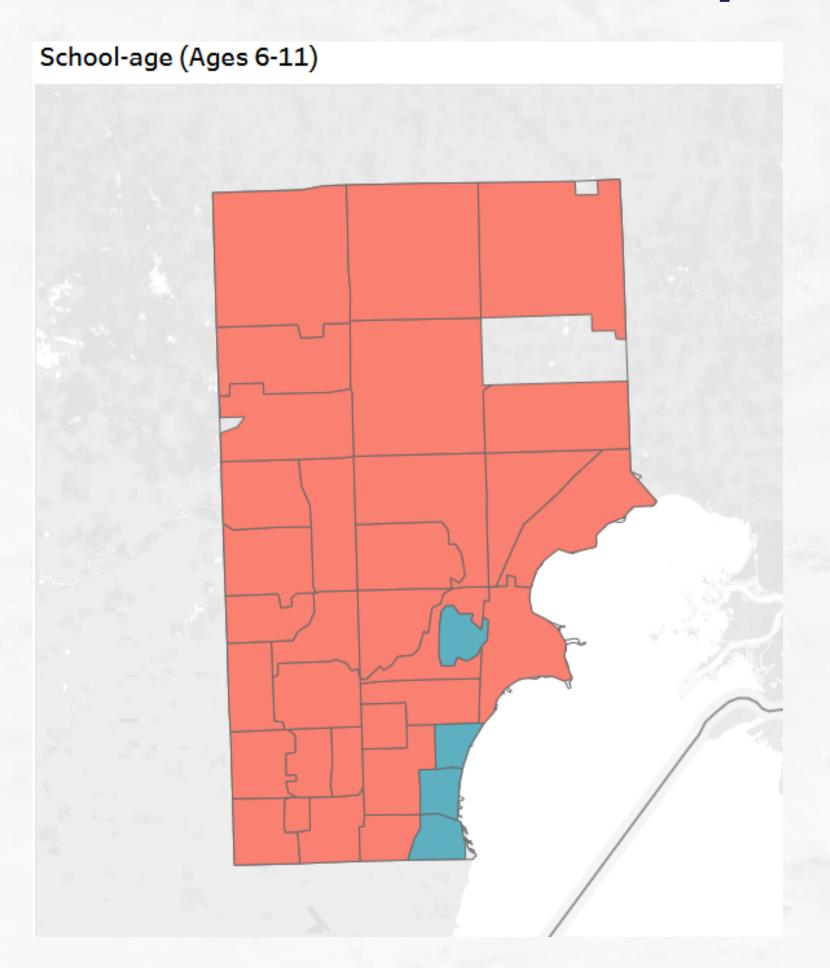
#### Desert Maps of Macomb County



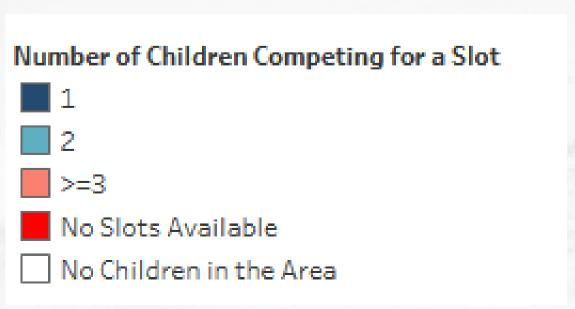
# 54% of zip codes (19/35) with census data are Preschool deserts



#### Desert Maps of Macomb County



# 89% of zip codes (31/35) with census data are School-age deserts



## Combing through the Data

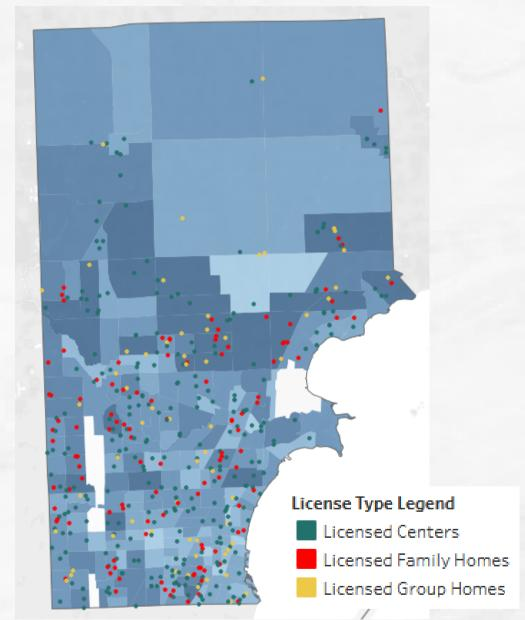


What did you feel when you saw these numbers?

Why do you think there are deserts in these areas?

Who do you think has the power to influence these child care deserts?

## Closing Doors



June 9, 2023

479 Licensed Providers 28,038 Licensed Slots




Closures Since July 2019:

241 Licensed Providers 6,052 Licensed Slots

4-Year Closure Rate:

50.31%



#### **Break Time!**

Please take 15 minutes to use the restroom, refresh your coffee, and move around if that feels good for you.

(If you haven't yet, please sign-in and complete the media release form!)

# Questions? Comments?







Please keep an eye out for an email from us soon!

Jordan

269-330-5067

jordan@data-driven-decisions.org

Ken

517-492-9552

ken@data-driven-decisions.org