MACOMB COMMUNITY ACTION

The Promise of Community Action

Annual Report 2018 - 2019



MACOMB COMMUNITY ACTION ADVISORY BOARD

Mark A. Hackel, Macomb County Executive, Governing Authority

Chair: Denise Amenta
First Vice Chair: Monica Bihar-Natzke
Second Vice Chair: Michael Bruci

Representatives from the Public Sector

Joan Flynn, City of Warren
Elizabeth Vogel, Deputy Supervisor, Clinton Township
Honorable William Hackel III, 42nd District Court - Division II, New Baltimore
Tom Kalkofen, Community Member
Matthew Micinski, Community Member
Mark Hackel, Macomb County Executive, Ex-Officio

Representatives from the Consumer Sector

Denise Amenta, Community Member
Monica Bihar-Natzke, Community Member
Michael Bruci, Consumer
Robert Combs, Macomb Food Program Pantry Network
Carlee Wilson, Head Start Policy Council chair

Representatives from the Private Sector

John H. Bierbusse, Macomb St. Clair Workforce Development Board Sara Gold, United Way for Southeastern Michigan Carmen Bordea, Arab American and Chaldean Council Krista Willette, R.N., M.S.A., Macomb County Health Department Tanya Blatz, Detroit Arsenal



Children and Family Services

Macomb Food Program

of pounds distributed 2,437,008 # of pantry partners 74 Individuals served 178,147 Volunteer Hours MFP 2403 Hours with a value of \$22,569.95

Community Action Centers

Households served: 1,329 Individuals served: 3,707

The Community Action Centers provided assistance to prevent utility shut off through Michigan Energy Assistance Program, Community Services Block Grant, BCAEO Summer Fuel, and locally-raised Walk for Warmth funding. Additionally, the Community Action Centers completed program enrollments for 335 households for the WRAP program to provide assistance with water bills and water conservation education and services.

The Community Action Centers also provided assistance to prevent evictions and homelessness and to assist people obtain housing stability from homelessness through Community Services Block Grant, Emergency Food and Shelter Program, Emergency Solutions Grant, and United Way funding.

The Community Action Centers collaborated with partners Accounting Aid Society and Macomb County Veteran Services to provide free tax preparation assistance to Macomb County residents at the Macomb County Family Resource Center and Max Thompson Family Resource Centers.

Four families purchased their first homes through the Individual Development Account Program.

The Community Action Centers hosted two AmeriCorps members who enhanced our services around homelessness/housing and financial empowerment.

U.S. Department of Housing and Urban Development

Community Development Block Grant - \$1,863,007

HOME - \$1,797,863

Emergency Solutions Grant - \$154,440

These programs are funded through HUD and must benefit low and moderate income individuals. The County's program services 21 local municipalities. These funds support community projects, home rehabilitation and services to the homeless.

Weatherization

U. S. Department of Energy - \$960,643

Low Income Household Energy Assistant Program - \$513,185

This program performs the installation of energy efficient measures designed to conserve energy and reduce utility expenses. A home energy audit is conducted and determines what items will be installed.

Homes Weatherized - 170

Transportation

\$748,301 from various funding sources

This program provides rides to essential medical appointments for eligible residents. The program also provides services for the Agency's Head Start, Meals on Wheels, and Adult Day Center, as well as partnerships with the VA and Michigan Works.

Individuals Served - 29,342

Trips provided (one way) - 8,040

Chore

Area Agency on Aging 1B - \$451,807

CHORE Services provide seasonal assistance with grass cutting and snow removal. The program is available to persons aged 60 and older who are residents of Macomb County and meet eligibility guidelines.

Residents Served - 712

Home Injury Prevention

Area Agency on Aging 1B - \$72,805

This program installs devices to ensure safety and prevent falls and injuries in the home. Measures can include bathroom grab bars, bathtub chairs, handheld showerheads, interior/exterior handrails and temporary ramps.

Residents Served - 291

Devices Installed - 1,057

Home Rehabilitation

This program assists eligible homeowners repair and rehab their homes to achieve decent, safe, and sanitary affordable housing. This is achieved through both a Limited Housing Rehab Program and a Comprehensive Housing Rehab Program.

Total Home Rehabs - 22

Minor Home Repair

This grant funded program is designed to assist residents with minor home repairs to their home that are minor in scope and limited to a specific area of concern, not to exceed \$1,000.

Total Homes Serviced - 120

Children and Family Services

















MACOMB FOOD PROGRAM

The Macomb Food Program (MFP) provides immediate relief to those in need of food through a network of over 50 pantries and hunger relief programs throughout the county. MFP expanded its partnerships with the additions of Lakepointe Church (Utica), Richmond School's Backpack Program (Richmond), Oxford Square Apartments (Clinton Township) and Fraser Woods Senior Living (Fraser).

2017-2018:

244,429

Macomb County residents served

2,887,163 pounds of food distributed

218,802 Pounds of Food Collected

National Association of Letter Carriers Stamp Out Hunger Drive 45,942
Pounds of Food Collected

Scouting for Food Drive







The Macomb Food Program operates as a non-profit 501 (C)(3) organization and relies heavily on community support. All of the proceeds raised through donations and fundraising efforts are used to purchase food to supplement donated goods.

In 2017-2018 the Macomb Food Program received support from the following community partners and events:

\$32,857

Annual Elimination Raffle

\$6,370

End Hunger Challenge
Prize Winnings and
Donations

\$2,500

Let's Move Festival Races

\$1,000

Wal-Mart Grant \$7,500

Mount Clemens Rotary
Spring Zing

\$1,900

M's Table & Bar

\$1,500

Comerica Foundation

\$4,522.70

L'Anse Creuse Penny Drive \$1,500

Gardner White's Charity Tuesday Donations and Gift Cards



VOLUNTEER SUPPORT

The Macomb Food Program depends heavily on volunteers to support its programs and services. Utilizing the estimated national value of each volunteer hour,* time can be converted into a monetary amount that demonstrates the overall financial impact of hours donated. The commitment and hard work that is exhibited by volunteers has a direct effect on the success of the program.

***VOLUNTEER HOURS MACOMB FOOD PROGRAM**

| FISCAL YEAR 2017-2018 | | | | | |
|--|-------------------------|--------------------|---|--|--|
| LOCATION | NUMBER OF VOLUNTEERS | VOLUNTEER HOURS | ESTIMATED COST SAVINGS (\$24.69 per hour) | | |
| Warehouse (Direct Impact) | 497 | 2,738 | \$616,984.58 | | |
| County Pantry Partners (Indirect Impact) | 7,689 | 80,272 | \$1,981,915.68 | | |

^{*}Independent Sector: Value of Volunteer time: https://independentsector.org/value-of-volunteer-time-2018/

COMMUNITY ACTION CENTERS

The Community Action Centers are hubs throughout Macomb County that allow the agency to be more accessible to the communities we serve. Customers can seek rent and utility assistance through the Action Centers, as well as information and/or referrals to additional community resources offered throughout the County.





Left: Macomb County Family Resource Center - Central Action Center Right: Max Thompson Family Resource Center - South Action Center

61% 34% African Caucasian **Hispanic Total Participants** American <0.1% **71% Native** Asian/Pacific **Female** Male Multi-Race **American Islander**

Residents in 25 of the 27 Macomb County communities received assistance from one or more Action Centers.

12% Clinton **Township**

Eastpointe

25%

Warren

11%

12%

Roseville

ACTION IMPACT

HEAD START 0-5 PROGRAM

Head Start programs promote school readiness of children ages birth to five from low-income families by supporting their development in a comprehensive way. School readiness is foundational across early childhood systems and programs.

Head Start views school readiness as children possessing the skills, knowledge, and attitudes necessary for success in school and for later learning and life. Physical, cognitive, social, and emotional development are all essential ingredients of school readiness. All classrooms/homes use a developmentally appropriate early childhood curriculum called Creative Curriculum that measures child outcomes using Teaching Strategies GOLD, an authentic, ongoing observational system for assessing children from birth through kindergarten.

Head Start provides services to three and four-year-old children through classrooms located in public school buildings, churches, and family resource centers. Early Head Start provides services for infants and toddlers under the age of 3, and pregnant women, through local child care partnerships in homes and centers.

Included in this approach is:

- Parent engagement and family goal setting
- Parent curriculum Smart Connections
- Oral health and physical wellness for Head Start 0-5 participants
- Mental health and disability Services
- Nutrition education
- Research-based curriculum Creative Curriculum
- Early literacy
- Individualized child education
- Services for dual-language learners
- Safety Education
- Services for pregnant women

| Students in the Head Start 0-5 program resided in 24 of the 27 Macomb County communities. | 21% Warren | 13% Clinton Township |
|--|----------------------|----------------------------|
| | 14% Sterling Heights | 11% Roseville |

2017-2018 Data

| 1177 Enrolled Students | | |
|---------------------------|----------------------|--|
| 49% Female | 51% Male | |
| 47% Caucasian | 35% African American | |
| 2% Asian/Pacific Islander | 2% Multi-Race | |
| 2% Hispanic | <1% Native American | |



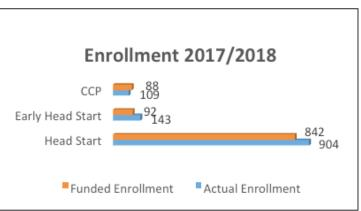
PARENT INVOLVEMENT

- Parent's Policy Council
- Parent Committee Meetings (Smart Connections)
- Parent trainings
- Literacy days
- Socializations (Home Based Programing)
- Outside parenting/professional conferences
- Health Services Advisory Committee meetings (HSAC)
- Home visits & conferences
- Monthly LINKS home activities
- Volunteer opportunities in classrooms
- Strategic Plan/Self-Assessment process



SCHOOL READINESS

The goal of the program is that 100% of enrolled children will show areas of growth in school readiness domains such as social-emotional, physical, language, cognitive, literacy and mathematics. At the end of the 2017/2018 program year 92.4% of enrolled preschool children and 87.7% of infants and toddlers met or exceeded the widely-held state expectations for kindergarten readiness.



HEALTH

By the end of the 2017-2018 Program Year.

994
Received
Medical
Exams

985
Received
Dental
Exams



Services received by children in Macomb Community Action's Head Start 0-5 program are approved by the U.S. Department of Health and Human Services. They conduct a monitoring review which focuses on delivery of services as well as the systems that support these services, accountability, and fiscal integrity. There have been no reviews since April 2016. **Macomb Community Action Head Start 0-5 had no financial audit findings.**



FY 2018 REVENUE

| Source of Funding | Amount |
|-----------------------------|------------|
| Head Start | 5,968,516 |
| Early Head Start | 1,168,146 |
| Early Head Start - CCP * | 1,953,342 |
| GSRP | 435,000 |
| Trauma Smart | 38,033 |
| CACFP | 440,175 |
| TOTAL FUNDING AWARD | 10,003,212 |
| FY2017 Non-Federal Match | 1,987,292 |



FY 2019 PROPOSED BUDGET

| Source of Funding | Amount |
|-----------------------------|------------|
| Head Start | 6,429,190 |
| Early Head Start | 1,179,551 |
| Early Head Start - CCP ** | 1,730,375 |
| GSRP | 435,000 |
| CACFP | 465,000 |
| TOTAL PROPOSED FUNDING | 10,239,116 |
| FY2017 Non-Federal Match | 2,190,710 |



FY 2018 BUDGETED EXPENDITURES



| Category | % Head Start Funding | % Early Head Start Funding | % Early Head Start CCP Funding |
|----------------|----------------------|-------------------------------|-----------------------------------|
| Personnel | 82% | 23% | 24% |
| Contractual | 1% | 66% | 49% |
| Travel | 1% | 1% | 2% |
| Space | 2% | 0% | 0% |
| Supplies | 2% | 1% | 5% |
| Equipment | 2% | 0% | 5% |
| Transportation | 5% | 0% | 0% |
| Other | 6% | 9% | 14% |



Community Services



















HOME REHABILITATION

The Comprehensive Housing Rehabilitation Program exists to help eligible homeowners repair their homes to achieve decent, safe and sanitary affordable housing as defined by Macomb County Housing Rehabilitation Standards. The program limit for repairs is \$40,000.

2017-2018 Data

Residents in 10 of the 27 Macomb County communities received assistance.

27% Eastpointe

13% Chesterfield Township 13% Mount Clemens





15
Total Participants

68% Female

32% Male

73%
Caucasian

20%

African American

7%
Hispanic

O%
Asian/Pacific
Islander

0%
Native
American

0% Multi-Racial



WEATHERIZATION

The Weatherization Assistance Program performs the installation of energy efficient items to conserve energy in Macomb County homes. Weatherization improvements reduce energy use and can save an average of 30 percent on heat and utility bills. A home energy audit determines which items will be installed.

Energy Saving Services may include:

- Wall insulation
- Attic insulation and ventilation
- Floor/foundation insulation
- Air leakage reduction
- Furnace repair or replacement
- Other energy saving measures

2017-2018 Data

Residents in 17 of the 27 Macomb County communities received service.

41%Warren

11%
Eastpointe

10%
Roseville





133
Total Homes
that received service

63% Female

37%
Male

68% Caucasian

16%
African
American

15%
Asian/Pacific
Islander

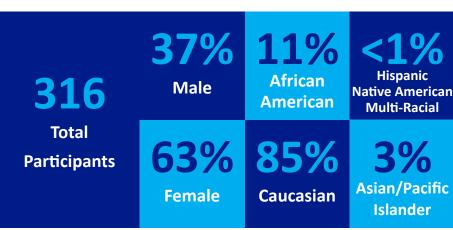
<1%
Native American

Multi-Racial

ACTION IMPACT

HOME INJURY PREVENTION PROGRAM (HIPP)

The Home Injury Prevention Program installs devices to ensure safety and prevent falls and injuries in the home. Installation of various safety devices are the key to this unique program and includes bathtub grab bars, bathtub chairs, handheld showerheads, raised toilet seats/rails and interior/exterior handrails.



2017-2018 Data

Residents in 21 of the 27 Macomb County communities received services.

14% Shelby Twp. Sterling Hgts.

18% 10% Roseville





ACCESSIBILITY PROGRAM

The Macomb Community Action Accessibility Program is a one-time, grant-funded program designed to make site-built residential homes in Macomb County more accessible to residents in need. Accessibility modifications are limited in scope to those items that will create easier access within the home for elderly and disabled occupants. Accessibility modification costs cannot exceed \$5,000.00 from all funding sources.

Types of modifications may include items such as; ramps, grab bars, handrails, trip hazard removal, minor bathroom modifications, etc.

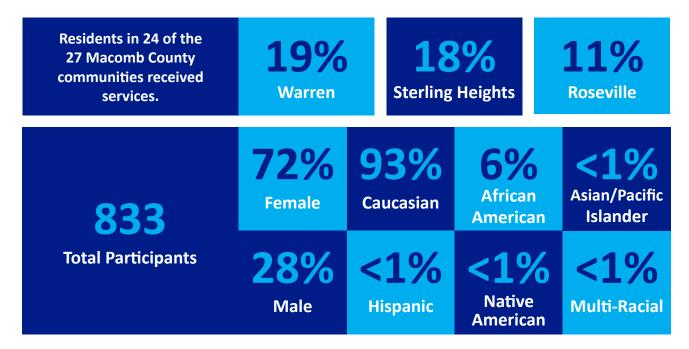




CHORE SERVICES

Chore services provide seasonal assistance with grass cutting and snow removal. The program is available to persons age 60 and older who are residents of Macomb County that meet eligibility guidelines.

2017-2018 Data

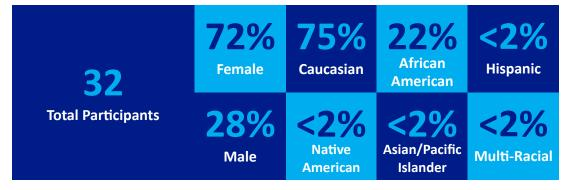


MINOR HOME REPAIR

The Macomb Community Action Minor Home Repair Program allows one (1) repair call/visit per year per eligible household. The visit may address multiple repairs but total cost may not exceed \$500. Repair items are limited in scope to the repair or replacement of a damaged or malfunctioning component part of a building feature or system.

The Minor Home Repair Program currently serves eligible residents in 13 of the 27 Macomb County communities.

39%
Shelby
Mount
Clemens
Township



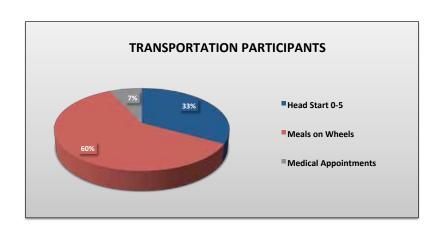


TRANSPORTATION

Macomb Community Action's Transportation program provides rides to essential medical appointments and other specific locations for eligible residents. We also provide services in coordination with our programs such as Head Start, Meals on Wheels and the Adult Day Center.



(Essential Medical Appointments only)



Residents in 13 of the 27 **Macomb County** communities received services.

29% Clinton **Township**

19% Mount Clemens

10% Warren and **New Baltimore**

52 Total Participants

83% **Female**

17% Male

75% Caucasian

23% African American

2% Asian/Pacific Islander

Native

<1%

American <1%

Hispanic **Multi-Racial**







Office of Senior Services

















Macomb Community Action - Office of Senior Services offers a multitude of programs and services that support the ever-growing senior population of Macomb County. Senior Services staff members work diligently to ensure seniors are safe, well-nourished and empowered to remain active and independent.

9,202 **Total**

Macomb County Seniors received services from the Macomb Community Action Office of Seniors Services.

In June 2018, the Office of Senior Services hosted its 29th Annual Senior Fun Festival, held at Jimmy John's Field.


Over 1,000 seniors and caregivers from **Macomb County and** other regional areas attended the event.

Senior Fun Fest featured a variety of resources focused on seniors and caregivers including; health screenings, wellness activities, products and services, and prizes.

The event was sponsored by a host of community partners that believe in the mission and vision of **Macomb Community** Action.









MEALS ON WHEELS

Meals on Wheels is designed to reach older adults who are homebound and unable to prepare meals for themselves. Our volunteers deliver a locally prepared, hot nutritious meal, directly to the seniors' door. This service also acts as an opportunity to provide human contact and reducing instances of isolation, depression, and anxiety.

Annually, Macomb County participates in the national March for Meals campaign. Every March, Meals on Wheels programs across the country come together to celebrate this proven collaboration of local community organizations, businesses, all levels of government and compassionate individuals.

\$13,811

Was collected on behalf of Meals on Wheels through donations and the March for Meals t-shirt fundraiser and campaign.

2017 -2018 Data

Residents in 24 of the 27 Macomb County communities received services.

660 20% Warren 465 14% Clinton Township 333 10% Sterling Heights



3,355
Total Participants

74%

Female

36% Male

85%
Caucasian

13%
African
American

1%
Hispanic

<2%
Asian/Pacific
Islander

<2%
Native
American

<2% Multi-Racial

ACTION IMPACT



DINING SENIOR STYLE

Dining Senior Style is an opportunity for older adults who are able to visit one of our 20 dining sites. Seniors can also participate in a number of social activities including educational sessions, card, and bingo games, seasonal parties, crafts and more. All meals are prepared on site with care and overall consideration for the nutrition of our seniors.

2017 - 2018 Data

Residents in 25 of the 27 Macomb County communities received services.

467 14% Sterling Heights 380 11% Shelby Township 380 11% St. Clair Shores 314 8% Clinton Township

3,443
Total Participants

71% Female

29% Male

89% Caucasian

8%
African
American

1% Hispanic <1%
Asian/Pacific

Islander

<1%
Native
American

<1%

Multi-Racial

VOLUNTEER SUPPORT

The Office of Senior Services depends heavily on volunteers to support its nutrition services. Utilizing the estimated

national value of each volunteer hour,* time can be converted into an amount that demonstrates the overall financial impact of hours donated. The consistent commitment that is exhibited by our volunteers has a direct effect on the success of the program.



***VOLUNTEER HOURS**

*Volunteer is defined as a Meals on Wheels Driver and/or Dining Senior Style Site Assistant

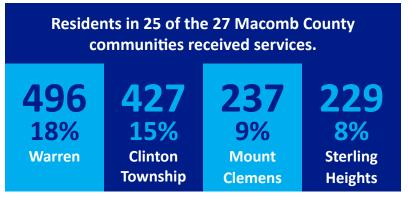
time: https://independentsector.org/value-of-volunteer-time-2018/

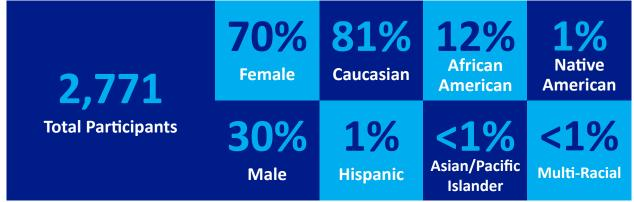
RESOURCE ADVOCACY

Trained specialists provide consultation for seniors to assess needs and recommend services to assist with important decisions in maintaining the stability and independence of seniors. Assistance includes basic community referrals, tax credits, Medicare Part D enrollment, Medicaid application process, and community

resources.

2017 - 2018 Data





^{*}Independent Sector: Value of Volunteer

ADULT DAY CARING CENTER

Through a unique partnership with Martha T. Berry Medical Care Facility, Macomb Community Action provides a health and social service model of care for individuals with physical and cognitive disabilities. Caregivers are comforted as they leave their loved ones in a home-setting while receiving opportunities for socialization, supervision and medical care. This cost-effective alternative rivals other forms of health care, such as home health and/or home nursing care and offers the following:



- Home environment
- 1:4 Staff to Participant Ratio
- Flexible Attendance options
- Cognitive and sensory stimulation activities
- Daily exercise
- Participant community outings
- Nutritious meals and snacks
- Incontinence care
- Personal care such as bathing available

On September 13, 2018, an official ribbon cutting ceremony took place to commemorate the new look and name of Macomb County's Adult Day Center, now called the *GoldenBerry Adult Day Caring Center*. To help improve the home-style environment that the center promotes, a renovation project took place between July and November 2017. These renovations provided changes such as shower area improvements, new bedroom furnishings, new appliances and much more.

Funding for the renovations was made possible by the Area Agency on Aging 1-B and the Macomb County government.

2017 - 2018 Data



57Total Participants

58%
Female

42%Male

72%

Caucasian

2% Native American **25**%

African American

<1%

Hispanic

2%
Asian/Pacific

Islander

<1%

Multi-Racial

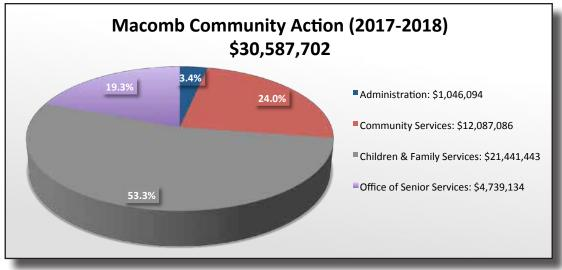


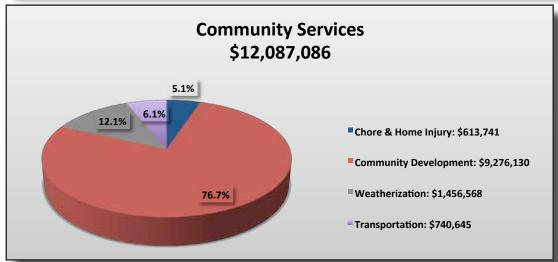


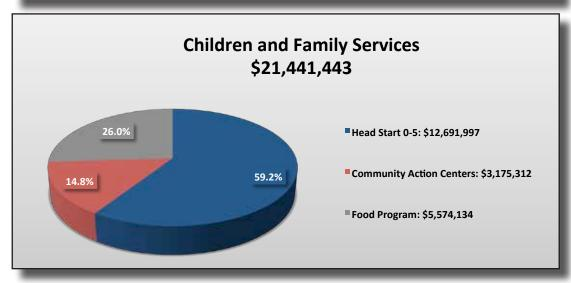




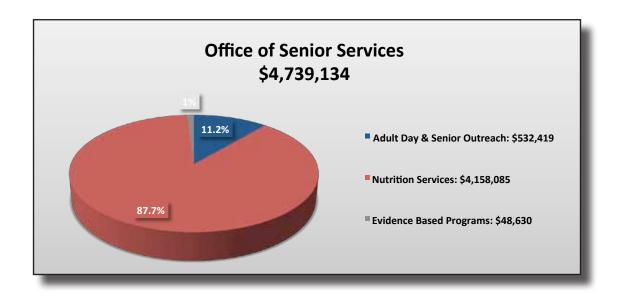


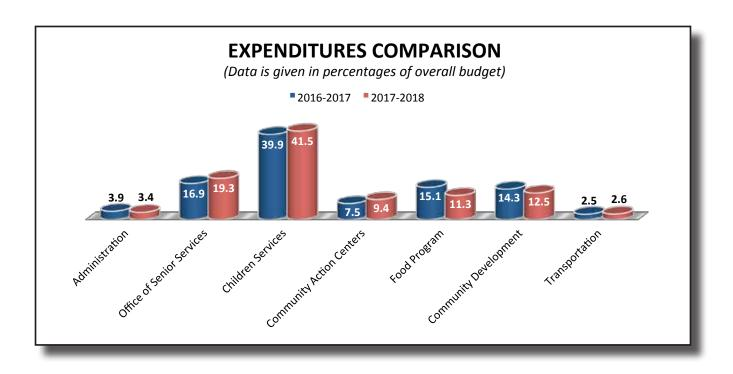














In December, Macomb Community Action recognized customers, volunteers, employees and community advocates for their unique contributions toward the empowerment, care and service of Macomb County residents during the 2018 Annual Meeting.

The Annual Meeting is a luncheon and awards reception attended by the Macomb Community Action Advisory Board, elected officials, County leaders, and community partners. At the event, all awardees are honored with their respective awards.

Each honoree has demonstrated the core values and mission of our agency; "Persistent Action to Diminish Poverty and Promote Independence".

MARY GEORGE AWARD

The Mary George Award was founded in 2015 and is presented to an individual for their outstanding commitment and service to the agency and community.

James Lauridsen



EMPOWERMENT AWARD

The Empowerment Award is given to an individual for their personal growth that serves as an inspiration to others.

Gary Maconochie





COMMUNITY ACTION AWARD

The Community Action Award is given to an employee who has gone above and beyond the scope of their duties or has made a significant impact on a Macomb Community Action customer.

Chari Presley



CREATING COMMUNITY AWARD

The Creating Community Award is given to an organization for their outstanding community collaboration and partnership with Macomb Community Action.

Melissa Henderson Close to Home Child Care Center



THE PASTOR JOHN L. MACK AWARD

The Pastor John L. Mack Award is given to an individual who has been a "Beacon of Light" in the community. This individual exemplifies community leadership and continues to create and connect Macomb Community Action with the population we serve.

Charles J. Barone, II M.D., F.A.A.P.



The Annual Meeting Reception

























"Persistent Action to Diminish Poverty and Promote Independence"

CONNECT WITH US!



@MacombCommunityAction



@_MCAction

Macomb Community Action 21885 Dunham Road Suite 10 Clinton Township, MI 48036

(586) 469-6999

mca.macombgov.org